

TOWN OF ISLIP



Angie M. Carpenter, Supervisor

TOWN BOARD

Steven J. Flotteron • Trish Bergin Weichbrodt John C. Cochrane, Jr. • Anthony S. Senft, Jr.

Olga H. Murray, Town Clerk • Alexis Weik, Receiver of Taxes

2016 Budget

1.	Message from Islip Town Supervisor Angie M. CarpenterPage 1
2.	Overview of the Town of Islip Page 7
3.	Executive Budget Summary
4.	Fund Budgets
	General Fund
	Highway Fund
	Refuse Fund
	Part Town Fund
5.	Major Department Summaries Page 57
6.	Debt Information Page 119
7.	2016 Operating Budget Page 123

OFFICE of the SUPERVISOR



BUDGET MESSAGE

Message from Islip Town Supervisor Angie M. Carpenter



September 22, 2015

Dear Islip Town Taxpayers:

As Islip Town Supervisor, my top priority is to hold the line on taxes, and deliver a fiscally conservative, efficient and transparent budget to the taxpayers of our town. Going forward, we will continue to implement strong fiscal initiatives for the Town, including strict policies for overtime and hiring.

When I was appointed Islip Town Supervisor six months ago, one of the first initiatives I set out to accomplish was to ensure Islip residents easy access to important information pertaining to how their tax dollars are spent, and what the Town of Islip is doing to manage revenue and expenses in the most efficient way possible. I have met with the Town Board as well as all the Commissioners and department heads and shared my personal commitment to responsible government and transparency. The following report is the result of this shared commitment and hard work by all the members of the team in Islip Town Hall. I am pleased to share this budget report for 2016 which not only provides numbers, but for the first time in many years, also outlines the very important details and explanations of the town's operations to help you understand where your tax dollars are going. This report highlights departmental achievements and goals that have been implemented in recent months or are being planned for the upcoming year. In addition, it provides information about some very important projects underway, that I am pleased to report are currently nearing completion.

The Town of Islip's Capital Budget enables the town to plan, budget and finance capital projects and acquisitions separate from its annual operating budget. The Capital Budget helps town officials carry out much needed

repairs to town infrastructure such as roads, buildings, parks and marinas. The passing of the Capital Budget is what enabled Islip's Department of Public Works (DPW) to carry out and complete much of the necessary road paving and repairs that followed this past winter's historic, record-breaking accumulations of snow and ice. This year, nearly \$7 million is being invested in our infrastructure, with funding authorized for the necessary paving of town roads. Additional funding was allocated for repairs to our parks, golf courses and marinas as well as attending to many other infrastructure needs throughout the town. In addition, DPW was able to repair over 130,000 potholes. Another positive addition to DPW and the streets of our town, is Islip's graffiti truck which was recently put back into service. Residents are once again able to report graffiti to the town and have it cleaned up by calling Islip's Graffiti Hotline at (631) 224-2772.

Protecting the safety of our residents remains a top priority, and Islip's Public Safety and Code Enforcement continues to work to ensure the safety and well-being of all residents and local businesses. Certainly, the costs associated with keeping our town, and the people in it safe, is money well spent.

Since I took office, we have activated the Vacant Building Registry, passed by the Town Board last year, so that owners/banks can register information on vacant houses and buildings, including the responsible party for maintaining the property. This is a good first step in addressing the issue of zombie properties.

I am pleased to report that shortly after my swearing in, I signed an Intermunicipal Agreement with the Town of Brookhaven, whereby the Town of Islip entered into a shared services agreement with Brookhaven enabling Islip Town to dispose of 60,000 tons of ash, street sweepings, crushed glass and construction and demolition debris from the town's Resource Recovery Center in Ronkonkoma to the Yaphank Landfill. This proactive initiative addresses the Town of Islip's inevitable need to find a new place for the safe and responsible disposal of debris when Islip's Blydenburgh Landfill closes. The Yaphank Landfill has a greater capacity to accept and dispose of debris through the duration of the contract. This pact begins the process for a

seamless transition following the imminent closure of the Blydenburgh Landfill.

When I took office, I made a promise to residents that we would handle the cleanup of Roberto Clemente Park as expeditiously and efficiently as possible, and I am pleased to report the progress to date has been on schedule and under budget. The long awaited cleanup of Roberto Clemente Park began on June 1, and has been completed in accordance with the initial recommendation of the Health Department's report. The next phase of the project will be the restoration stage. The remaining two recommendations concern continued testing and monitoring to discover the source of offsite contaminants. We are particularly pleased that the Suffolk County Health Department's test results found that the drinking water supplied to the residents has not been impacted by contamination. I would like to emphasize the fact that a strong commitment to the environment has been a cornerstone of this administration, and we in the town take that commitment very seriously. The residents of the Town of Islip deserve no less.

This has clearly been a team effort with the Town of Islip, Suffolk County and New York State. Mobilization of equipment, setup of environmental protection measures, and communication to our residents, and the neighborhood is ongoing. Informational letters, in both English and Spanish, were mailed to neighborhood residents about the project and the many ways they can access updated information. These sources of information include the town website, eAlert, social media and the Brentwood Library website. In addition, bilingual outreach representatives from the Town of Islip's Office of Constituent Services were available during the cleanup at the Caesar Trunzo Senior Center in Brentwood on Tuesdays and Thursdays to address concerns and answer questions. The cleanup project, regulated by appropriate agencies such as the NYS Department of Labor and NYS Department of Environmental Conservation, were on site throughout the cleanup process to ensure that strict adherence to controls were followed.

In July, Islip's first municipal, compressed natural gas (CNG) fueling facility was opened at the Islip Resource Recovery Facility in Ronkonkoma. The \$2 million facility, whose cost was borne solely by the operator, Clean Energy, will reduce the amount of greenhouse gases that refuse collection

trucks in the Town of Islip produce, while providing the town with a new source of revenue.

The Town's finances are always a primary concern. Our bond ratings are good and presently rated AA+. I look forward to ongoing discussions with the bond rating agencies and the Town of Islip's bond counsel and financial advisors. We have already begun to identify strategies to stabilize, and hopefully increase, our bond ratings now, and into the future, while reducing our debt and enhancing our procurement policies. This will have a long term, positive effect on our rates for borrowing. We will also be updating the energy audits that were done over the past years. We will be reviewing and updating those findings, so that we can implement those energy-saving strategies that will ultimately reduce our energy costs and protect our environment.

We, the members of the Islip Town Board, along with all the Islip Town Commissioners and department heads, remain committed to maintaining and improving the quality of life for all the residents of our town. Concurrent with this is our goal to improve the economic outlook for Islip and support new growth and the development of new commerce and industry in the town.

In April 2014, the Islip Town Board revived the \$4 billion Heartland Town Square project, by accepting an environmental impact study on the development. This move helped to open up discussions once again about how the Heartland plan, which had been languishing for many years since it was first proposed in 2002, might finally proceed to benefit the Town of Islip and the rest of Long Island. We have heard testimony on how the development of Heartland Town Square could potentially bring 20,000 jobs to the area as the 451 acres of the former Pilgrim State Psychiatric Hospital are developed offering housing opportunities for younger generations and empty nesters, office buildings, stores, restaurants, and landscaped walkways, and many other exciting offerings.

I look forward to working with our Town Board Members, along with the Commissioner of Economic Development, and the Islip Industrial Development Agency to carry out our commitment of bringing new businesses to our area while supporting existing businesses looking to expand. In 2014 alone, the IDA induced a record of 27 new projects,

representing a total capital investment of more than \$145 million, retaining 1,675 jobs and creating 666 new jobs. As of the close of the third quarter of 2015, the IDA induced 11 new projects, representing a capital investment of \$64 million, retaining 742 jobs and creating 148 new jobs.

Another goal since taking office has been to improve the permit process and help individuals and new businesses cut through the red tape and long delays in buying or renovating homes or opening new businesses in the town. I am pleased to report that in recent months, we have filled 15 previously vacant positions in the Planning and Building Departments that have helped expedite procedures and the permitting process for homeowners and businesses alike. Just after Labor Day, the Permit Office began to open Wednesday evenings to accommodate our residents' needs, and at the same time, have made parking more convenient.

I have recently developed several new initiatives for the town, and am pleased to have the support and participation of many business and community leaders who are eager to volunteer and share their time and expertise as members of the Long Island MacArthur Airport Task Force, Supervisor's Council of Business Advisors, and our Budget & Operational Task Force. Together they bring a wealth of knowledge of both private sector and governmental experience to our town.

I am pleased to report that I have been working along with members of the newly established Long Island MacArthur Airport Task Force and United States Senator Chuck Schumer, to return MacArthur Airport to its previous level of use. In doing so, we hope to attract more businesses to Suffolk, promote travel and tourism to Islip and the rest of Long Island, and give travelers relief from the nightmare traffic and congestion at New York's LaGuardia and Kennedy Airports. Senator Schumer has expressed his public support of extending one of the runways at the airport and has pledged his efforts to secure the funding for that runway extension. This project will not only enhance safety at Long Island MacArthur Airport, but encourage other airlines to hopefully begin service at the airport. Future development of the Ronkonkoma Hub will facilitate easy access between Long Island MacArthur Airport and Penn Station.

I look forward to continuing this work in partnership with my colleagues on the Islip Town Board, commissioners, department heads, other elected officials, residents, businesses, community and civic leaders as we share our vision for the future of the Town of Islip. I invite all in the Islip community to become active participants in planning and shaping the future of our town, as we work together to build a better, more efficient and effective government for the people living and working in the Town of Islip.

I would like to thank all the members of the Islip Town Board, commissioners, deputies and staff for their support and efforts to deliver this comprehensive 2016 Budget Report to the residents and taxpayers of the Town of Islip, and thank them for their untiring efforts to provide the level of quality services and support Islip taxpayers have come to expect while living and working in this great town.

Warmest Regards,

Angie M. Carpenter
Angie M. Carpenter

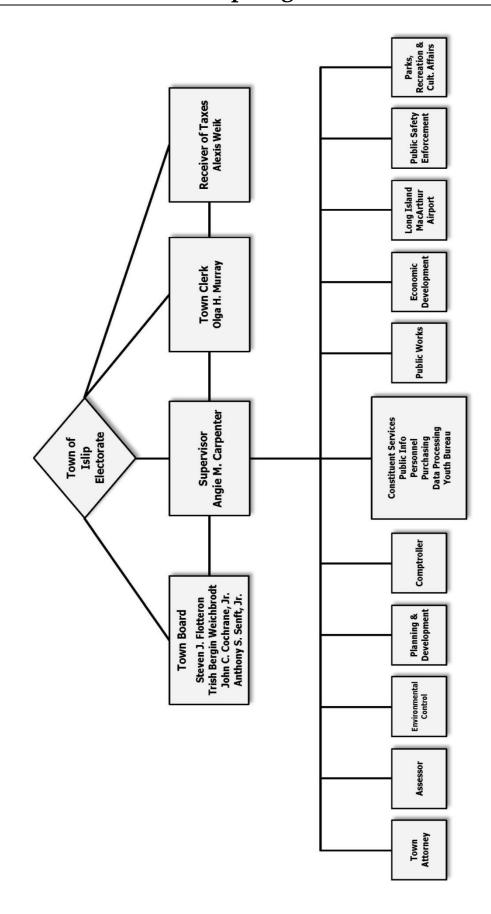
Islip Town Supervisor

OFFICE of the SUPERVISOR



OVERVIEW OF THE TOWN OF ISLIP

The Town of Islip Organizational Chart



The Town of Islip Elected Officials



Angie M. Carpenter Supervisor



Steven J. Flotteron Councilman



Trish Bergin Weichbrodt Councilwoman



John C. Cochrane, Jr. Councilman



Anthony S.
Senft, Jr.
Councilman




Olga H. Murray Town Clerk



Alexis Weik Receiver of Taxes

Town of Islip Overview



This document explains how Islip Town government achieves its goals and objectives, and meets the needs and expectations of the taxpayers. This is a comprehensive overview of the Town of Islip 2016 Budget, as well as an explanation of revenue and expenses.

The Town of Islip has a long, rich history as the place to be on Long Island. Throughout all its four incorporated villages and 24 hamlets, the Town of Islip truly has it all. In addition to having magnificent waterfronts, spectacular parks, three town golf courses, its own minor league baseball park...home of the Long Island Ducks, and Fire Island National Seashore, the Town of Islip has roughly 4,200 acres of land zoned for industrial uses. This acreage includes the 52-acre Foreign Trade Zone, a site exclusively for duty-free importing firms.

Islip has many historic landmarks to visit, thrilling sports, recreational and theatre facilities, top-rated colleges and universities, hospitals, nursing homes, health care and rehab facilities, assisted living facilities, over 75 houses of worship, and a wide array of shopping, restaurants, entertainment, vibrant downtowns and a growing hospitality industry. The Town of Islip even boasts its own airport providing transportation throughout the United States with connections to places all over the world.

Many projects have positively impacted the economy of Islip, in the form of direct and ancillary employment. For instance, the construction of a new \$90 million terminal building by Southwest Airlines has resulted in Long Island MacArthur Airport (LIMA) becoming one of the strongest regional airports in the country. In fact, the Federal Aviation Administration (FAA) recently officially designated LIMA as a New York airport. For decades, the airport had been listed in the FAA's quarterly directory of airport facilities as an airport serving Islip Town. The FAA's 2011 quarterly directory now puts LIMA in the same category with Kennedy and LaGuardia airports. With Southwest Airlines as its anchor, LIMA offers more than 20 flights per day to many destinations throughout the United States. Additionally, its central location has been cited as one of the leading reasons businesses choose to locate here. Furthermore, the Veterans Highway corridor has been recognized as such a fast-growing industrial area that many builders and developers are constructing office space on the corridor merely on speculation. With easy access to major roadways and the Long Island Railroad, LIMA offers the ultimate in service for business and leisure travel.

Islip Town is home to a significant number of thriving businesses which have started-up, expanded and grown to become important players in the market they serve. For example, Red Castle Bakeries, located in Bay Shore and founded in 1996 by Marco Minuto, manufactures a full line of frozen prebaked and baked Jamaican patties (beef and chicken). Marco was one the winners of Crain's New York Business Magazine's Entrepreneur of the Year Award which recognizes New York's top businesses. Also in Bay Shore, Summit Manufacturing has been a leader in merchandising solutions since 1977. Summit's workforce includes over 375 people and is ever increasing. Summit has well-known clients such as CVS, Revlon, Mars Snackfoods and L'Oreal to name a few. Also, SRI North America Corp. (SRI) is one of the newest businesses to call Islip home. A German-based company now located in Brentwood, SRI specializes in high quality electronics manufacturing as well as offers solutions to customers in telecommunications, energy and

environment, medicine, industry and transportation. SRI plans to hire at least 30 local employees during their inaugural year.

The Town of Islip is committed to bringing new businesses to our area and supporting existing businesses looking to expand.

In April 2014, the Islip Town Board revived the \$4 billion Heartland Town Square project, by accepting an environmental impact study on the development. This move helped to open up discussions once again about how the Heartland plan, which had been languishing for many years since it was first proposed in 2002, might finally proceed to benefit the Town of Islip and the rest of Long Island. The development of Heartland Town Square could potentially bring 20,000 jobs to the area as the 451 acres of the former Pilgrim State Psychiatric Hospital are developed offering housing opportunities for younger generations and empty nesters, office buildings, stores, restaurants, and landscaped walkways, and many other exciting offerings.

As a Town Board, we are not only committed to working together within our own town, but also in partnership with other neighboring towns, municipalities and other levels of government, to seek new and more cost-efficient ways of doing things that will help to improve the quality of life here in Islip and across Long Island.

An example of the Town of Islip's commitment to working in collaboration is the newly created Intermunicipal Agreement with Brookhaven, a shared services agreement that Brookhaven Town Supervisor Ed Romaine and Islip Town Supervisor Angie Carpenter both signed in March. This plan is an arrangement between both towns, whereby the Town of Islip will be able to dispose of 60,000 tons of ash, street sweepings, crushed glass and construction and demolition debris from the town's Resource Recovery Center in Ronkonkoma to the Yaphank Landfill in the Town of Brookhaven. This proactive initiative addresses the Town of Islip's inevitable need to find a new

place for the safe and responsible disposal of debris when Islip's Blydenburgh Landfill closes. The Yaphank Landfill has a greater capacity to accept and dispose of debris through the duration of the contract, at least until the end of 2019. This pact begins the process for a seamless transition following the imminent closure of the Blydenburgh Landfill.

We look forward to the review and acceptance of the Master Plan for all Islip Town Parks. The cleanup and recovery of Roberto Clemente Park in Brentwood is one of these very important projects. Thanks to Senator Tom Croci, who helped to secure a \$1 million grant from New York State, the Town of Islip was able to begin this major cleanup and recovery project in June of this year. Securing these additional funds as a separate line item in the New York State budget, helped to expedite this process and enable town officials to keep the project on schedule and under budget. The Town Board awarded the bid for this project to Gramercy Group. The Town of Islip worked with Gramercy Group to ensure that the Roberto Clemente Park restoration was handled expeditiously and safely, and that the refurbished park will be a safer and more beautiful place for all town residents to enjoy for many years to come. Clearly, Islip town taxpayers deserve no less.

The Town of Islip has continued to attract new businesses, while assisting our existing companies to grow and thrive. The Town Board continues to work together to develop ways to speed up the process through which we issue building permits and Certificates of Occupancy (CO) to town homeowners and businesses.

The Department of Public Works (DPW) cleared a total of roughly three feet of snow and ice from our roads this past winter, in addition to maintaining 58 town buildings and facilities, maintaining the town-owned sumps, and removing and maintaining trees located in the Town Right-of-Way. This division works tirelessly to maintain our roadways, keeping them safe for drivers and pedestrians. Islip's DPW team works non-stop clearing the roads

of snow and ice in the winter and repairing countless potholes, repaving, seal coating and sweeping throughout the rest of the year.

In addition, Islip's Department of Public Works has reintroduced the town's graffiti truck after some recent updates. Its highly efficient spray machine cleans up graffiti and restores the facades of buildings and fences throughout the town. Islip residents may contact the Graffiti Hot Line at (631) 224-2772 to report any graffiti in the town.

Our Town Clerk's Office handles the second largest Registrar's Office on Long Island. In order to accommodate the increased demand of residents wishing to be married at Town Hall, the Clerk's Office offers extended hours on Thursday evenings. The office continues to offer extended hours on Tuesdays, and also provides one-stop service for passports.

The Tax Receiver's Office is responsible for the collection of taxes from all taxpayers in the Town of Islip. In addition to offering the option of paying taxes online via e-check or credit card, the Tax Receiver's Office has extended hours during the tax season from 8:30 am- 7:00 pm.

Each year, the Town of Islip's Office of Emergency Management in partnership with other local, state and federal agencies including PSEG, National Grid, the American Red Cross, Suffolk County Fire Rescue and Emergency Services and the Town of Islip Planning Department hosts a Hurricane Preparedness Conference to help residents and businesses prepare for future hurricanes and significant storms. We certainly learned a great deal from our experiences with Super Storm Sandy and found out just how necessary, important, and productive it is to work together to get things done. In light of all we have learned from the past, we will continue to emphasize and endeavor to identify other collaborative opportunities for the future.

The Town of Islip Bond Rating is most important as the town moves forward with exciting development projects...and there are many. The Town's finances are always a primary concern. Our bond ratings are good and presently rated AA+. We look forward to ongoing discussions with the bond rating agencies and the Town of Islip's bond counsel and financial advisors. We have already begun to identify strategies to stabilize, and hopefully increase, our bond ratings now, and into the future. This will have a long term, positive effect on our rates for borrowing. Additionally, we will continue to implement concrete financial policies to help achieve this goal, to reduce our debt, and enhance our procurement policies. We will also be updating the energy audits that were done over the past years. We will be reviewing and updating those findings, so that we can implement energy-saving strategies that will ultimately reduce our energy costs and protect our environment.

The Town of Islip's Office of Parks & Recreation offers residents a wide array of interesting and enriching activities for residents of all ages to enjoy. Our Senior Centers are always busy and provide many opportunities for seniors to mix and mingle while also participating in any of one of the many fitness, walking or dancing classes, bowling, music, singing or sight-seeing. Our Senior Centers offer something of interest for everyone. In addition, each year, our Cultural Affairs Office plans exciting day trips and opportunities to see Broadway shows.

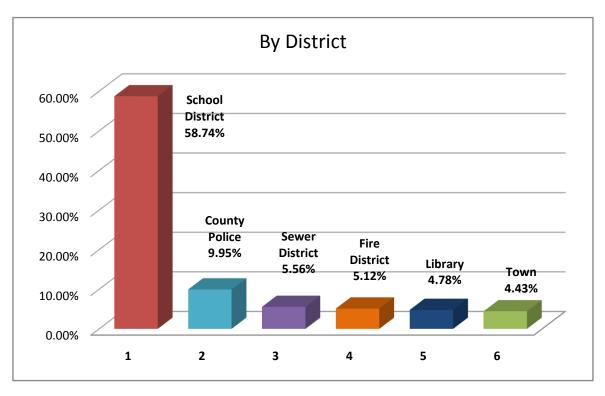
We continue to support the efforts of the Islip Arts Council located in East Islip's historic Brookwood Hall. This past spring, over 300 volunteers engaged in a successful cleanup of this historic treasure. The Islip Arts Council offers wonderful concerts in the parks for all to enjoy, as well as exciting, educational and enrichment programs for all our residents including youth, seniors and veterans.

The town endeavors to play a very active role in serving our veterans returning from military service and has established a place within Islip Town

Hall where veterans may sit down and use computers for the purpose of seeking employment. In addition to continuing to provide our veterans a supportive environment in which they may feel comfortable conducting their job searches, the Town of Islip will continue to offer many other services for veterans and others seeking employment through job fairs, such as those held during the spring at Long Island MacArthur Airport, and Islip IDA's Job Search Boot Camp held at Town Hall from September through November.

The following pages of charts are provided as a resource and overview of the Town of Islip.

Where Your Taxes Go

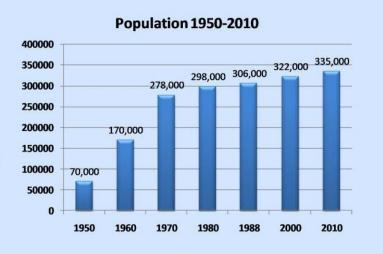


Islip Town Assessor's Office

Population:

Population—2000-2010 Changes:

After gaining approximately 208,000 people between 1950 and 1970, the Town has reached a plateau, only gaining 57,000 since 1970. Since then, the Town's population has seen consistently slow growth with an average of about 14,000 per decade. The more relevant topic is not the amount of growth, but the changing population. The Town's population is aging. Also, certain areas of the Town are becoming more ethnically diverse.



2010 US Census Bureau

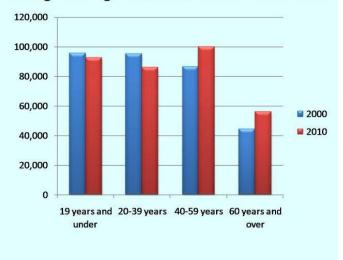
An aging population:

In the ten years between the year 2000 and 2010, the Town's population of people under the age of 40 has decreased by 12,330 and increased by 25,261 people over the age of 40. This represents a 6% shift in population distribution.

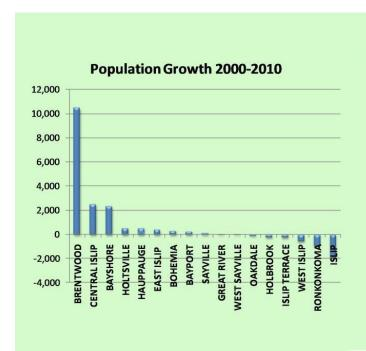
Overall, both Suffolk County and New York State have seen similar aging trends in the last ten years. Suffolk County has seen a 5% growth in those over 40 while New York State has seen a 4% growth in this age group.

Age:

Changes in Age Distribution from 2000-2010:



2010 US Census Bureau



How are the individual Hamlets changing?

Overall, the Town has grown by 13,134 people since the year 2000. Of this recent growth, the hamlet of Brentwood alone increased by over 10,000 people. Additionally, the Hispanic population in Brentwood has risen by 31%.

Not all areas of the Town grew. Of those hamlets that lost population since 2000, Islip has seen the biggest loss with a decrease of 1,886 people.

2010 US Census Bureau

Population Density: Varying Density: 6000 Population density varies sig-5000 nificantly between various hamlets in the Town of Islip. 4000 Great River has the fewest people per square mile at 795 while 3000 Brentwood has the highest density at over 5600 people per 2000 square mile. Additionally, Great River accounts for 7% of land 1000 area within the Town while Brentwood accounts for 15.5%. WEST SAYVILLE ISLIP CENTRAL ISLIP BRENTWOOD GREAT RIVER HAUPPAUGE HOLTSVILLE RONKONKOMA OAKDALE SAYVILLE HOLBROOK SLIP TERRACE BAYSHORE **WEST ISLIP** ISLIP TOWN **EAST ISLIP** BOHEMIA BAYPORT Overall, the Town of Islip has an average population density of about 3400 people per square mile.

2010 US Census Bureau

Housing:

How diverse is our housing?

The single family home continues to be the predominant housing option in the Town of Islip, comprising over 76% of the total housing stock. When compared to the County and State, Islip has a relatively diverse mix of housing options. But, when compared to other municipalities in the east, we are far less diversified.



2010 US Census Bureau



ABOUT THE TOWN OF ISLIP

General Information:

Area:

Total Area: 106 square miles

Population:

334,354 – (2005 estimate, LI Regional Planning Board)

Climate:

52° - Annual Average

Temperature: 31° - January Average

73° - July Average

Rainfall: 43"

Snowfall: 34"

Prevailing Winds: Southwesterly - Summer

Northwesterly - Winter

Educational Institutions: Private / Parochial Schools: 19

Elementary Schools: 58 Vocational: 5

Junior High Schools: 18 Colleges: 6

Senior High Schools: 12 Public Libraries: 10 (over 1.5 million volumes)

Recreation: Beaches: 11

Bowling centers: 3 Tennis Courts: 45

Movie Theaters: 4 Boat Berths: 1,500

YMCA: 1 Playgrounds: 86

Golf Courses 5 public 4 private Rifle Range: 1

Parks (over 11,700 acres) 106 Ice Rink: 1

Ball Fields: 56

Other recreational facilities include historic sites, museums, lakes, rivers, and Fire Island National Seashore.

Community Facilities:

<u>Houses of Worship:</u> The Town of Islip has over 75 houses of worship within its borders serving the needs of various faiths.

Hospitals: 2, Southside Hospital and Good Samaritan Hospital Medical Center.

<u>Shopping areas:</u> Regional malls, major department stores, downtown shopping districts and shopping centers.

Government:

Type of Government: Town (First Class) & Suburban Town

Police Department: Suffolk County

Suffolk County Fire Department: 19

Community Volunteer Ambulance: 5 Community Volunteer

Utilities and Services:

Electricity: Public Service Enterprise Group (PSEG)

Natural Gas: National Grid

Water: Suffolk County Water Authority (SCWA), Brentwood Water District, Source:

Ground Water

Sewers: Storm sewer Sanitary Sewer - available in many areas

Solid Waste Disposal: Waste-to-energy Recycling center Construction and demolition debris facility

Transportation:

HIGHWAYS:

Approximately 1,300 miles of local roads

Serving Area: Nearest Interstate interchange to city limits: through northern portion of Town (I-495 Long Island Expressway)

RAILROAD SERVICE:

Two main lines of Long Island Rail Road run in east-west direction through Town. Electrified service from Ronkonkoma.

FREIGHT CARRIER:

Several dozen carriers serving Long Island - New York Metropolitan Area.

AIR SERVICE:

Southwest Airlines:

Destinations; daily, direct flights to Baltimore-Washington International (BWI), Fort Lauderdale (FLL), Orlando (MCO), Tampa (TPA) and West Palm Beach (PBI) with connecting service to more than 40 destinations covering the continental United States, the Caribbean and Mexico. Connections to; Birmingham, Chicago, Denver, Louisville, New Orleans, St. Louis, Seattle, Aruba, Netherlands Antilles; Cancun, Mexico; Nassau, Bahamas; Punta Cana, Dominican Republic; San Juan, Puerto Rico

USAirways Express:

Destinations; Philadelphia. Connections to; worldwide

WATERWAYS:

Nearest navigable waterway: Great South Bay along southern coast of Town. Commercial utilization primarily by clamming and oyster industry. Excellent recreational

opportunities. Port facility: Port Jefferson on north shore of Suffolk County (incl. 23' channel depth. Ferry service: Bay Shore and Sayville to various points of Fire Island.

ECONOMY

While the Town is primarily residential, more than 5,600 acres of the Town are zoned for industrial use. The Town has more than 3,400 listed businesses and more than 89,000 occupied dwelling units. Some of the major employers in the Town and the approximate number of persons employed by each include the following:

		Approx. Number
<u>Name</u>	Primary Business Activity	of Employees
Good Samaritan Hospital	Hospital	3,500
NBTY	Vitamins, Minerals & Nutrients	2,500
Southside Hospital	Hospital	2,500
Computer Associates International	Software	2,450
Broadridge Financial Services	Payroll/Data Services	1,700
Positive Promotions	Manufacturer of Promotional Products	600
Creative Bath	Manufacturer of Bathroom Accessories	550
Wenner Bread Products	Food products	550
Dayton T. Brown, Inc.	Test Lab & Metal Products	500
Data Device	Electronic Components	500
Invagen Pharmaceuticals	Manufacturer of Generic Pharmaceuticals	460
J. Kings Food Services	Food Product Distributor	350
Allstate	Regional Headquarters	360
David Peyser Sportswear	Manufacturer/Distributor Sportswear	350
Blackman Plumbing Supplies	Distributor	340
Norris Food Services	Manufacturer of Prepared Foods	320
Verizon	Communications/Call Center	300
G.E. Aviation	Electronic Test-Equipment & Aircraft System	s 250
CMB Wireless	Remanufacturer of Cell Phones	250
Sysco	Food Product Distributor	250

Source: Town of Islip Economic Development Division

The growth of economic development in the town is largely the result of expansion of planned industrial parks and an aggressive marketing campaign undertaken by town government. There are 30 such industrial parks located within the town, encompassing over 2,100 acres with 30,000,000 square feet of building space completed.

Redevelopment of the former Central Islip State Psychiatric hospital grounds has been a major boost to the Town's economy. A 96-acre Tech Park is almost completely developed for manufacturing and high technology. Creative Bath, Inc. manufactures bathroom accessories and occupies 300,000 square feet of manufacturing space in Tech Park. JMR


Graphics, a silk-screening and design company, operates from a 12,000 square foot facility. Cintas, the largest uniform manufacturing company in the United States, opened a 55,000 square foot service and manufacturing facility in 1997. In the first quarter of 2012, InvaGen Pharmaceuticals purchased the 248,000 square foot former Creative Ware building for use as a manufacturing and research and development site for generic pharmaceuticals. InvaGen has invested upwards of \$37 million in real estate and equipment at the Central Islip facility and has completed a 30,000 square foot addition. In the first quarter of 2015, InvaGen purchased 18 acres of town owned property for the expansion of their manufacturing operations. They are in the pre-permitting stage for the construction of a total of 340,000 square feet of space for both a bottling plant and a manufacturing facility. Also, in the first quarter of 2012, CVD Equipment purchased the former Jasco building for use as their corporate headquarters and manufacturing facility. CVD is a high tech manufacturer of products for the global semi-conductor, solar, nano and advanced electronics industry. Both Invagen and CVD opened their refurbished facilities in the first quarter of 2013. Adjacent to Tech Park, the redevelopment of the College Woods site has been completed and currently has 450 affordable housing units, which is the largest such program by any town. New units of affordable Park Row townhouses planned adjacent to the campus of New York Institute of Technology have been completed. The \$128 million Suffolk County Courthouse has been completed. A \$195 million Federal Courthouse next to the County complex opened in the Fall of 2000. A \$20 million Minor League Ballpark was completed in 2000, immediately adjacent to the County Courthouse. It opened for the Spring 2000 baseball season. Also, in Central Islip, a new 310,000 square foot retail center (The Central Islip Town Center) opened in July 2006.

Industry:

The Town of Islip currently has roughly 4,200 acres of land zoned for industrial uses. This acreage includes the 52-acre Foreign Trade Zone, a site exclusively for duty free importing firms. Below are some of the major industrial parks located in the Town of Islip:

- 1. Church Avenue, 5 acres
- 2. Fifth Avenue Industrial Park, 10 acres
- 3. Airport Business Center, 14 acres
- 4. Central Avenue, 15 acres
- 5. Cardinal Industrial Park, 19 acres
- 6. MacArthur Industrial Complex, 19 acres
- 7. Central Islip Industrial Park, 20 acres
- 8. Lakeland Industrial Park, 22 acres
- 9. Brentwood Industrial Park, 22 acres
- 10. DaVinci Drive, 22 acres
- 11. Ocean Avenue and Veterans Highway, 24 acres
- 12. Expressway Drive South, 25 acres
- 13. Speedway Industrial Park, 25 acres
- 14. Furrows Industrial Center, 26 acres
- 15. Drexel Drive Industrial Park, 28 acres
- 16. Acres Aero Teach Park, 29 acres
- 17. Parr Islandia Park, 32 acres
- 18. Airport Industrial Plaza II, 38 acres
- 19. Parkland Commercial Industrial Park, 40 acres
- 20. Sherwood Corporate Park, 50 acres
- 21. Islip Foreign Trade Zone, 52 acres
- 22. Motor Parkway, 60 acres
- 23. Gateway Industrial Park, 60 acres
- 24. MacArthur Center, 90 acres
- 25. Tech Park (Empire Zone), 100 acres
- 26. Serota Corporate Park, 124 acres
- 27. Industrial Air Park, 128 acres
- 28. Racanelli Industrial Park, 140 acres
- 29. Equi-Park Industrial Mall, 143 acres
- 30. Airport Industrial Plaza, 200 acres
- 31. Heartland, 380 acres

OFFICE of the SUPERVISOR



EXECUTIVE BUDGET SUMMARY



TOWN OF ISLIP EXECUTIVE BUDGET SUMMARY

The challenge in developing the Town's 2016 Operating budget was to maintain services at a time when revenues are stagnant and fixed costs like pension payments and health insurance benefits are increasing. The Town's economic health depends in part on municipal government providing services that create an environment that attracts and keeps businesses prospering and residents who want to continue to make Islip their home. A summary of the Town's combined budget by fund is outlined on the following pages.

Budget Highlights

The 2016 Budget was prepared on the modified accrual basis of accounting which is consistent with the Town's financial statements. The 2016 Operating Budget is Tax Cap compliant. This cap limits the increase of the total tax levy to the lesser of 2% or the rate of inflation. For 2016, that rate was .76%. It is with this as the backdrop that the Operating Budget was prepared. Due to the Tax Cap, many difficult decisions have to be made by the Town as to what new initiatives it can undertake while always trying to maintain existing service levels.

One of the new initiatives that has begun in 2015 was the creation of the Lexington Village Sewer District. This District will be constructing a new sewage treatment plant (STP) to benefit the residents of Lexington Village, a condominium complex located in Brentwood. This STP will address and rectify a significant health issue for those residents.

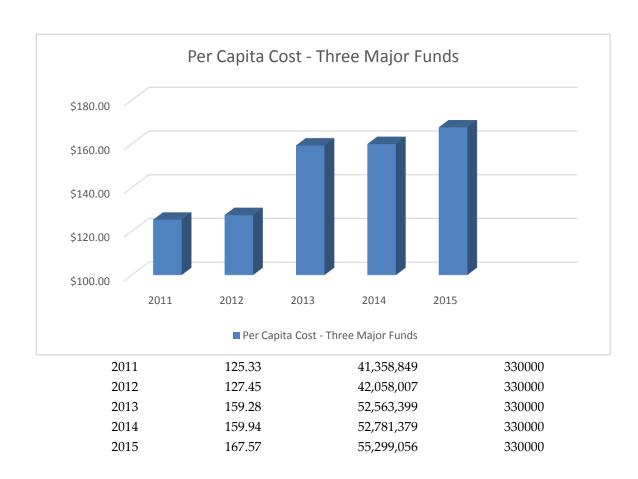
Also expected to have an impact on the operations of 2016 will be the proposed Heartland Project as well as the Islip Pines project. As a result of these projects, the Town is expecting to begin receiving applications for Building and Planning permits in 2016. As these projects begin to roll forward, the staffing levels in the Planning and Building departments will also need to increase to handle the increase in applications and inspections.

Staffing Levels

Staffing and its growth or contraction represents the single biggest influence on municipal budgets. Salaries and the related fringe benefits account for more than 55% of major fund expenditures. Reducing staffing levels is one of the surest ways to achieve significant cost savings. However, reducing staffing levels also brings with it the potential of a reduction of services, thus creating a balancing act that the Town must manage.

The following graph shows the historical trend of full time employees.





	2015	2016		
	Budget	Budget	\$ Change	% Change
<u>REVENUES</u>				
General Fund	\$83,014,718	\$80,697,957	\$(2,316,761)	-2.79%
Part Town Fund	11,967,750	17,025,153	5,057,403	42.26%
Self Insured General				
Liability Fund	2,674,487	2,687,792	13,305	.50%
Self Insured Workers				
Comp Fund	3,996,061	3,778,195	(217,866)	-5.45%
Mac Arthur Airport	15,109,315	15,088,927	(20,388)	13%
Highway Fund	25,072,637	27,856,720	2,784,083	11.10%
Seaview/Ocean Bay				
Joint Garbage District	137,241	137,241	-0-	0.00%
Bay Shore – Brightwater				
Ambulance	1,120,424	1,261,925	141,501	12.63%
Brentwood Ambulance	1,983,546	2,085,412	101,866	5.14%
Central Islip – Hauppauge				
Ambulance	1,250,188	1,254,248	4,060	.32%
Exchange Ambulance of				
the Islips	1,114,817	1,146,439	31,622	2.84%
Sayville Ambulance	2,333,096	2,292,131	(40,965)	-1.76%
Bay Shore Fire Protection	1,395,485	1,431,531	36,046	2.58%
Fire Island Fire Protection	125,300	132,700	7,400	5.91%
Seaview Fire Protection	272,310	286,037	13,727	5.04%
Atlantique Fire Protection	71,090	74,724	3,634	5.11%
Street Lighting	3,697,469	3,356,997	(340,472)	-9.21%
Oconee Street Lighting	15,531	12,582	(2,949)	-18.99%
Dock District	10,270	10,142	(128)	-1.25%
Medical District	30,662	30,522	(140)	46%
Kismet Street Improvement	176,100	167,005	(9,095)	-5.16%
Bay Towne – Drainage	10,159	10,150	(9)	09%
Cornelius Estate Erosion Control	30,855	20,280	(10,575)	-34.27%
Lonelyville Erosion Control	33,192	10,000	(23,192)	-69.87%
Fair Harbor Erosion Control	30,950	30,600	(350)	-1.13%
Business Improvement District	108,212	110,685	2,473	2.29%
Atlantique Erosion Control	24,025	21,248	(2,777)	-11.56%
Dunewood Erosion Control	95,700	46,775	(48,925)	-51.12%
Seaview Erosion Control	197,000	85,900	(111,100)	-56.40%
Kismet Erosion Control	35,750	35,500	(250)	70%
Robins Rest/Oceanview Beach				
Erosion Control	25,000	25,000	-0-	0.00%
Lifeguard District	640,740	634,129	(6,611)	-1.03%

Solid Waste	41,816,709	41,389,838	(426,871)	-1.02%
Lexington Village Sewer District	-0-	257,000	257,000	100.00%
Townwide Water	1,411,856	1,403,851	(8,005)	57%
Brentwood Water	2,259,455	2,357,997	98,542	4.36%
Fair Harbor Water	354,969	414,811	59,842	16.86%
Ronkonkoma Water	6,114	6,115	1	.02%
Pond Road Water	9,952	9,910	(42)	42%
North Bay Shore Water	30,286	30,046	(240)	79%
Water Supply District	140,649	134,955	(5,694)	4.05%
Total Revenues	<u>\$202,830,070</u>	\$207,849,170	<u>\$5,019,100</u>	2.47%
<u>EXPENSES</u>				
General Fund	\$91,052,683	\$91,197,957	\$145,274	.16%
Part Town Fund	15,484,280	17,050,153	1,565,873	10.11%
Self Insured General	, ,	, ,	, ,	
Liability Fund	2,674,487	2,737,792	63,305	2.37%
Self Insured Workers	, ,	, ,	,	
Comp Fund	4,296,061	3,928,195	(367,866)	-8.56%
Mac Arthur Airport	15,109,315	15,148,927	39,612	.26%
Highway Fund	27,848,387	28,206,720	358,333	1.29%
Seaview/Ocean Bay				
Joint Garbage District	139,741	139,551	(190)	14%
Bay Shore – Brightwater			, ,	
Ambulance	1,270,424	1,361,925	91,501	7.20%
Brentwood Ambulance	2,043,546	2,115,412	71,866	3.52%
Central Islip – Hauppauge				
Ambulance	1,275,188	1,275,577	389	.03%
Exchange Ambulance of				
the Islips	1,134,817	1,166,439	31,622	2.79%
Sayville Ambulance	2,358,096	2,292,131	(65,965)	-2.80%
Bay Shore Fire Protection	1,425,485	1,456,531	31,046	2.18%
Fire Island Fire Protection	152,627	160,027	7,400	4.85%
Seaview Fire Protection	283,137	296,864	13,727	4.85%
Atlantique Fire Protection	74,963	78,597	3,634	4.85%
Street Lighting	3,872,469	3,756,997	(115,472)	-2.98%
Oconee Street Lighting	16,031	13,082	(2,949)	-18.40%
Dock District	13,707	13,579	(128)	93%
Medical District	47,915	51,613	3,698	7.72%
Kismet Street Improvement	215,617	211,522	(4,095)	-1.90%
Bay Towne – Drainage	11,151	11,142	(9)	08%
Cornelius Estate Erosion Control	55,518	38,185	(17,333)	-31.22%

Lonelyville Erosion Control	34,062	10,000	(24,062)	-70.64%
Fair Harbor Erosion Control	56,950	130,600	73,650	129.32%
Business Improvement District	108,212	110,685	2,473	2.29%
Atlantique Erosion Control	54,821	52,044	(2,777)	-5.07%
Dunewood Erosion Control	95,700	46,775	(48,925)	-51.12%
Seaview Erosion Control	197,000	95,900	(101,100)	-51.32%
Kismet Erosion Control	63,968	82,187	18,219	28.48%
Robins Rest/Oceanview Beach				
Erosion Control	25,000	25,000	-0-	0.00%
Lifeguard District	665,740	659,129	(6,611)	99%
Solid Waste	41,816,709	42,039,838	223,129	.53%
Lexington Village Sewer	-0-	257,000	257,000	100%
Townwide Water	1,486,856	1,483,851	(3,005)	20%
Brentwood Water	2,470,375	2,771,917	301,542	12.21%
Fair Harbor Water	384,969	424,811	39,842	10.35%
Ronkonkoma Water	7,114	7,115	1	.01%
Pond Road Water	14,952	14,910	(42)	28%
North Bay Shore Water	35,286	35,046	(240)	68%
Water Supply District	160,649	<u> 159,955</u>	(694)	43%
Total Expenditures	\$218,534,008	<u>\$221,115,681</u>	\$2,581,673	<u>1.18%</u>

Fund Summaries

General Fund

The General Fund is made up of services that are provided to all Town residents. They include: Administrative, Assessment, Building and Grounds Maintenance, Vehicle Maintenance, Traffic Safety, Tax Collection, Town Clerk, Public Safety, Parks and Recreation, Water Management and Youth Services.

The 2016 General Fund Budget is approximately \$91.2 million. This reflects a very modest increase of .16% over the 2015 budget.

The General Fund has a few recurring sources of revenue, included the Property Tax, various Fees for services, the Town's share of Mortgage Tax proceeds and Interest earned on the Town's deposits. Since the economic recession, the Mortgage Tax proceeds and Interest have decreased drastically putting an added burden on the Town. Fees are reviewed annually based on the cost of delivery and comparison with fees charged by neighboring Towns.

Part Town

The part Town Fund is made up of services that are provided to Town residents who reside outside of the Town's four incorporated villages, including Engineering, Registrar, Building and Planning.

The 2016 Part Town Budget is approximately \$17 million. This reflects an increase of approximately 10%. Most of this increase is attributable to an increase in the number of positions that are expected to be filled due to the anticipated increased workload that will arise from the Heartland and Islip Pines development projects as well as an increase in the Interfund Transfer from the part Town fund into the Highway Fund to help offset some of the snow removal costs of the past few years.

Highway

The Highway Fund is used for the snow removal, maintenance and repair of over 1,200 miles of streets, roads, right-of-ways and drainage systems in the unincorporated areas of the Town (those not located in one of the four villages).

The 2016 Highway Fund budget is approximately \$28.2 million, a modest increase of approximately 1.3% over the 2015 budget. The significant snow falls of the past two years have been the most significant issue that the Highway Fund has had to account for.

Long Island Mac Arthur Airport

The 2016 budget for the Long Island Mac Arthur Airport (LIMA) is approximately \$15 million. This represents a .28% increase over the 2015 budget. The main focus for LIMA is to attract and retain new airlines that provide air travel options to all of the residents of Long Island.

Solid Waste District

The Solid Waste Fund provides sanitation, recycling and yard-waste collection for residents that do not live in one of the four incorporated villages.


The 2016 budget is approximately \$42 million, which represents a slight increase of .53% over the 2015 budget.

Special Revenue Funds

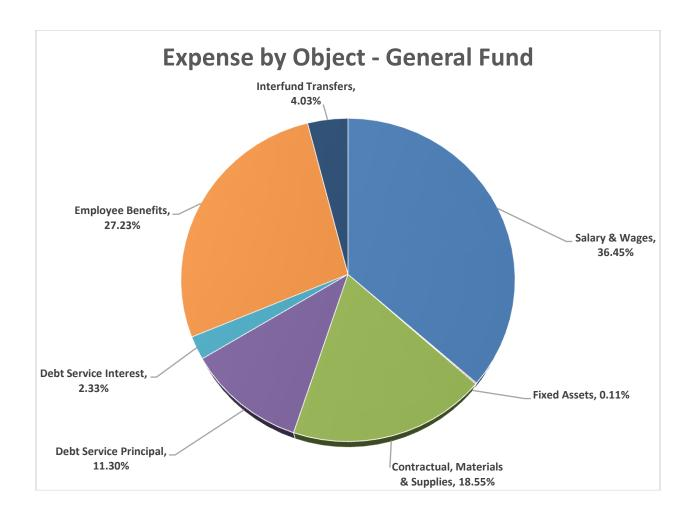
Special Revenue Funds include but not limited to Fire Protection, Street Lighting, Ambulance Services, Water, Erosion Control, amongst others. These funds are special taxing districts that provide a service to a specific area or community. Only the residents of those affected communities are responsible for the appropriate tax levy.

The 2016 budget for the combined special revenue funds is approximately \$20.8 million, which represents an approximate 2.7% increase over 2015. The majority of this increase is due to the new Lexington Village Sewer District which will begin its first year of operation in 2016.

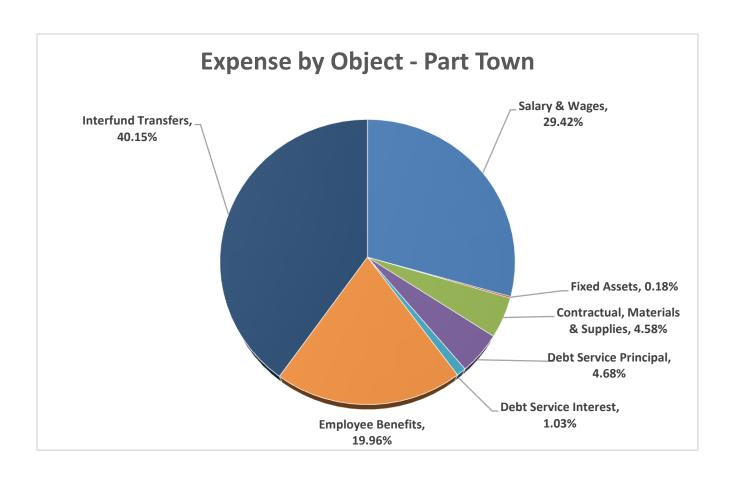
OFFICE of the SUPERVISOR



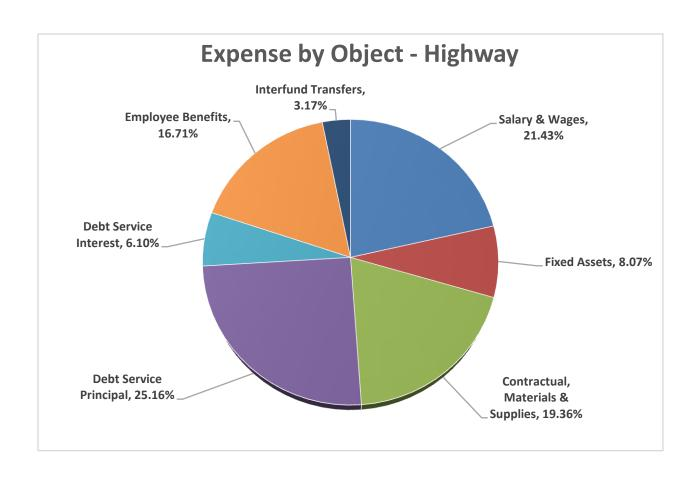
FUND BUDGETS



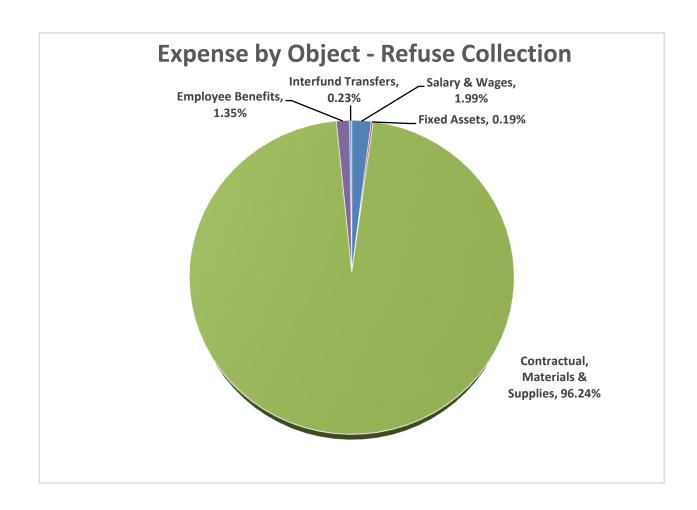
Salary & Wages	36.45%	33,235,204
Fixed Assets	0.11%	101,930
Contractual, Materials & Supplies	18.55%	16,917,857
Debt Service Principal	11.30%	10,308,773
Debt Service Interest	2.33%	2,128,216
Employee Benefits	27.23%	24,829,000
Interfund Transfers	4.03%	3,676,977
	100.00%	91,197,957



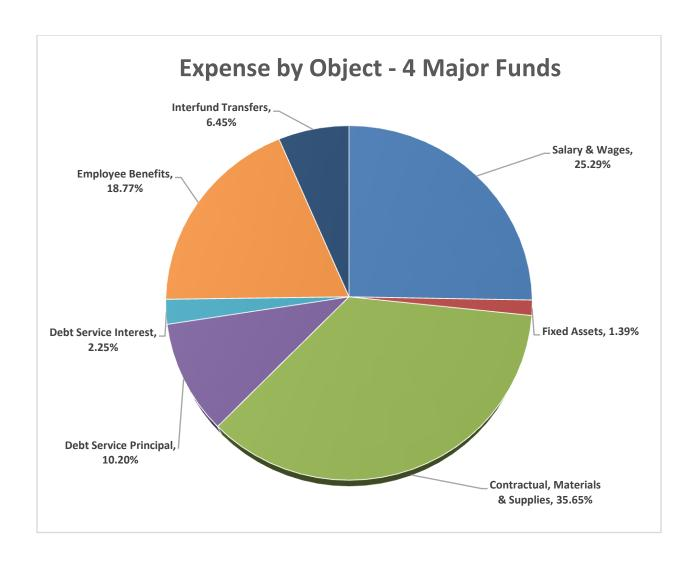
Salary & Wages	29.42%	5,016,508
Fixed Assets	0.18%	31,000
Contractual, Materials & Supplies	4.58%	781,452
Debt Service Principal	4.68%	798,243
Debt Service Interest	1.03%	175,000
Employee Benefits	19.96%	3,403,000
Interfund Transfers	40.15%	6,844,950
	100%	17,050,153



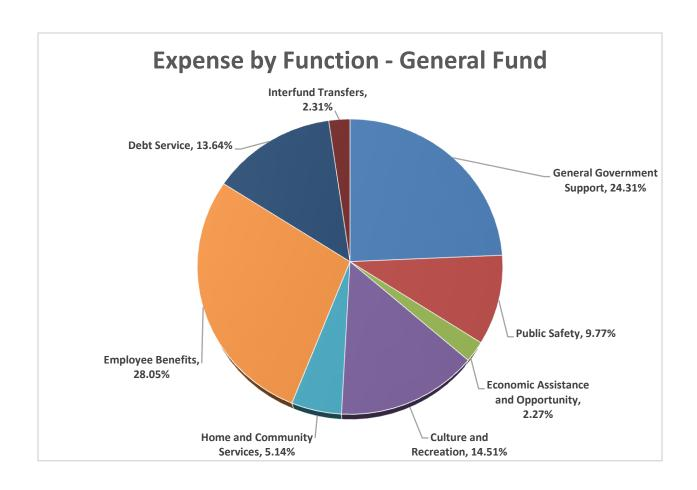
	100%	28,206,720
Interfund Transfers	3.17%	892,870
Employee Benefits	16.71%	4,712,000
Debt Service Interest	6.10%	1,720,000
Debt Service Principal	25.16%	7,100,000
Contractual, Materials & Supplies	19.36%	5,460,250
Fixed Assets	8.07%	2,275,500
Salary & Wages	21.43%	6,046,100



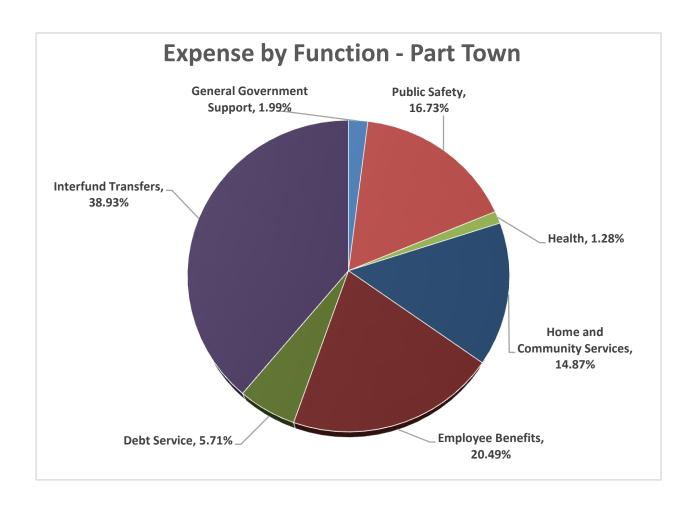
	100%	42,039,838
Interfund Transfers	0.23%	95,097
Employee Benefits	1.35%	566,800
Contractual, Materials & Supplies	96.24%	40,460,841
Fixed Assets	0.19%	80,000
Salary & Wages	1.99%	837,100



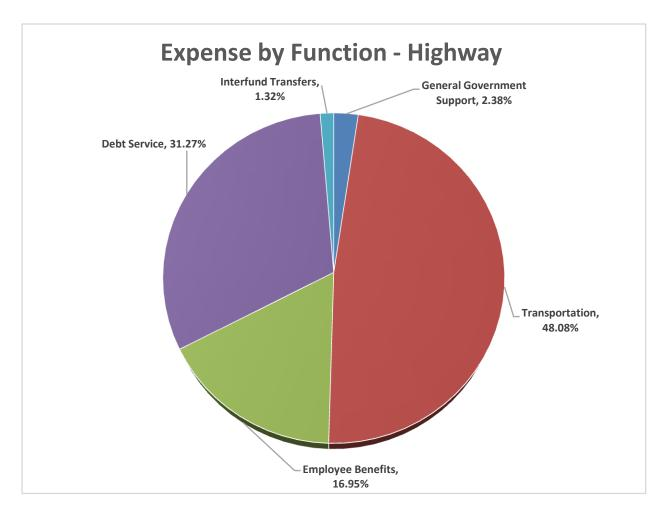
Salary & Wages	25.29%	45,134,912
Fixed Assets	1.39%	2,488,430
Contractual, Materials & Supplies	35.65%	63,620,400
Debt Service Principal	10.20%	18,207,016
Debt Service Interest	2.25%	4,023,216
Employee Benefits	18.77%	33,510,800
Interfund Transfers	6.45%	11,509,894
	100.00%	178,494,668



General Government Support	24.31%	22,167,242
Public Safety	9.77%	8,912,149
Economic Assistance and Opportunity	2.27%	2,071,365
Culture and Recreation	14.51%	13,233,817
Home and Community Services	5.14%	4,687,900
Employee Benefits	28.05%	25,579,000
Debt Service	13.64%	12,436,989
Interfund Transfers	2.31%	2,109,495
	100.00%	91,197,957

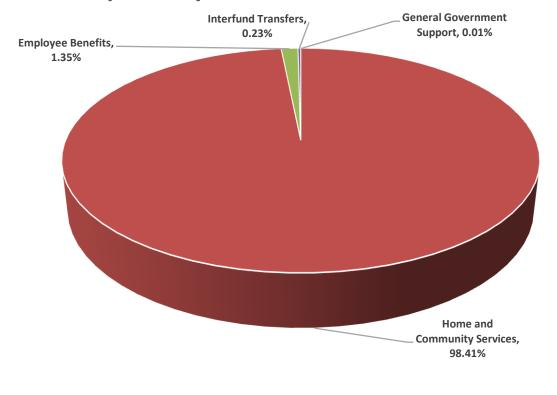


	100%	17,050,153
Interfund Transfers	38.93%	6,640,598
Debt Service	5.71%	973,243
Employee Benefits	20.49%	3,493,000
Home and Community Services	14.87%	2,534,659
Health	1.28%	217,800
Public Safety	16.73%	2,852,001
General Government Support	1.99%	338,852

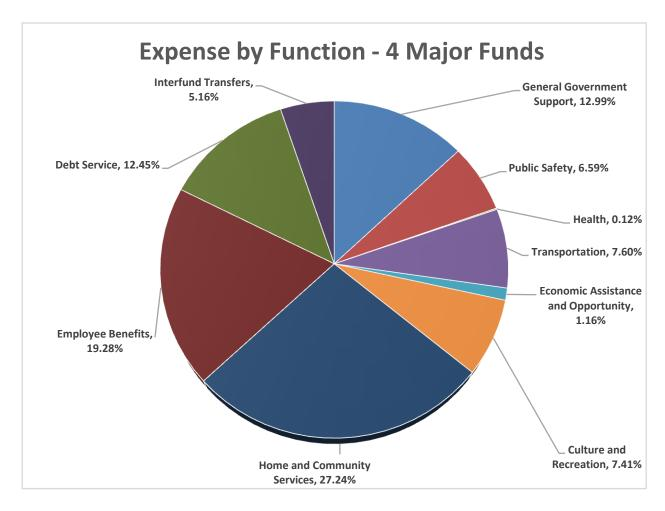


General Government Support	2.38%	670,111
Transportation	48.08%	13,562,350
Employee Benefits	16.95%	4,782,000
Debt Service	31.27%	8,820,000
Interfund Transfers	1.32%	372,259
	100.00%	28,206,720

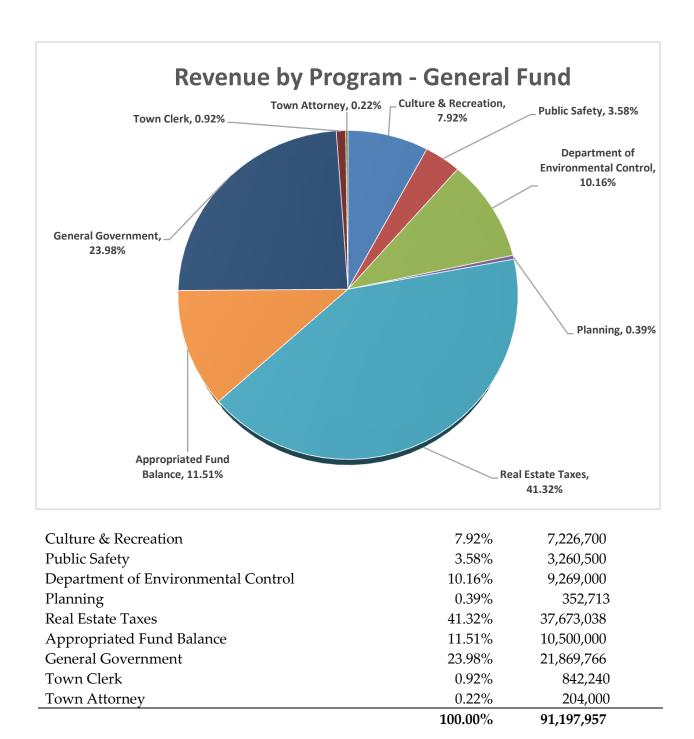
Expense by Function - Refuse Collection

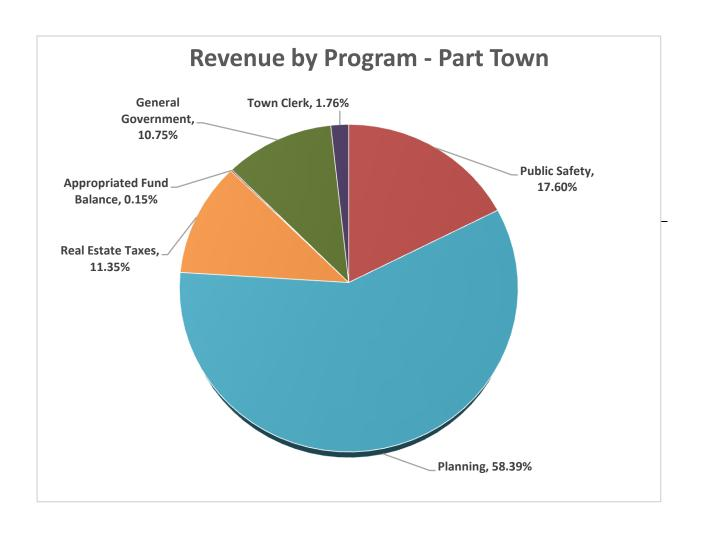


General Government Support	0.01%	2,900
Home and Community Services	98.41%	41,375,041
Employee Benefits	1.35%	566,800
Interfund Transfers	0.23%	95,097
	100.00%	42,039,838

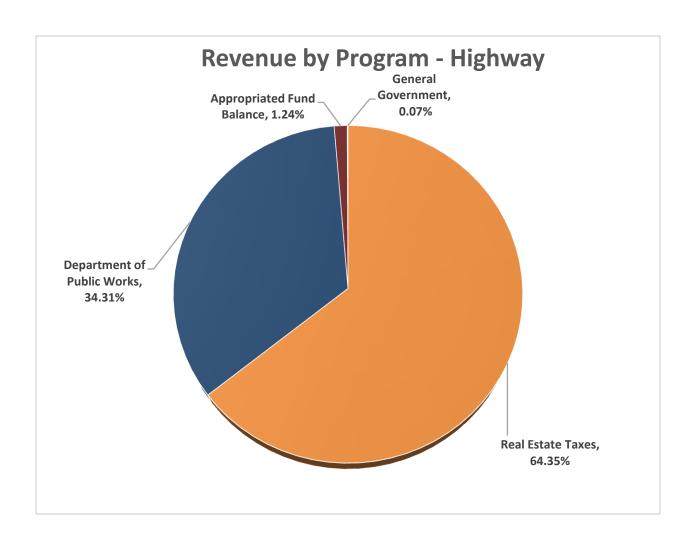


General Government Support	12.99%	23,179,105	
Public Safety	6.59%	11,764,150	
Health	0.12%	217,800	
Transportation	7.60%	13,562,350	
Economic Assistance and Opportunity	1.16%	2,071,365	
Culture and Recreation	7.41%	13,233,817	
Home and Community Services	27.24%	48,597,600	
Employee Benefits	19.28%	34,420,800	
Debt Service	12.45%	22,230,232	
Interfund Transfers	5.16%	9,217,449	
	100.00%	178,494,668	

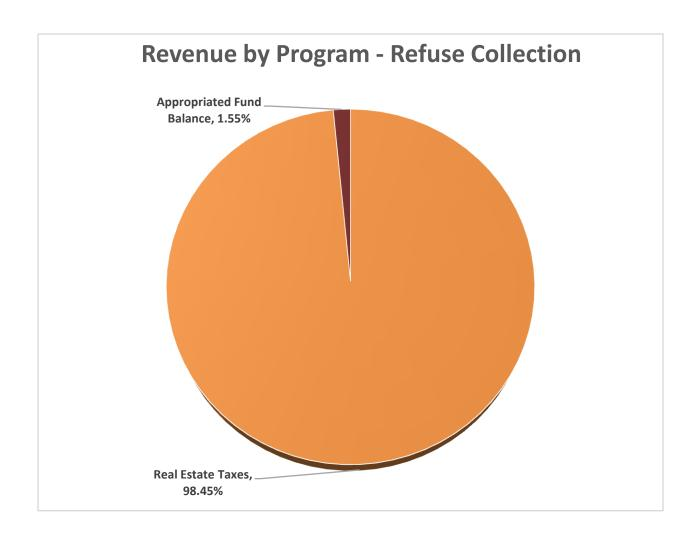




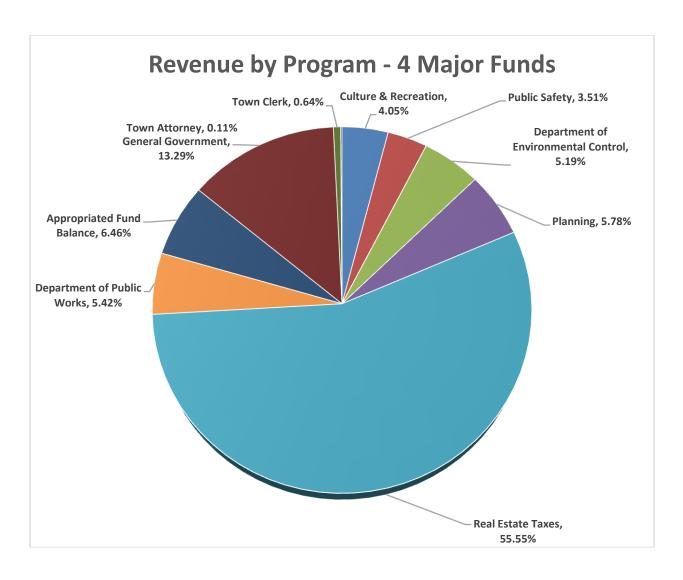
	100%	28,206,720
Interfund Transfers	1.32%	372,259
Debt Service	31.27%	8,820,000
Employee Benefits	16.95%	4,782,000
Transportation	48.08%	13,562,350
General Government Support	2.38%	670,111



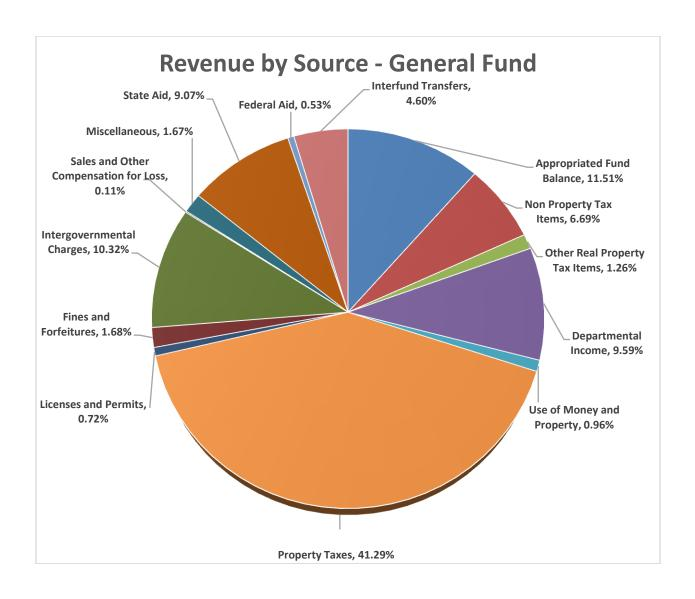
	100%	28,206,720
General Government	0.07%	20,300
Appropriated Fund Balance	1.24%	350,000
Department of Public Works	34.31%	9,678,000
Real Estate Taxes	64.35%	18,158,420



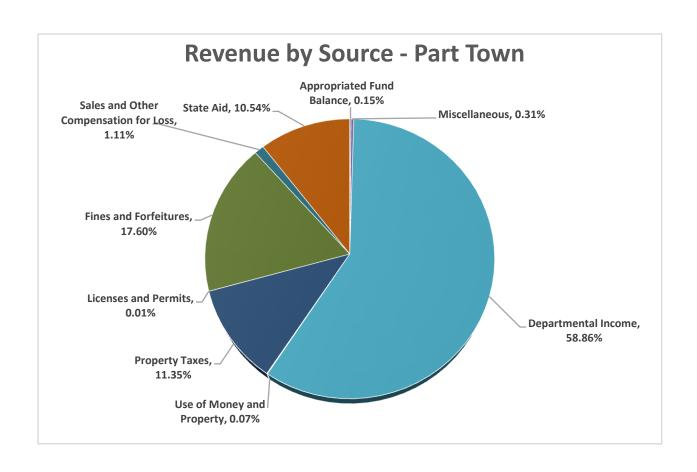
	100%	42.039.838
Appropriated Fund Balance	1.55%	650,000
Real Estate Taxes	98.45%	41,389,838



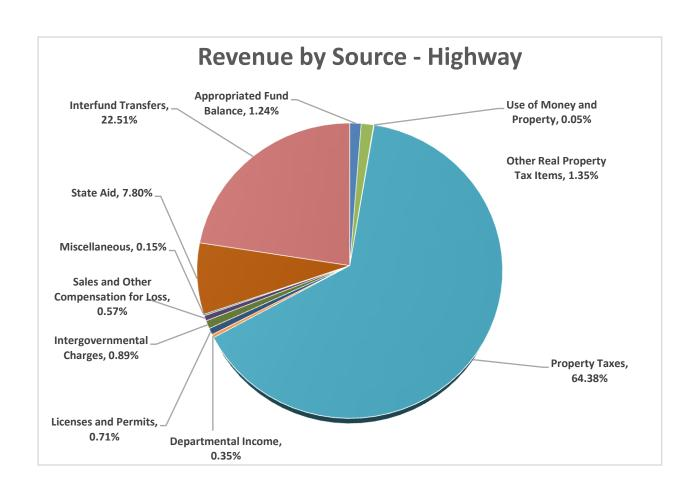
100.00%	178,494,668	
0.11%	204,000	
0.64%	1,142,240	
13.29%	23,723,266	
6.46%	11,525,000	
5.42%	9,678,000	
55.55%	99,157,106	
5.78%	10,308,856	
5.19%	9,269,000	
3.51%	6,260,500	
4.05%	7,226,700	
	3.51% 5.19% 5.78% 55.55% 5.42%	3.51%6,260,5005.19%9,269,0005.78%10,308,85655.55%99,157,1065.42%9,678,000



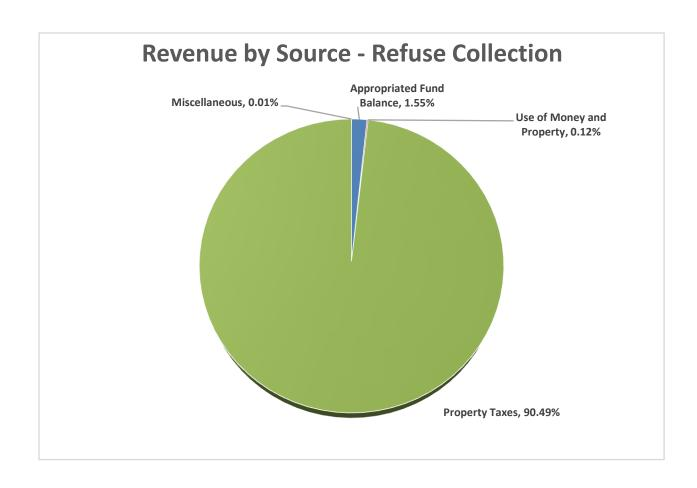
	100.00%	91,197,957
Interfund Transfers	4.60%	4,192,796
Federal Aid	0.53%	479,000
State Aid	9.07%	8,268,520
Miscellaneous	1.67%	1,520,000
Sales and Other Compensation for Loss	0.11%	99,000
Intergovernmental Charges	10.32%	9,414,213
Fines and Forfeitures	1.68%	1,532,000
Licenses and Permits	0.72%	654,700
Property Taxes	41.29%	37,673,038
Use of Money and Property	0.96%	871,340
Departmental Income	9.59%	8,743,350
Other Real Property Tax Items	1.26%	1,150,000
Non Property Tax Items	6.69%	6,100,000
Appropriated Fund Balance	11.51%	10,500,000



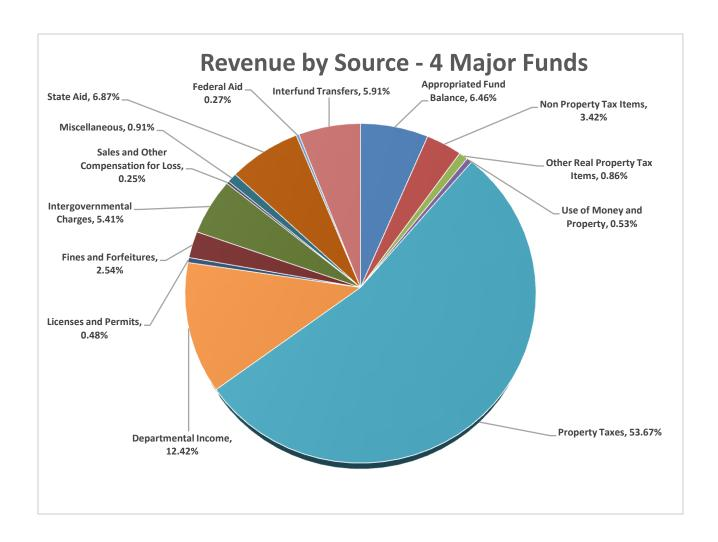
Appropriated Fund Balance	0.15%	25,000
Miscellaneous	0.31%	53,000
Departmental Income	58.86%	10,035,000
Use of Money and Property	0.07%	12,300
Property Taxes	11.35%	1,935,810
Licenses and Permits	0.01%	1,500
Fines and Forfeitures	17.60%	3,000,000
Sales and Other Compensation for Loss	1.11%	189,643
State Aid	10.54%	1,797,900
	100%	17,050,153



7.80% 22.51%	2,200,000 6,350,000
	•
***	10,000
0.15%	43,000
0.57%	160,000
0.89%	250,000
0.71%	200,000
0.35%	100,000
64.38%	18,158,420
0.05%	15,300
1.35%	380,000
1.24%	350,000
	1.35% 0.05% 64.38% 0.35% 0.71% 0.89%




	100.00%	42,039,838
Miscellaneous	0.01%	4,000
Departmental Income	7.83%	3,292,230
Property Taxes	90.49%	38,044,608
Use of Money and Property	0.12%	49,000
Appropriated Fund Balance	1.55%	650,000



	100.00%	178,494,668
Interfund Transfers	5.91%	10,542,796
Federal Aid	0.27%	479,000
State Aid	6.87%	12,266,420
Miscellaneous	0.91%	1,620,000
Sales and Other Compensation for Loss	0.25%	448,643
Intergovernmental Charges	5.41%	9,664,213
Fines and Forfeitures	2.54%	4,532,000
Licenses and Permits	0.48%	856,200
Departmental Income	12.42%	22,170,580
Property Taxes	53.67%	95,811,876
Use of Money and Property	0.53%	947,940
Other Real Property Tax Items	0.86%	1,530,000
Non Property Tax Items	3.42%	6,100,000
Appropriated Fund Balance	6.46%	11,525,000

OFFICE of the SUPERVISOR



MAJOR DEPARTMENT SUMMARIES



ASSESSOR

Anne M. Danzinger, Assessor

Departmental Mission:

The Assessor's Office, the fourth largest assessing jurisdiction in the State of New York, maintains valuation for the Town of Islip's assessment roll of all real property in a fair and equitable manner. The finalized annual assessment roll is used by the Town of Islip Tax Receiver to apportion the annual Town of Islip tax warrant to fund the operating budgets of the Town of Islip, County of Suffolk, schools, libraries and special districts (fire, water, ambulance, sewer, refuse, lighting, beach erosion control district, and business improvement districts). Properties may be entitled to certain exemptions, including but not limited to School Tax Relief (STAR) exemptions, which are administered by the main office and the STAR Office.

Legal Authority:

The duties and responsibilities of the Assessor are governed by the New York State Real Property Tax Law (RPTL), Real Property Law (RPL), and the New York State Rules for Real Property Tax Administration. Appointment of the Assessor is authorized by RPTL Section 310 and Islip Town Code Chapter 3.

Operating Environment:

- 1. <u>Inventory of Real Property</u> Evaluates the condition and use for valuation purposes of all 98,591 parcels of residential, commercial and industrial property within the Town as of taxable status date each year (March 1st). The assessments and inventory are incorporated into the tentative assessment roll for the applicable year.
- 2. Property Tax Exemption Administration Administers exemptions authorized under State and local laws, including but not limited to over 12,000 veterans, over 5,500 lowincome seniors, approximately 320 low-income disabled, over 4,000 not-for-profits, and over 1,200 volunteer firemen and ambulance workers. Our main office and the STAR Office process thousands of property tax exemption applications filed by property owners annually by taxable status date (March 1st). All partial and full exemptions are incorporated into the tentative assessment roll which is filed and published by May 1st of each year.
- 3. <u>Grievance Complaints</u> Processes over 10,000 grievance complaints each year filed on various residential and commercial properties. Grievances filed between May 1st and the third Tuesday in May, Grievance Day, are entered into our computer system, and all grievance complaints are delivered to an independent Board of Assessment Review (BAR) for review and determination. The BAR determinations are incorporated into the tentative assessment roll.
- 4. <u>Small Claims Assessment Review (SCAR) Proceedings and Tax Certiorari Proceedings</u> The tentative assessment roll with any BAR adjustments is then filed and published as the final assessment roll by July 1st of each year; thereafter, the office processes

approximately 3,200 SCAR proceedings filed on owner-occupied residential properties, and approximately 6,200 certiorari proceedings filed on all other residential and commercial properties. The office processes all petitions, prepares comparable sale analyses or income approach analyses appropriate for each challenged assessment, and actively defends challenged owner-occupied residential assessments during SCAR hearings.

2016 Goals:

Implementing further scanning, retrieval and sharing of documents on an intradepartmental basis, including but not limited to property record cards, sketches and photo images.



CENTRAL DATA PROCESSING

Steve Kosin, Director

Departmental Mission:

- The Town of Islip Information Technology Department will be a proactive leader in all areas of the technology field, and our mission will be to identify issues, offering innovative solutions to enable Town departments to accomplish their goals and provide quality services to our citizens more effectively and efficiently.
- Information Technology is committed to serving the day-to-day operations of the Town by providing enterprise-wide, integrated solutions with emphasis on providing superior service to our constituents and respected town departments and divisions. We will always ensure effective and efficient utilization of new and existing technology resources and investments. Our constant goal is to exceed internal and external service expectations by implementing leading-edge solutions with established E-Gov best practices. The Town of Islip's Department of Information Technology (Central Data Processing) is a leader in providing local government services through innovative, reliable, and responsive information technology solutions.

Legal Authority:

The Town of Islip Information Technology Department derives authority from Section 47C-5 of Town Law, the Suffolk County Tax Act and the New York State Real Property Tax Law.

Operating Environment:

The IT Department exists within an operating environment that is both challenging and dynamic. The basic operations are broken down into the following areas:

- To provide the highest quality service in partnership with other government agencies, citizens, communities, and constituents.
- Hardware maintenance Maintenance of and capacity planning for computers, servers, storage and other hardware components
- Software Solutions and Utilities Maintain current software solutions and collaborate with Town departments in delivering new solutions, as the Town's needs change and expand
- Web-based applications Develop and maintain web-based solutions that leverage the internet to better serve the Town's mission
- Network support Administration, monitoring, security and capacity planning for Town's expanding wide area network (WAN)
- Technical Support Provide technical support for all Town operations as needed. This includes the support of hardware, software, enterprise applications and other devices that integrate data equipment and personnel. The department also engages in problem-solving methods, plans and controls technology activities

 To encourage Town departments and local agencies to use information technology to improve and deliver services.

Workload Indicators:

The workload for the IT Department is as follows and requires the staff to frequently develop new skills and build upon their on hand knowledge base. In addition, it must maintain awareness of budding technology trends, how technology is being applied elsewhere to address the challenges of municipal government, and an awareness of the challenges of each of the Town departments. Moreover, it must now allocate increasing resources to stay accustomed and responsive to the growing quantity and complexity of cyber threats to the Town's interests.

- Administration, support and management of a wide-area network
- Provide support for all PC's, workstations, servers, print servers, network switches and routers
- Respond to and resolve support needs from Town's 700+ employees
- Take full advantage of the value the Town receives from its existing systems and information assets.
- Develop, update and maintain a Technology vision and direction for the Town

2015 Achievements:

The IT Department's 2015 significant achievements include the following:

- Implemented WiFi access in core Town locations and began planning other Town locations.
- Significant upgrades to the Town's IT security capabilities
- Upgraded the Town's document management system
- Assisted Town Clerk's office in leveraging the new Document Management capabilities for more effective and compliant document retention and Records Management.
- Replaced over 150 end-of-life desktop computers with longer-life, more energy efficient systems.
- Improvements to IT Support process achieving better response time and accountability and cross training.
- Upgraded Town's VMWare environment and made major additions to our storage and backup infrastructure
- Successful proof of concept pilots for use of mobile tablets and Smartphone devices, and the commenced planning further roll-outs in 2016

Performance Measures:

The Base Performance metrics to measure progression towards departmental goals are as follows:

- Achieve a one-year IT capacity demand buffer in storage, processing and bandwidth Achieved
- Continued reduction in computer related electrical power, e-waste and paper use

- Electric Energy efficient PC replacement and new Datacenter design and servers Achieved
- E-Waste reduce number of personal printers Achieved
- Paper accelerated use of Document management and electronic documents Achieved
- Replace oldest 20% desktop computers Achieved
- 99.5% aggregate availability of Town's major systems Achieved



ECONOMIC DEVELOPMENT

William Mannix, Director

Departmental Mission:

Mission Statement: The mission of the Town Office of Economic Development is to promote and foster economic growth, provide employment opportunities and to improve the overall quality of life of the residents of Islip Town. Economic Development accomplishes this mission by fostering the expansion and retention of our existing business base, by marketing our community as "business friendly" to facilitate new business attraction in order to build a sustainable long-term economy, and assisting existing and new businesses in navigating the business permitting process.

Organizational Statement: The Town of Islip Office of Economic Development is a division of the Town of Islip Planning Department. Staff of the Division of Economic Development also serves as staff to two related but separate legal entities that serve to further the overall mission of the Division of promoting business growth in the Town. Those related agencies are the **Town of Islip Industrial Development Agency** and the **Town of Islip Economic Development Corporation.**

Legal Authority:

The Town of Islip Office of Economic Development Division derives authority from Section 39A-4 of Town Law, the Suffolk County Tax Act and the New York State Real Property Tax Law

2014-2015 Achievements:

- The Department induced 27 new projects through the IDA in 2014, representing a total capital investment of more than \$145 million, the retention of 1,675 jobs, and the creation of 666 new jobs.
- The Department has induced 11 new projects through the IDA in 2015 YTD, representing a total capital investment of \$64 million, the retention of 742 jobs and the creation of 148 new jobs.
- Over this time the Department met with over 80 companies to discuss the various benefits available to growing businesses in Islip.
- The Department hosted a successful CEO Summit both years, with nearly 200 registrants in 2015.
- The Department developed a new marketing campaign in 2015, which will include improvements to our website, a social media campaign, and new print advertisements.
- The Department held 10 meetings with the Economic Development Commission, an advisory body of business leaders representing a cross section of the local Islip business community.
- The Department recognized 10 Islip-based small businesses in 2014 for their continued success and commitment to our community.

- The Department organized a successful "Rail Freight Summit" in 2015, promoting the use of rail for the transportation of freight both onto and off Long Island.
- The Department maintains an active membership in many regional, state, and national business organizations, including the HIA, LIBDC, NYSEDC, IEDC, and the Infra-Structure Committee of the Long Island Regional Economic Development Council.
- The Department held highly successful "Job Search Boot Camps" in 2014 & 2015, training 50 Islip residents each year in how to search for employment.
- Through the IDA, the Department took in \$448,218 in revenue in 2014 and \$555,108 YTD in 2015.

2016 Goals:

- Meet with 40 new companies to develop leads and prospects for expansion projects.
- Induce 15 new IDA or EDC projects.
- Close 10 new IDA or EDC projects.
- Implement new marketing campaign developed in 2015 to increase exposure to the business community.
- Develop new events designed to assist Islip based companies in growing their business.
- Collect \$300,000 in revenue through the Islip IDA.

Division Stakeholder(s): The Town Board of the Town of Islip.

Division Beneficiaries: The residents and taxing jurisdiction of the Town of Islip.

Division Customers: The business community in the Town of Islip.



DEPARTMENT OF ENVIRONMENTAL CONTROL

Eric M. Hofmeister, Commissioner

Departmental Mission Statement:

The Town of Islip Department of Environmental Control strives to be stewards of the earth by providing solid waste services in a safe and environmentally responsible manner and to promote the benefits of recycling, reduction and reuse to all Islip residents through public education.

We are proud of the fact that we have a fully integrated solid waste management system, which handles the entire residential solid waste stream internally. Our staff, both in our offices and at the various sites, strives to provide excellent customer service to our residents as well as with our many vendors.

Furthermore, our goal is to plan, develop and implement programs and policies designed to protect and enhance the quality of the environment within the Town of Islip as it relates to solid waste and recycling. To develop policy and draft Town legislation pertaining to matters that would protect or improve the quality of the environment or natural resources of the Town by providing programs that deal with solid waste and its effective treatment or disposal. To develop and implement public education programs on proper disposal of solid and liquid waste. Explore and create new programs in recycling, waste reduction or removal and wastewater treatment programs. Implement new State and Federal mandates, as they relate to Town programs and facilities. These departmental goals will further the Town's strategic goals of implementing energy efficient programs, provide education and will further the Town's mission of fostering a sustainable Town of Islip.

Legal Authority:

The Town of Islip Department of Environmental Control derives authority from Chapter 10A of Islip Town Code, the Suffolk County Tax Act and the New York State Real Property Tax Law Department of Environmental Control

Operating Environment:

The **Administrative Division** of Department of Environmental Control (DEC) oversees all programs that deal with recycling and solid waste management within the Town. This covers the daily interaction of management with the various divisions under the DEC, advisory committees, special interest groups, government agencies and any other groups that fall under the purview of this department. To some degree, external issues such as State and Federal mandates affect departmental programs, grant monies, funding sources and public support for projects. In addition to the solid waste divisions, we also oversee

the Bay Bottom Leasing program, the Pump Out Boat program, and the Town of Islip Animal Shelter and Adopt-A-Pet Center.

The Mac Arthur Compost Facility is responsible for the receipt and processing of commercial and residential vegetative waste. This division receives material six days a week from early spring through December, inclusive of three special collections each year. These special collections are Spring and Fall Yard Waste as well as the Holiday tree collection. Since the facility opened in 1988, it has accepted and processed over 1,400,000 tons of vegetative debris. The material collected is made up of leaves, grass, shrubs, branches, stumps and trees. The branches, stumps and trees are ground into woodchips and the remainder of the vegetative debris is shredded, placed in windows which eventually turn into compost.

The Multi-Purpose Recycling Facility or WRAP (We Recycle America Proudly) Center acts as the central collection hub for all curbside recyclables collected within the Town. The Town of Islip utilizes a split collection process on Wednesdays where glass, plastic and metal are collected one week, and paper and cardboard are collected on the alternating week. Since 1987, the combined collection of recycled material totals over 540,000 tons. The paper and cardboard are placed in containers and are transported to recycling plants. The glass, plastic and metal (GPM) are run through our processing plant which separates the material into unique piles. (ie. aluminum cans separated from steel cans) and are trucked to recyclers. We also accept a small amount of construction and demolition debris, as a convenience to our residents and businesses – acting as a transfer station. E-waste, bulk metal items, propane tanks and Household Hazardous Waste are also accepted every day. The site is also responsible for the post closure monitoring of the closed and capped former Lincoln Avenue Landfill.

The **Blydenburgh Landfill** is made up of a C&D cleanfill, a capped & closed municipal solid waste landfill and a capped and closed ash mono-fill which serves as a home to a small, demonstration solar array. The facility collects and monitors landfill gases, pursuant to NY State DEC regulations. The facility also collects 20 million gallons of leachate, which is trucked off site for disposal. The C&D clean fill portion of the facility is approaching the end of its useful life, and plans will be commenced shortly for its capping and closure.

The **Sonia Road Landfill** is a capped and closed landfill in north Bay Shore which serves as a temporary home for several thousand new cars for a large, local car dealership. The site is serviced by the staff from the Groundwater Treatment Facility weekly. This passive use generates revenue for the Town and provides monies for the maintenance of the facility, which supplement the operating funds.

The **Bay Bottom Lease Program** provides for the management of approximately 100 acres of bay bottom through the leasing and management of 27 parcels to local companies who use the land to farm shellfish. This provides a positive revenue stream for the department.

Due in part to the program's success, we are in the midst of the approval process for a larger parcel off of Heckscher State Park, which would vastly expand the town's aquiculture activities, which provide for jobs, lease revenue, as well as the added environmental benefits derived from the growth and development of shellfish, which utilize filtration as part of their growth process...removing nitrates from the bay.

The **Town of Islip Animal Shelter and Adopt-A-Pet Center** is operated to enforce Animal Control measures needed to protect the health, safety and welfare of the residents, and to the greatest extent possible, to promote animal welfare.

The **Consolidated Refuse District** provides sanitation, recycling and yard-waste collection through both municipal agency employees and private contractors to the residents in over 80,500 units within the Town's hamlets. A significant part of the Collection Contract pledges all the household garbage to the Waste-to-Energy plant, which is owned by the Islip Resource Recovery Agency and operated through a management agreement with Covanta MacArthur Renewable Energy, Inc.

The **SR District** provides for the administration of the Consolidated Garbage District Curbside Collection Contract. Our Sanitation Inspectors provide continuous, "boots on the ground" monitoring of the day-to-day operations of the contracted garbage carters. Office staff assists with the collection and billing of fees generated at our solid waste facilities as well as daily, weekly, monthly and annual reporting requirements. They also serve as customer service representatives for our residents to assist in resolving collection issues and dispersing information about our programs.

The **Ground Water Treatment Facility**, located directly adjacent to the Hauppauge landfill has processed over 2,262,625,474 gallons of groundwater since startup in September of 1996. The liquid is extracted from 4 extraction wells, treated through aeration, chemical oxidation, solids separation and filtration, and then it is pumped back into the aquifer through 6 recharge wells.

Workload Indicators:

The workload in the Department of Environmental Control is a function of the following:

- Residential waste as generated through the Consolidated Refuse and Garbage Special
 District is pledged to the Islip Resource Recovery Agency through a solid waste
 disposal agreement. The waste is incinerated and electricity is produced and sold to the
 utility company. The facility burns in excess of 165,000 tons of MSW and exports
 53,000,000 kWh of electricity annually.
- In 2014, the MacArthur Compost facility accepted 44,398 tons of inbound yard waste and wood chips, which is processed and turned into compost, which is available to residents for free and to contractors for a fee.
- The Consolidated Refuse District now consists of more than 80,500 residential units that receive two solid waste collections and one recycling collection per week which include

- weekly bulk waste, white goods, e-waste, spring and fall yard waste collections and a Christmas tree collection year.
- The Blydenburgh Cleanfill accepted 23,912 tons of commercial and residential Construction & Demolition debris in 2014. The facility also removed over 18,775,000 gallons of leachate from the facility.
- The Wastewater Disposal Division received and processed 18,783,134 gallons of waste water in 2014 and it processed 12,902,137 gallons through the first six months of 2015.
- The various curbside and drop off recycling programs in the Town recovered 7,654 tons of mixed paper,197 tons of cardboard, 5,554 tons of comingled glass, plastic and metal, 10.2 tons of white goods and 54 tons of e-waste in 2014. The recycling rates for paper and bottles and cans have remained relatively constant continuing the Town's success as a leading recycler on Long Island.
- The Islip Animal Shelter and Adopt-A-Pet Center handled 2,309 dogs, 1,119 cats and 554 other animals over the course of 2014 (this number includes animals that were found dead). Of that number, 487 dogs, 219 cats and 13 other animals were adopted and 449 dogs, 4 cats and 2 other animals were reunited with their owners.
- The Pump Out Boat program serviced 529 boats in 2014.

2015Achievements:

The Department's 2015achievements include the following:

- Completed the construction of a Compressed Natural Gas ("CNG") fueling station at the Waste-to-Energy Facility on Veterans Memorial Highway in Ronkonkoma, which will provide fuel for residential carters who collect curbside waste within the Town. Through a partnership with Clean Energy and a long term ground lease, we were able to have the CNG facility constructed at no cost .
- Accepted C&D material from Roberto Clemente Park cleanup.
- Conducted one of two STOP Days (Spring & Fall) which allow the public to safely dispose of their Household Hazardous Waste.
- Hosted one of two "Shredding Day" events (Spring & Fall) at our WRAP Center in Holbrook to provide our residents with a safe, secure method of disposing of sensitive documents.
- Completed a comprehensive engineering study of the Animal Shelter and Adopt-A-Pet Center, which evaluated the physical components of the facility.

2016 Goals:

- Begin to plan for the capping and closure of the Blydenburgh Road Clean Fill Landfill facility.
- Work to plan, develop and implement a program to improve our adoption rate at the Animal Shelter and Adopt-A-Pet Center.

- Begin to implement the repairs and reconstruction of the Animal Shelter & Adopt-A-Pet Facility as outlined by the engineering study conducted in early 2015.
- Continue to identify opportunities and apply for grant funding from Federal, State, County and private sources.
- Continue to develop a successful application to the State DEC for the expansion of the Bay Bottom Leasing Program into the large scale site in the waters off of Heckscher State Park.
- Continue to investigate opportunities for solar farms on top of our capped and closed landfills.
- Continue to identify opportunities for expanding the school recycling program through the Town's Recycling Education program.

	Fund/ Division	2012 Actual	2013 Actual	2014 Actual	2015 Adopted
A Fund Revenues					-
Comm'l Boat Haul'g Permits DEC	A.0000.02038.03.	\$ -	\$ -	\$ -	\$ -
Microchip Revenue DEC	A.0000.02039.03.	\$ -	\$ 3,825	\$ 6,500	\$ 3,000
Animal Shelter Offenses	A.0000.02041.03.	\$ 15,785	\$ 12,855	\$ 15,663	\$ 14,500
Dogs Adopted (Out) DEC	A.0000.02042.03.	\$ 3,475	\$ 9,385	\$ 8,085	\$ 7,500
Cats Adopted (Out) DEC	A.0000.02043.03.	\$ 1,695	\$ 3,926	\$ 3,640	\$ 4,000
Destructions DEC	A.0000.02044.03.	\$ 18,750	\$ 17,710	\$ 16,115	\$ 16,000
Dogs Adopted (In) DEC	A.0000.02045.03.	\$ 2,755	\$ 3,030	\$ 2,285	\$ 2,600
Transportation (Shelter) DEC	A.0000.02046.03.	\$ 1,640	\$ 2,075	\$ 1,425	\$ 1,500
Misc. Disposal DEC	A.0000.02048.03.	\$ 19,942	\$ 14,162	\$ 11,233	\$ 12,000
Rabies Fee DEC	A.0000.02049.03.	\$ 19,744	\$ 16,159	\$ 16,808	\$ 16,000
Pump Out Boat Fees DEC	A.0000.02132.03.	\$ -	\$ 2,215	\$ 2,576	\$ 2,000
DEC Property Rental DEC	A.0000.02410.03.	\$ 124,803	\$ 126,897	\$ 129,126	\$ 130,000
Bay Bottom Leases DEC	A.0000.02419.03.	\$ -	\$ 13,875	\$ 25,050	\$ 21,750
Landscaper Reg Fee DEC	A.0000.02634.03.	\$ 7,640	\$ 8,380	\$ 7,900	\$ 7,500
Shellfish Sales DEC	A.0000.02653.03.	\$ 115,621	\$ 1,808	\$ -	\$ -
Reimb. From Resource Recovery	A.0000.02702.09	\$ 8,686,148	\$ 9,050,123	\$ 9,076,347	\$ 8,800,000
Host Fee-Spot Waste DEC	A.0000.02708.03.	\$ -	\$ 75,000	\$ -	\$ -
Misc. Income DEC	A.0000.02770.03.	\$ 896	\$ -	\$ -	\$ 750
CVAP Grant DEC	A.0000.03305.03.	\$ -	\$ 18,831	\$ 5,000	\$ 5,000
Federal Contrib-Fish & Wildlife DEC	A.0000.04011.03.	\$ 47,362	\$ 47,474	\$ 55,716	\$ 40,000
Total Revenues		\$ 9,066,256	\$ 9,427,730	\$ 9,383,468	\$ 9,084,100

A Fund Expenses						
Administration	A 8160	\$ 372,700	\$ 384,000	\$ 432,850	\$ 441,950	
Animal Shelter	A 3510	995,300	\$ 951,400	867,200	920,200	
Bay Bottom Leasing Program	A 7231	420,800	Note 2	Note 4	Note 5	
Hauppauge Waste Disposal	A 8162	907,150	\$ 873,075	875,350	907,650	
Sonia Road Landfill	A 8169	62,000	\$ 59,000	66,000	81,100	
Mac Arthur Composting	A 8170	1,503,200	\$ 1,456,800	1,528,100	1,519,600	
Sayville WRAP	A 8172	1,462,300	\$ 1,430,450	1,508,200	1,529,350	
Clean Water Vessel	A 8200	Note 1	Note 3	19,361	21,200	
Total Expenses		\$ 5,723,450	\$ 5,154,725	\$ 5,297,061	\$ 5,421,050	
(Does not include employee benefit costs)						

	Fund/	2012	2012	2014	2015
	Funa/ Division	2012 Actual	2013 Actual	2014 Actual	2015 Adopted
SR Fund Revenues	Division	Actual	Actual	Actual	Auopteu
	CD 0000 01001 07	# 2 0 0 2 0 2 00	# 20 0 17 2 1 0	Ф 2 0 24 7 240	# 2 0 0 25 000
Solid Waste Serv. Fee-Real Estate Taxes	SR.0000.01001.06.	\$ 38,820,290	\$ 39,047,348	\$ 39,347,340	\$ 38,035,009
Approp Fund Balance General	SR.0000.01002.09.	\$ -	\$ -	\$ -	\$ -
Fed. EPA Clean Air Act Fee-RE Taxes	SR.0000.01003.06.	\$ 3,636,440	\$ 3,670,850	\$ 3,590,950	\$ 3,231,700
Appropriated Reserves-General	SR.0000.01004.09.	\$ -	\$ -	\$ 500,000	\$ -
Misc. Revenue-General	SR.0000.01724.09.	\$ 4,481	\$ 8,510	\$ 5,273	\$ -
Interest Earnings-DEC	SR.0000.02401.03.	\$ 108,994	\$ 91,494	\$ 61,363	\$ 47,000
Health InsEmployee Contrib DEC	SR.0000.02682.09.	\$ 576	\$ 2,749	\$ 2,982	\$ 3,000
Refund-Prior Year-General	SR.0000.02701.09.	\$ -	\$ -	\$ -	\$ -
Gifts & Donations DEC	SR.0000.02705.03.	\$ -	\$ 2,300	\$ 3,114	\$ -
Misc. Income-General	SR.0000.02770.09.	\$ 44,067	\$ 500,000	\$ -	\$ 500,000
STOP Program-NYS-General	SR.0000.03001.09.	\$ 1,559	\$ 112,544	\$ -	\$ -
Waste Reduction/Recycling Prog General	SR.0000.03002.09.	\$ -	\$ -	\$ -	\$ -
Reimb. From FEMA-Fed-General	SR.0000.04510.09.	\$ 95,001	\$ 467	\$ -	\$ -
Total Revenues		\$ 42,711,408	\$ 43,436,263	\$ 43,511,021	\$ 41,816,709
SR Fund Expenses					
SR District	SR 8160	42,316,143	\$ 42,837,419	42,983,111	41,176,265
SR Employee Benefits	SR9010	291,750	\$ 422,500	455,650	504,150
SR Interfund Transfer	SR9510	99,896	\$ 75,731	84,686	133,494
Total Expenses		\$ 42,707,789	\$ 43,335,650	\$ 43,523,447	\$ 41,813,909

	Fund/	2012	2013	2014	2015
Authorized Full Time Positions	Division	Actual	Actual	Actual	Actual
Administration	A 8160	5	5	6	6
Animal Shelter	A 3510	19	17	17	17
Bay Bottom Leasing Program	A 7231	4	0	0	0
Hauppauge Waste Disposal	A 8162	10	10	10	10
Sonia Road Landfill	A 8169	0	0	0	0
Mac Arthur Composting	A 8170	15	14	15	15
Sayville WRAP	A 8172	25	25	26	26
Clean Water Vessel	A 8200	0	0	0	0
SR District	SR 8160	13	13	13	13
Department Total		91	84	87	87

Departmental Mission:

The Town of Islip's Labor Relations and Personnel Department is responsible for all recruitment and hiring, negotiating labor contracts, management of the payroll process for all town employees, (which can range from 950 to 1,500 employees depending upon the season), and the administration of a comprehensive Employee Benefits Program including medical and dental insurance, voluntary insurance as well as processing requests for Family Medical Leave (FMLA).

In addition to regular hiring, the summer hiring of 500-600 seasonal employees each year and on-boarding of all new employees, the Labor Relations and Personnel Department handles the tracking and approval of requisitions for all new employees, canvassing civil service lists, scheduling interviews, and documentation management. It is also responsible for assuring compliance with Civil Service regulations, making certain all candidates meet qualifications, submit appropriate documentation to Civil Service and prepare 211 waivers as required.

Managing the labor relations process is another responsibility of this department and involves regular communication with union representatives (UPSEU and Teamsters Local 237), the negotiation of five labor contracts, management of the grievance process and administration of the employee disciplinary process including progressive discipline, Section 75 hearings and Section 76 appeals.

The management of employee safety programs is another priority of the Labor Relations and Personnel Department and involves random drug and alcohol screenings in compliance with DOT regulations, worksite safety inspections, driver safety training as well as the management of the town's AED program. This department also ensures employees receive proper CPR and AED training and workforce violence training.

In addition, this office addresses concerns and complaints from employees, handles claims for Worker's Compensation including the oversight of the Third Party Administrator (TPA), oversight of the appeal process, represents the town at hearings, and manages the daily sign-in process and weekly training program for injured employees. It also processes claims for retirement benefits, conducts exit interviews, processes medical benefits and the payment of Medicare reimbursements, and handles the invoicing of retirees' spouses for medical payments. In addition, this office handles the management of the employee uniform program, the contractually required safety shoe program, the rental/purchasing of employee uniforms as well as addressing unemployment matters by responding to filings and representing the town at hearings.

Legal Authority:

The Town of Islip's Labor Relations and Personnel Department derives authority from Section 47C-5(D) (1) of the Town of Islip Code.

2015 Achievements:

- Began the installation of new Springbrook Payroll and Human Resources system to replace existing payroll system to be operational in the Fall of 2015.
- Hired 594 Summer employees in support of our Summer programs in Parks Recreation and Cultural Affairs.
- Managed and audited the payroll process for up to 1,537 employees at the peak and 949 employees at the low point during the year.
- Successfully resolved audit issues with the New York State Public Employees Safety and Health Bureau (PESH), avoiding fines or penalties that would have been imposed upon the Town.

2016 Goals:

- Successful completion of the installation of the Springbrook Payroll system which will be run in parallel to our existing system until we are assured that it is running accurately. At that point we will run the payroll exclusively through the new system
- Successful Completion of 2016 summer hire program.
- Conclude labor negotiations with the IAFF regarding the contract for the Airport Fire Rescue Personnel.
- Conclusion of the negotiation process with UPSEU for the contract that expires on December 31, 2015.



MAC ARTHUR AIRPORT

Robert Schaefer, Commisioner

Departmental Mission:

The Town of Islip's Department of Aviation has six divisions. Administration, Operations, Fire Rescue, Law Enforcement, Custodial and Maintenance divisions are responsible for providing the traveling public with a safe, secure, clean environment leading to a superior customer experience. The staff works diligently to hone an efficient operation while also working to limit spending where possible.

Legal Authority:

The Town of Islip's Long Island MacArthur Airport derives authority from Section/Chapter 3A of the Town of Islip Code.

Operational Workload:

The responsibilities of the Town of Islip staffing at MacArthur Airport extend over more than 1,300 acres and include not only the Main Terminal, but also the airfield with four active runways, that handles commercial, general aviation and military aircraft. MacArthur Airport accommodated 116,534 aircraft operations in 2014 with the bulk coming from general aviation (97,584). The commercial component included as many as four airlines at its peak. There was a decrease in passenger traffic from 2013 for a number of reasons, including not only the loss of service from Allegiant Air and PenAir (totaling three flights per week), due to an extreme winter during which USAirways Express and Southwest Airlines experienced numerous cancellations throughout their systems due to weather on the East Coast. It's important to note that despite commercial cancellations during snowstorms, the Airport staff remains on site for snow removal operations to keep the airfield open for our partners in the general aviation business.

Growth in 2015:

For the first time in nearly a decade, MacArthur Airport is on target to post a profit. Financial losses have been incurred due to large-scale changes in the aviation industry, including mergers and decreases in fleet sizes. In an effort to bring the Airport up to the same level as other commercial facilities in the tri-state area, management has increased rates and charges in a number of areas and brought in revenue by renting out parking spaces in a vacant parking lot (Lot 10) to Sayville Ford and Enterprise Rent-A-Car among others. Lot 10 has also been rented out for car shows and craft fairs. The Airport has generated revenue from numerous television, movie and photo shoots.

The Commissioner has continued his on-going outreach in the local community, helping raise not only awareness, but also support for the Airport. In early 2015, he brought together the hotel community, which is now working on becoming a single, unified group we hope can provide valuable details on where their guests come from. The idea behind building this consortium lies in the fact that the Airport and hospitality/tourism groups can have an overlap in customer base. And the more information the Airport has, the easier it is to sell commercial airlines on Long Island. The outreach has grown quickly from five represented organizations in the spring to more than two dozen currently, across multiple franchises. Participation on the Long Island MacArthur Airport Task Force formed in April of 2015, comprised of business leaders committed to helping Long Island MacArthur Airport (LIMA) grow, has already begun to deliver positive results. The LIMA Task Force has also reached out to the Hauppauge Industrial Association (HIA), which has agreed to send a survey to its 800 companies and their employees.

The Airport will continue to take part in trade shows and other ventures where we can collect business customer data and get the word out about the only commercial airline facility on Long Island. To date in 2015, advertising has been created in-house for use at the Jones Beach Summer Concert Series, Newsday and its sister publications, the Eisenhower Park Summer Concert Series, the NY Islanders final season at the Nassau Coliseum and Game Day programs for the NY Mets and NY Jets.

Improvements for 2016:

As MacArthur Airport turns the corner and begins to see a profit, an even stronger financial position is currently forecasted for 2016. Management is going to increase its commercial landing fees and continue to solicit airlines, both domestic and foreign, in a quest to provide more service for the traveling public. In terms of available seats, Southwest has forecast 4,758 departures with a total of 680,394 available seats in 2016, while USAirways Express forecasts 1,460 departures with 54,020 available seats. This year's projected total of 734,414 available seats is well above the official 2014 total of 646,171 enplanements as recorded by the FAA. Even a minimal improvement in winter weather, would give the passenger totals a significant boost. While it's an unreasonable expectation to fill every available seat, at the current passenger load of approximately 90% (660,972), that still puts the Airport on pace for passenger growth.

The financial plans include a new rate structure for commercial landing fees and terminal space rental, as well as a new use for Parking Lot 10. Commercial airlines are currently being charged \$2.75 per 1,000 lbs of Maximum Takeoff Weight (MTOW). On January 1, 2016, that charge will increase by 22.2% to \$3.36. While fees for exclusive space rental (\$29.83/sf) will remain unchanged in 2016, the baggage claim and ticketing fees will be raised 104.8% from \$1.49 to \$2.97 on Jan. 1, and the West Concourse fee (currently \$0.20/pax) will increase to \$1.98/pax. These increases will keep our fees in line with industry standards.

The centerpiece for bringing international air service on board lies in the construction of a Federal Inspection Services (FIS) Facility at an estimated cost of \$10 million. While the selection on a firm for the design is almost complete, Airport Management is exploring several avenues to fund the construction phase of the project. The plan is to secure monies from not only the FAA through the Passenger Facility Charge (PFC) program, but also through the Empire State Development Grant program and possibly New York State's Aviation Grant Program. Suffolk County has included one million dollars in their 2016 operating budget for the Federal Inspection Services (FIS) facility. Also, it was recently announced that Islip's FIS project was ranked very high by the Long Island Regional Economic Development Council and has been recommended to the Governor for funding.

Rather than hold events in a 17-acre, 2,000 car parking lot, the Airport is working on contacting local car dealerships to gauge interest in renting space on a per-acre basis beginning at the end of 2015. This would help generate a much bigger revenue stream for the unused space and require minimum oversight and manpower hours as compared to the regular events currently taking place.

Potential land sales in 2016 also stand to increase revenue—at least in the short term—for MacArthur Airport. A number of properties owned by the Airport are scheduled to be put up for sale, and there are several other parcels under consideration to be rented under long-term land leases.

Retirements and a change to the Airport's Index by the Federal Aviation Administration, driven by Southwest's operation of new, larger 737-800 aircraft, has forced Airport management to keep an eye on personnel counts. To that end, we are requesting 15 new hires (Seven maintenance, five fire rescue and three custodial). An aging fleet of both Maintenance and Firefighting vehicles requires more attention and money to be maintained in a ready state, and that will continue to be the case in 2016.

While the Airport has requested funding for several new law enforcement and fire rescue vehicles through the FAA's PFC program, regulations have been tightened, and these appear to no longer be eligible. It is worth noting, however, that several pieces of snow removal equipment are slated to come on board through the PFC program in 2016, replacing those that are end of life.

Kerry Bassett, Commissioner

Departmental Mission:

The Town of Islip Department of Parks, Recreation and Cultural Affairs mission statement is to "is to empower, build, and sustain culturally vibrant communities in the Town of Islip's by connecting them to the people, places, and points of pride that define them.

Legal Authority:

The Town of Islip Department of Parks derives authority from Section Chapters 36-1 to 37-67 of the Town of Islip Code of Town Law, the Suffolk County Tax Act and the New York State Real Property Tax Law.

Operating Environment:

The Department of Parks, Recreation and Cultural Affairs is responsible for providing a diverse set of services for the residents of Islip. These services come via a wide variety of programs, classes, concerts and similar publicly accessible entertainment options. The Department maintains, cares for and staffs over 106 Town parks; ranging from small memorials to regional park facilities such as Hidden Pond Park and the Bay Shore Marina. These facilities include marinas, launch ramps, community pocket parks, regional destination parks, recreation centers, senior centers, comprehensive ball field complexes, ocean beaches, bay beaches, pools, rifle range, nature center and similar recreational facilities.

The 140 full-time Departmental personnel are broken into 13 divisions: Administration, Sports and Aquatics, Cultural Affairs, Special Events, Gull Haven Golf Course, Brentwood Country Club, Holbrook Country Club, Ground Maintenance, Parks Maintenance, Marinas and Docks Maintenance, Recreation and Recreation Centers, Senior Citizen Staff and Drivers, and Senior Citizen Centers. These divisions develop and oversee programs, care for the parks, and bring high quality services to the public. Constant collaboration among the divisions ensures the best use of Town resources.

An additional 600 part-time, seasonal or summer personnel staff seven divisions: Pool Operations, Beaches, Aquatic Programs, Atlantique Marina, Rifle Range, Summer Youth Program, and Residential Repair. Finally, the Department is responsible for administering personnel for a special taxing district providing lifeguard coverage to ocean beaches.

In total, the Department is responsible for the oversight of 27 budgeted divisions, and in excess of 400 separate budget lines.

Workload Indicators:

On a yearly basis, the Department is responsible for handling the following trackable:

- Process all marina permits, including boat mooring, Launch Ramp, and Atlantique permits.
- Permit athletic fields at over 30 facilities to 34 youth groups, 4 school groups, and 9 adult leagues.
- Administer contracts for 6 concessionaire agreements at various Town facilities.
- Identify and secure vendors for the Islip Apple Festival, Merry on Main Street, and other Town festivals.
- Coordinate and contract with a variety of third-party organizations to provide programming and events ranging from carnivals, to yoga, to youth sports camps.
- Operate Summer Camp, Pre-School and After School Programming.
- Schedule and contract for over 40 trips and shows.
- Assist with snow removal support on Town-owned roadways to DPW during snow events.
- Administer over \$400,000 in grant funding for a variety of Senior programming and services.
- Operate two 18-hole golf courses and one 9-hole golf course.

2015 Achievements:

The Department's 2015 significant achievements include the following:

- Began work on the Town's Master Plan for our Parks.
- Maintained 85+% boat slip rentals.
- Permitted over 225 ballfield time slots.
- 401 Town Hall West Gym rental at 93% capacity for the year.
- Began systematic replacement of playgrounds throughout the Town including the playground at Atlantique destroyed by Super Storm Sandy.
- Contracted for a Carnival Series held on Town grounds, generating enough revenue to fund a summer concert series.
- Continued exploring and entering into agreements for Private-Public partnerships ranging from single classes and camps to operation of Town athletic facilities.
- Began a revamped marketing and advertisement plan for Town golf courses and summer events series.
- Deployed blue collar staff in a more efficient manner throughout the Town.
- Worked with Youth Athletic Leagues to redesign and develop athletic facilities; including the creation of a Lacrosse and Football field at Broadway Avenue Park in Sayville.
- Increased revenue from entry fees at our Beach facilities.
- Worked with Planning to secure necessary permits for several marina and bulkhead maintenance projects.
- Systematically started Town-wide fence replacement program.

- Scheduled 9 athletic camps over 35 sessions, 5 types of summer camps over 61 sessions, 6 Cultural Affairs camps over 9 sessions, and introduced 4 new sessions of alternative summer camp programming.
- Made over 500 household visits through our grant-funded EISEP program providing basic household services to our senior community.
- Served over 65,000 meals through the Town's grant-funded Senior Center and Homebound Meals.
- Service over 250 senior households through our grant funded Residential Repair program.

2016 Goals:

The Department's 2016 goals include the following:

- Upgrade Recreation Department software to include online program registration.
- Revamp ball field scheduling procedures to better offer time slots to all Islip groups.
- Continue to expand camp programs to incorporate new opportunities for our residents.
- Work with IT to finalize development and deployment of internal complaint and work order database system.
- Expand advertising of Town programs, events, trips, etc.
- Standardize Departmental forms and procedures to further enhance efficiency.
- Expand network of private-public partnerships to provide best services for the public.
- Continue to follow through with replacement plan for outdated and failing equipment.
- Develop long-term equipment replacement plan for all affected divisions.
- Increase rentals at 401 Auditorium.
- Maintain number of rounds played at our three golf courses while maintaining high aesthetic standards.
- Increase the number of outings at our golf courses.
- Maintain current 86% rental rate for all Marina slips.
- Expand Senior programming at Senior Centers to further engage our senior population.
- Review and suggest updates to the Town code to reflect needs of the changing community and times.
- Develop overall plan to redesign marina slips to reduce number of vacancies.
- Standardize park signage to create an "Islip Park" effect.
- Continue to responsibly expand our grant-funded programs including congregate and homebound meals, residential repair, and EISEP.
- Continue to refine and improve data collection and analysis.
- Develop a comprehensive plan for a Blue Ways Trail.
- Market picnic opportunities to increase number of picnic grounds rentals.
- Identify and pursue grant opportunities for enhancement and improvement of existing Town parks facilities.



DEPARTMENT OF PLANNING & DEVELOPMENT

Richard Zapolski, P.E., Commissioner

Departmental Mission:

The Town of Islip Department of Planning and Development is responsible for the efficient organization of the built environment within the Town. In order to accomplish this goal, the Department focuses on the following:

- Comprehensive Plan and Long-Range Planning
- Environmental Assessments and Impact Review
- Capital Improvement Programming
- Grant Programming
- Geographic Information Systems (Computer mapping)
- Surveying and Mapping
- Flood Plain Management
- Building Permit Review
- Engineering Review and Contract Administration
- Permit Reviews for:
 - Subdivisions and Road Openings
 - o Planning Board: Special Permits
 - Site Plan Review
 - Town Board: Change of Zone
 - Wetlands and Watercourses
 - Land Clearing
- Zoning Board of Appeals Administration
- Economic Development

Legal Authority:

The Town of Islip Department of Planning and Development derives authority from Section Article 18 of New York State Executive Law; Article 16 of New York State Town Law, Sections 272, 273, 274-a, 274-b, 276, 278, 279, 280, 280-a and 281; Title 19 New York Codes, Rules and Regulations, Parts 1201-1210, 1219-1228, 1240, 1260, 1261 and 1264 of Town Law, the Suffolk County Tax Act and the New York State Real Property Tax Law

Operating Environment:

The Department of Planning and Development is responsible for the review of public and private applications for construction and preservation projects, assuring that the scope and details of the projects follow applicable codes and regulations. Applicable Codes and Regulations include New York State Building and Fire Codes, Town Zoning Codes, the Town's Comprehensive Plan, NYS Town Law, and more.

The Division of Planning administers day-to-day permit processing of applications which require approval from the Planning Board, the Town Board or the Zoning Board of Appeals. Long term, this Division maintains the Town Comprehensive Plan, periodically updating demographics and development trends. Planning Studies, such as the current Local Waterfront Revitalization Study, provide information to the Town Board that allow this Division to update or amend the Comprehensive Plan. This Division also manages and updates the Town GIS System, used by every Town agency.

The Division of Building administers day-to-day processing of applications requiring review for compliance with the State Building and Fire Codes. They also check applications for compliance with our Town Zoning Ordinance, and refer applications to the Planning Division where necessary. Division staff manages the permit intake, plan review and approval, permit issuance, inspection scheduling, and final recording and close-out of the permit by issuance of a Certificate of Occupancy, certifying that the Town asserts to the State that the permitted structure follows the State Code.

The Division of Engineering and Contracts administers the day-to-day processing of site plan applications, assuring the site plans conform to our Town Zoning Regulations, and State and County regulations. In addition, this Division manages contracts for Grant and Capital Improvement Projects, board-up and clean-up resolutions, and other land and waterfront construction projects.

Economic Development and the Zoning Board of Appeals staff are also under the umbrella of this Department, and these two Divisions run fairly independently under the supervision of their managers.

The Division of the Natural Environment is a new Division initiative authorized in 2015 to administer EPA mandates to monitor illicit discharge to surface water from pipe outfalls, yearly MS4 reporting, Flood Plain Management, DEC permitting of dock, dredging and bulkheads, SEQRA Review, and SWPPP Review and Inspection. We expect to staff this Division 4Q 2015 and 2016.

Workload Indicators:

Typically, the health of the Department of Planning and Development (and of the economic conditions) can be measured by the number of applications for Land Development and Construction projects being submitted and processed. A backlog in plans being reviewed by staff, or a backlog or delay in being able to schedule an inspection is often an indicator of an uptick in construction, and in turn a need for additional staffing to lessen the delay in processing applications.

This past year indicated that development is increasing, with a Building Division increase from 4,000 applications to 7,100, including 1,700 applications for solar panel permits.

2014-2015 Achievements:

During this period, the Department of Planning and Development achieved the following:

- Managed a 30% increase in applications since 2010, with a 45% decrease in staff since 2008.
- Processed a record 11,200 applications in 2014. 7,100 in the Division of Building, alone.
- Took in and processed \$500,000 more fees in the projected amount budgeted in 2014.
- Closed 1,000 open pool permits, which had expired and were left incomplete by the applicants.
- Completed a Change of Zone for the first mixed-use project in the Town of Islip—Islip Pines in Sayville.
- Completed the 13-year old SEQRA process for Heartland Town Square in Brentwood.
- Successfully bid the NY Rising Community Redevelopment projects created after Super Storm Sandy.
- Began Hamlet plans with Civic/Chamber leaders to establish the basis for a new and updated Comprehensive Plan.
- Began a Local Waterfront Revitalization Plan for our hamlets of Sayville, West Sayville and Bayport.
- Completed a Sewer Feasibility Study for the Town's Southeast Hamlets.
- Coordinated with Brookhaven on the development plans for the Ronkonkoma HUB Project.
- Coordinated with the Long Island Railroad regarding the double-track project to Ronkonkoma.
- Coordinated with Suffolk County regarding the Fire Island to Moriches Inlet Dune Restoration Project.
- Upgraded our 10-year-old GIS software and survey equipment.
- Filled 10 of 15 vacant positions in Building, Engineering and Planning.
- Started Pilot Program, whereby the office is open one evening per week to issue Permits, and enhanced parking is provided for the public doing business in the Building Department.

2016 Goals:

The Department's 2016 goals include the following:

- To work with our Business Advisory Committee to improve the efficiencies of permit processing.
- To include additional Hamlets in our Hamlet Studies.
- To research Grant funding for a new Comprehensive Plan.
- To complete the Change of Zone for Heartland Town Square.
- To expand the Building Division into the space occupied by Engineering, and locate Engineering into a new space.
- To develop and staff the Division of the Natural Environment.
- To develop and fully staff the Grants and Capital Improvement Projects Section.
- To further refine the Town Zoning Code to facilitate residential and commercial applications.

- To create electronic application forms which facilitate the permitting process for both applicants and staff.
- Continue to close open and expired permits in the Building Division.
- Hire and train staff prior to the development of both Islip Pines and Heartland Town Square projects.

Performance Measures:

The performance measures that will be used to measure progress towards departmental goals are as follows:

- Monitor the number of applications being processed, and fees collected.
- Monitor the time applications spend in the approval process.
- Track Pre-Application Meetings formally.
- See that staff positions are filled for Grants, Environmental, Building, Engineering and Planning prior to the permitting applications for both the Islip Pines and Heartland Town Square projects.



DEPARTMENT OF PUBLIC SAFETY ENFORCEMENT

Department Mission:

The mission of Department of Public Safety Enforcement is to maintain a safe environment for the residents, business owners, visitors and employees of the Town of Islip by protecting life and property, by providing security at Town facilities and on the waterways, and by ensuring compliance with the Islip Town Code and the laws of New York State.

Legal Authority:

Chapter 40B of the Code of the Town of Islip, entitled "Department of Public Safety Enforcement", was adopted by the Town Board of the Town of Islip on April 14, 2009 upon approval of local law number 3-2009. The Department was further developed by the creation of the Division of Fire Prevention (formerly a bureau of the Division of Code Enforcement). The Division of Fire Prevention was created upon the adoption of Chapter 19 of the Code of the Town of Islip, entitled "Fire Prevention", which was passed by the Town Board of the Town of Islip on April 23, 2013 upon the approval of local law number 8-201.

Operating Environment:

The Department of Public Safety Enforcement functions under the management of a Commissioner, a Chief Deputy Commissioner, and a Deputy Commissioner. The Department is comprised of the following divisions and bureaus:

- Division of Code Enforcement
- Division of Fire Prevention
- Bureau of Hazardous Materials
- Division of Public Safety
- Division of Harbor and Marine Safety
- Traffic Violations Bureau
- Division of Emergency Management

The <u>Division of Code Enforcement</u> is responsible for the enforcement of the Code of the Town of Islip and other applicable local and state laws involving residential properties. The Division of Code Enforcement conducts investigations and inspections of residential and undeveloped properties in response to constituent complaints. Complaints are received through the Central Complaint hotline, public Town of Islip meetings, Islip Town Fire Chiefs' Meetings, and Suffolk County Police Department community precinct meetings. Common complaints include illegal apartments and rentals, property maintenance issues, and unlawful (unpermitted) construction.

The Division of Code Enforcement assists the Office of the Town Attorney in investigations and by the service of criminal summonses along with other legal documents. The Division administrates the Sign Ordinance by reviewing, issuing, and approving Sign Permits. Rental Occupancy Permits for residential structures (single and two-family dwellings) are also administered by the Division of Code Enforcement.

The <u>Division of Fire Prevention</u> is responsible for the enforcement of the Code of the Town of Islip and other applicable local and New York State laws related to commercial properties. The Division conducts routine fire safety and complaint-based inspections of commercial structures as well as multiple-dwelling structures and reviews all applications for Hazardous Materials Storage and Use Permits, Public Assembly Permits and Multiple-Dwelling Permits.

Fire Marshals from this Division are routinely dispatched to assist local fire departments and Suffolk County Police Department's Arson Squad with the investigation of the origin and cause of fires occurring within the Town.

The Division of Fire Prevention reviews site plans for all new commercial construction in the Town of Islip to ensure fire department access and adequate water supply, and reviews all new construction plans for compliance with fire code requirements. The Division is also responsible for the review of fire protection of fire protection plans and the issuance of permit for same.

This Division assists the Department of Planning & Development's Building Division by conducting final building inspections to ensure all fire codes are met prior to issuing certificates of occupancy and by preparing fire damage reports.

The <u>Hazardous Materials Bureau</u> provides assistance in hazardous materials emergencies and responds to any incident involving a hazardous materials release or leak which threatens lives, property, and/or the environment.

The Hazardous Materials Bureau provides on-scene technical assistance at hazmat emergencies to fire departments, emergency medical service agencies, and law enforcement agencies and maintains a fully-equipped Type II hazardous materials response team available for large-scale incidents. The Bureau conducts basic and advanced hazardous materials and weapons of mass destruction training, reviews and evaluates local hazardous materials response plans, and assists with equipment calibration and maintenance. The Bureau works with and trains local responders and industry to help ensure local communities are prepared to properly respond to a hazardous materials incident and create a safer community.

The Hazardous Materials Bureau also ensures that parties responsible for incidents are billed for the cost of mitigation and that the Town of Islip is compensated for the allowable expenses.

The <u>Division of Public Safety</u> provides law enforcement and security at over 300 municipal properties, including Town of Islip buildings, parks, and beaches. All Town of Islip Park Rangers are sworn New York State Peace Officers pursuant to 2.10(9) of the New York State Criminal Procedure Law and are graduates of either the Suffolk County Police Academy or the Suffolk County Sheriff's Academy.

Day-to-day operations within this Division include:

- Patrolling and staffing posts within the various town municipal properties, including buildings, parks, beaches, docks and marinas;
- Enforcing Town, County and New York State laws through the issuance of appearance tickets and conducting summary arrests;
- Coordinating with all law enforcement agencies that operate within the Town;
- Through the 24-Hour Dispatch Center, maintaining communication with and dispatching Park Rangers, Harbor Police, Fire Marshals, Code Enforcement Investigators and Town Animal Control Officers;
- Remotely monitoring closed-circuit security cameras located at Town facilities.

Additional duties include:

- Recovering abandoned vehicles and boats from Town streets;
- Managing the Town impound yard;
- Coordinating auctions of abandoned vehicles and town surplus vehicles;
- Enforcing town code related to the licensing and regulation of taxi and tow truck companies and operators.

The <u>Division of Harbor and Marine Safety</u> is tasked with creating a safe and secure environment for residents and visitors on the waterways and at more than forty (40) Town docks and marinas. All Town Harbormasters are sworn New York State Peace Officers pursuant to 2.10(19) of the New York State Criminal Procedure Law and are graduates of either the Suffolk County Police Academy or the Suffolk County Sheriff's Academy. The Division assists boaters in distress and conducts boat safety inspections. The Division also patrols Town of Islip waterways to ensure compliance to the Islip Town Code and New York State laws.

The <u>Traffic Violations Bureau</u> processes parking and traffic summonses for all violations of the Town of Islip Traffic Code and for violations of the New York State Vehicle & Traffic Law issued by Town of Islip personnel. This Bureau assists the Office of the Town Attorney by scheduling conferences between respondents and Assistant Town Attorneys. The Bureau also schedules and assists in the conduct of proceeding before Hearing Officers.

The <u>Division of Emergency Management</u> coordinates the Town's response to natural and man-made hazards that affect the safety, lives and property of constituents within the Town of Islip. The Division manages the Emergency Operations Center along with all-hazard emergency preparedness, response, recovery and mitigation. Emergency

Management helps ensure that essential functions are performed by the various departments of the Town of Islip during an incident and works with all departments to identify risks and damage. The Division utilizes an all-hazards approach that is consistent with components of the National Incident Management System (NIMS). The Division files claims and grant applications to recover the costs associated with the repair or replacement of equipment and facilities and the mitigation of risks.

2015 Achievements:

(Accomplishments reflect the previous 12 months – August 31, 2014 to August 31, 2015) The Department of Public Safety Enforcement's achievements over the past twelve months include:

- The Department of Public Safety Enforcement completed the restoration of Division of Code Enforcement and Division of Fire Prevention Central Complaint intake process to the Department of Public Safety Enforcement;
- The Divisions of Code Enforcement, Fire Prevention and Harbor and Marine Safety & Public Safety upgraded all mobile computer technology to Panasonic Tough book CF-53 laptops operating Windows 7;
- The Division of Code Enforcement maintained 100% compliance with New York State Code Enforcement Official training requirement;
- The Division of Code Enforcement instituted daily turn-out meetings in which supervisory staff meet with the entire group of enforcement agents to discuss topics, provide direction, and answer questions;
- The Division of Code Enforcement implemented the Principal Investigator title and provisionally promoted a Senior Investigator into the position. The focus tasks of this position include the coordination of training as well as equipment maintenance and tracking;
- The Division of Code Enforcement initiated the prosecution of more code violations (in the form of appearance tickets served and delinquency proceedings filed) than ever before, contributing to District Court fine revenue of approximately \$1,300,000.00;
- The Division of Code Enforcement investigated 3,265 complaints of Islip Town Code violations;
- The Division of Code Enforcement receipted \$598,478.22 in fees for Violation Search Reports, Rental Occupancy Permits, and Sign Permits;
- The Division of Code Enforcement participated in Town of Islip emergency operations, including the staging of Town Investigators in strategic areas throughout the Town of Islip during major snow events and exclusively conducting preliminary damage assessments of residences for approximately 21 days following the historic rain and flood event that occurred on August 13, 2014;
- The Division of Fire Prevention instituted an expedited permit review process which assists the construction industry by reducing the time required to issue permits from 4-6 weeks to 72 hours;
- The Division of Fire Prevention created a "Vacant and Abandoned

- Investigation/Evaluation" procedure to assist banks and mortgage companies in expediting foreclosures on vacant and abandoned properties;
- The Division of Fire Prevention has continued to work on inspecting commercial structures as per the New York State law mandate. In 2014, Fire Marshals inspected 146 properties, and in 2015 Fire Marshals inspected 244 properties in addition to properties that inspected for use permits;
- The Division of Fire Prevention has continued to conduct office training in an effort to ensure consistent, proficient, and efficient inspections;
- The Division of Fire Prevention conducted training of local fire departments;
- The Division of Fire Prevention conducted approximately 750 storm damage inspections after the August 2015 flooding event;
- The Division of Fire Prevention handled 621 fire department requests for response;
- The Division of Fire Prevention provided Fire Safety details at all Town Board meetings, Zoning Board of Appeals meetings, and Planning Board meetings (approximately 100 hours);
- The Division of Fire Prevention completed 408 hours of required in-service training for all Town of Islip Fire Marshals;
- The Division of Fire Prevention filled 5 of the 6 new Fire Marshal positions, awaiting the results of the civil service exams;
- The Bureau of Hazardous Materials implemented a "bill-back system" to recoup the
 cost expenditures of time and materials by the Town of Islip Hazmat team in the
 mitigation of hazardous materials spills and leaks from responsible parties;
- The Bureau of Hazardous Materials partnered with Suffolk County Fire, Rescue and Emergency Services to receive monetary grants for necessary equipment;
- The Bureau of Hazardous Materials increased the staffing level of the Town of Islip Hazmat Team to 37 members;
- The Bureau of Hazardous Materials provided the training in accordance with National Fire Prevention Association guidelines for all Hazmat Team members;
- The Bureau of Hazardous Materials updated hazardous materials equipment on the Hazmat Trucks;
- The Bureau of Hazardous Materials responded to several Town of Islip facilities and mitigated large spills at minimum cost to the Town and allowing little to no environmental impact. For example, the Hazmat Team responded to Byron Lake Park for a large spill of hydraulic fluid. The Team mitigated the spill, cleaned the scene, and prevented any environmental contamination;
- The Bureau of Hazardous Materials assisted Islip Township with a hazmat incident in a populated commercial area during lunch time. The chemical was unknown to the local fire department. At their request, the Town of Islip Hazmat Team responded. The Hazmat Team had the situation under control and mitigated in less than an hour, opening the area up for businesses to continue their operations;
- The Hazardous Materials Bureau assisted Smithtown Township with a chemical suicide at the old Kings Park Psychiatric Center. The Kings Park Fire Department did not know how to proceed with handling two victims inside a car. The Town of Islip Hazmat team

prepared an action plan for the scenario along with Suffolk County Police Emergency Services Unit, the Suffolk County Police Department Homicide Squad, the Suffolk County Medical Examiner's Office and the Smithtown Fire Marshal's Office. The Town of Islip Hazmat Team was tasked with stabilizing the chemicals inside the vehicle with the bodies in the car, obtaining what product was in the car, and decontaminating the deceased for transport to the Medical Examiner's office. The whole incident was mitigated through the Town of Islip Hazmat team with no injuries or further occurrences;

- The Bureau of Hazardous Materials continues to develop a good working relationship
 with the Suffolk County Police Department as well as New York State Department of
 Environmental Conservations and U.S. Coast Guard. After responding to a fuel spill at
 Atlantique Marina, representatives of the D.E.C. and the Coast Guard noted how
 impressed they were by the proactive measures taken by the Town of Islip Hazmat
 Team in the mitigation of the incident;
- The Division of Public Safety provided in excess of 3,500 hours of security for Islip Town Hall, Brookwood Hall, and the Office of Tax Receiver;
- The Division of Public Safety impounded 467 vehicles or boats;
- The Division of Public Safety recovered approximately \$200,000 in revenue through abandoned vehicle auctions;
- The Division of Public Safety responded to 467 aided cases (i.e., someone requiring medical assistance) on Town of Islip property;
- The Division of Public Safety issued 14,573 parking summonses;
- The Division of Public Safety effected 29 Arrests;
- The Division of Public Safety issued 113 appearance tickets;
- The Division of Public Safety responded to numerous calls for service, including the following:
 - Burglar alarms at Town of Islip buildings- 459
 - o Fire alarms at Town of Islip buildings 25
 - o Assisting disabled motorists 26
 - o Escorts of Town of Islip personnel 27
 - Assisting with residential lockouts 38
 - Noise complaints 72
 - o Parking complaints 324
 - o Assisting Suffolk County Police Department with vehicle impounds–107;
- The Division of Harbor and Marine Safety responded to more than 2,000 calls for service;
- The Division of Harbor and Marine Safety effected 21 arrests;
- The Division of Harbor and Marine Safety issued 3,262 summonses;
- The Division of Harbor and Marine Safety underwent a vigorous training regimen including law enforcement operations, maritime law, vessel operations, boating while intoxicated investigation and field sobriety testing, the use of NARCAN, firearms requalification, as well as C.P.R. and standard first aid;

- The Division of Harbor and Marine Safety effected several water rescues, including an the rescue of an adult and child after a sailboat overturned in the East Islip Marina and the assistance provided to an adult kayaker caught in heavy surf;
- The Division of Harbor and Marine Safety assisted numerous boat owners when they were taking on water or required a tow;
- The Division of Emergency Management activated and staffed the Emergency Operations Center 12 separate occasions for winter storms;
- The Division of Emergency Management facilitated 4 major table top training exercises with other local and State agencies:
 - o 11/13/14 Winter Storm
 - o 12/10/14 Hazardous Materials/Oil Spill
 - o 2/19/15 Active Shooter
 - o 8/5/15 Multi-Agency Flood Response
- The Division of Emergency Management closed out 34 Superstorm Sandy projects and submitted requests for \$3,293,027.74 in reimbursement (this amount represents the remaining federal cost share of the aforesaid projects);
- The Division of Emergency Management generated \$1,185,214.92 in federal cost share reimbursements related to Superstorm Sandy;
- The Division of Emergency Management provided the N.Y.S. Governor's Office of Storm Recovery with documentation requesting \$1,350,662.91 in reimbursement;
- The Division of Emergency Management completed the Town of Islip Annex of the Suffolk County Debris Management Action Plan;
- The Traffic Violations Bureau eliminated the backlog of summonses, whereupon persons are notified of a scheduled conference within 1 month of submitting a "not guilty" plea.
- The Traffic Violations Bureau collected \$1,292,990.00 in fines as follows:
 - o \$1,234,573.00 by mail;
 - o \$58,417.00 at conferences/hearings.

2016 Goals:

The Department of Public Safety Enforcement's goals for the next twelve months include:

- The Division of Code Enforcement seeks to fill necessary open budgeted staff positions
 and intends to utilize those resources to further specialize the investigative staff into
 separate bureaus allowing for more efficient and effective complaint response.
 - o Open positions (existing in budget)
 - 3 Town Investigators
 - 1 Senior Investigator
 - 1 clerk/typist
- The Division of Code Enforcement will seek to develop specialized investigative units, in addition to the Post-Prosecution and Sign Units, including:
 - Housing
 - o Quality of Life complaints

- Building/pool permit enforcement
- The Division of Code Enforcement seeks to establish a Divisional Manual for both enforcement staff and the administrative functions, including for the Housing Bureau, Violation Search reporting, and Central Complaint intake
- The Division of Code Enforcement seeks to improve divisional training and maintain compliance with New York State requirements for Code Enforcement Official certification for 100% of the staff. Additional training goals include the creation of standardized orientation for new enforcement agents and clerical staff and the development of routine monthly training for the Division of Code Enforcement staff on a variety of topics including seasonal conditions training, technology use, and emergency preparedness.
- The Division of Code Enforcement seeks to obtain portable radio equipment for divisional enforcement staff;
- The Division of Fire Prevention seeks to fill necessary open positions, including promoting a Fire Marshal I to Fire Marshal II to assist with supervisory responsibilities;
- The Division of Fire Prevention, through the further training of existing personnel and additional hire, seeks to increase the Division's ability to conduct inspections of properties required by the mandates of New York State law;
- The Division of Fire Prevention seeks to continue to work the Department of Information Technology to further refine databases and thus making them more functional;
- The Division of Fire Prevention seeks to continue and expand the development of the Hazardous Materials Database, including sharing access with local fire departments;
- The Bureau of Hazardous Materials seeks to continue the development of the Bill-Back System and a achieve a 100% recoupment rate;
- The Bureau of Hazardous Materials seeks to replace Hazmat 11 (a support truck) for a vehicle which can help accommodate a more rapid response and transport hazardous chemicals safely for disposal;
- The Bureau of Hazardous Materials seeks to have all Hazmat Team members certified as Hazmat Technicians;
- The Bureau of Hazardous Materials seeks to have a minimum of 10 Members certified as Hazmat Advanced Technicians;
- The Bureau of Hazardous Materials seeks to have 2 Members certified in Chemistry for First Responders;
- The Bureau of Hazardous Materials seeks to train local fire departments to assist with hazmat incidents and thus reduce Department overtime costs;
- The Bureau of Hazardous Materials seeks to train town employees at locations that have hazardous materials on how to initially mitigate leaks or spills to prevent costly clean-up expenses;
- The Division of Public Safety seeks to fill vacant positions to more effectively patrol Town of Islip property and reduce Department overtime expenses;
- The Division of Public Safety seeks to assist the Town of Islip in the expansion of the Parking Management Program;

- The Division of Public Safety seeks to continue to expand training opportunities for Division personnel;
- The Division of Harbor and Marine Safety seeks to expand patrols on the Great South Bay and at each dock and marina to maintain a safe environment for Town of Islip constituents;
- The Division of Harbor and Marine Safety seeks to continue to train, exercise and test its capabilities to include boat operations, water rescue operations, arrest procedures, as well as summons and report writing;
- The Division of Harbor and Marine Safety seeks to provide maintenance for the facilities and equipment in order to be fully operational for the next boating season;
- The Division of Emergency Management shall remain ready to respond to and recover from any and all disasters, natural or man-made;
- The Division of Emergency Management shall continue to work with New York State and Federal agencies to seek remaining eligible reimbursements related to Superstorm Sandy;
- The Division of Emergency Management shall maintain and update various emergency response plans, including the Hazard Mitigation Plan and the Debris Management Plan;
- The Division of Emergency Management seeks to develop a comprehensive all-hazards emergency management plan;
- The Division of Emergency Management seeks to facilitate new plans and exercises with other Town of Islip departments and outside agencies;
- The Division of Emergency Management shall seek the receipt of \$2,696,775.56 in remaining available funds in regards to Superstorm Sandy;
- The Traffic Violations Bureau seeks to increase its workspace and storage space with an anticipated relocation to 40 Nassau Avenue;
- The Traffic Violations Bureau intends to formulate procedures to facilitate a better exchange of information with other Town of Islip departments and outside agencies;
- The Traffic Violations Bureau seeks to continue to schedule conferences and hearings in a timely manner.

Performance Measures

(The information provided represents 9/1/14 through 8/31/15.)

Complaints Received	Complaints Investigated	Complaints Satisfied	Appearance Tickets Issued
3944	3265	3252	4614
Fine Revenue	Permits Issued	Permit Fees	
\$1,305,288.00	1713	\$598,478.00	
vision of Fire Prevention			
Permits Issued	Permit Fees	Issued	Fire Department Responses
1456	\$638,615.00	422	621
Violations Issued	Violations Satisfied		
4249	2656		
ureau of Hazardous Materi	ials		
Team Members	Activations	Cost Recovery	
37	157	30%	
vision of Public Safety			
		Appearance Tickets	
Calls for Service	Parking Violations Issued	Served	Arrests
1078	14573	113	29
Impounds	Auction Revenue		
467	\$200,000.00		
ivision of Harbor & Marine	Safety		
		Appearance Tickets	
Calls for Service	Parking Violations Issued	Served	Arrests
2000	3204	58	21
ureau of Traffic Violations			
		Collected via	
Total Fines Collected	Collected via Mail	Hearing/Conference	Violations Processed
\$1,292,990.00	\$1,234,573.00	\$58,417.00	19002
ision of Emergency Management		Superstorm Sandy Recovery	
EOC Activations	Major Exercises	Projects Closed	Federal Reimbursement Submit
12	4	34	\$3,293,027.00
		Federal Cost Share	NYS Office of Storm Recovery
		Reimbursement	Reimbursement Submitted
		\$1,185,215.00	\$1,350,663.00



DEPARTMENT OF PUBLIC WORKS

Thomas Owens, Commissioner

BUILDING & TOWN INFRASTRUCTURE

Departmental Mission:

This Division is a multi-functional department whose mission is to provide maintenance services and Capital Improvements for 58 Town owned facilities and properties. This Division is also responsible for the maintenance and repair of town-owned buildings, which includes Town Hall.

Operating Environment:

Our Building division is responsible for the routine maintenance, building repairs, custodial services and Capital Projects for all Town owned facilities and properties.

2015 Achievements:

The Department of General Services continues to meet the challenges of an ever-changing work environment. All divisions strive diligently to conserve resources, streamline workflow procedures, and improve constituent-employee relations.

Legal Authority:

The Town of Islip Department of Parks derives authority from Chapters 41 of the Town of Islip Code of Town Law, the Suffolk County Tax Act and the New York State Real Property Tax Law.

2016 Goals:

The Department's 2016 goals include the following:

- To solve many of the outstanding drainage issues in the Town of Islip
- To develop a long term Paving Plan to protect our infrastructure in the Town of Islip
- To update our facilities to create a more productive environment for our employees, including and not limited to energy saving measures.

TRAFFIC SAFETY DIVISION

Departmental Mission:

This division oversees the maintenance and repair of traffic control signs, parking signs, pavement markings, street name signs, street lights and traffic signals. This division also oversees all traffic studies and makes recommendations as needed to ensure the safety of pedestrian and vehicular traffic.

Operating Environment:

Traffic Safety: The Traffic Safety Division currently responds to issues raised by town residents regarding traffic and traffic safety. Resolutions of these issues require traffic studies, field investigations and design. Traffic studies are performed to improve vehicle and pedestrian safety. Typically the studies include a review of accident data, collection of vehicle speed, volume and classification data and a field investigation of existing signs and pavement markings. The purpose of the traffic study is to improve safety. This is accomplished by making improvements to traffic signals, installing regulatory and warning signs, pavement markings and implementing various traffic calming techniques.

Street Lighting Division: The Street Lighting Division maintains approximately 28,000 streetlights within the Town of Islip. These include streetlights on Town, County and New York State roadways. This division is also responsible for the maintenance of lighting in all municipal parking areas. The division is also responsible for the review and approval of sub-division lighting standards.

Workload Indicators:

Traffic Safety

- Installing new traffic control signals at various locations.
- Maintain approximately 350 traffic control devices including traffic signals, flashing signals, school speed zone flashing beacons, driver feedback signs and fire preemption signals.
- Conduct traffic studies to address traffic calming, turning movements and volume studies.
- Apply for grant funds from the Federal, State and County levels of government.
- Review Town wide traffic signs and pavement markings for compliance with the Federal MUTCD and for traffic safety.

Street Lighting Division

- Maintain and repair defective streetlights, including underground wiring, throughout the Town of Islip in an efficient and timely manner by a contractual vendor.
- Have upgraded the Town of Islip streetlights to more energy efficient induction fixtures.
- Identify and install new streetlights as necessary to maintain security, vehicle and pedestrian safety.

Achievements:

The Department is continuing to install energy efficient induction fixtures to upgrade its inventory. By replacing old inefficient high-pressure sodium streetlights with energy efficient induction technology

• Streetlights. To date the department has installed more than 28,000 energy efficient fixtures throughout the Town of Islip.

- We have had a GIS Inventory System installed to efficiently track our inventory of lighting fixtures and their location.
- More effectively responding to phone calls and e-mails received by the Department.

2016 Goals:

The Department's 2016 goals include the following:

Traffic Safety Division:

- Continuation and expansion of Managed Parking Program as it relates to DPW (striping, ground work signage, etc.)
- Continue LED lighting upgrades for energy efficiency/cost savings
- Advance awarded TEP Grant project for Bay Shore Bayway (Bay Shore Railroad Station to Maple Avenue Dock)
- Continue required annual pavement marking program to provide safety on Town of Islip roadways for motorists and pedestrians
- Update and replace aging and obsolete Traffic Sign Shop inventory including vehicles and sign fabrication.

Performance Measures:

The performance measures that will be used to measure progress towards departmental goals are as follows:

• Monitor and track the number of traffic improvements:

Description	2014	2015 to date	
Traffic Signals repairs	775	375	
Street lights	1600	750	
Street name sign repairs	530	200	

HIGHWAY DIVISION

Departmental Mission:

The Highway Office is responsible for the maintenance and repair of approximately 1,300 miles of streets, roads, and right-of-ways in the Town of Islip. It is also responsible for the maintenance of all existing drainage systems, which include recharge basins, overflow pools, catch basins and miles of drainage pipe. These responsibilities are a 24-hour, seven day a week responsibility.

The mission of the Highway Office is to provide the residents of the Town of Islip and the motoring public with safe and well-maintained streets and roads. It is through sound and prudent financial administration that the Highway Office has been able to deliver these services at a time when fiscal resources have proven limited.

Legal Authority:

The Town of Islip Office of Highway derives authority from Section 140, of Town Law, the Suffolk County Tax Act and the New York State Real Property Tax Law.

Operating Environment:

There are a variety of influences at work on roads and drainage systems throughout their service life. There is the normal wear and tear associated with usage. Environmental factors such as snow, ice, rain and dramatic fluctuations in temperature take a toll on existing systems. The climate on Long Island is a prime example of a freeze-thaw cycle. This cycle is particularly damaging to roads, in that, the freezing and thawing of moisture has proven to weaken sub grades and bring about a more rapid deterioration of pavement. The environmental factors, coupled with an aging system of roads, have created a scenario where the effective administration of resources is essential in order to maintain the present level of services. The nature of the work performed by the Highway Office is labor intensive. In order to effectively implement the existing pavement management, tree management and drainage management systems, it is necessary to maintain existing staffing levels. In addition to planned improvements, a major responsibility of this office is to respond to resident requests and requests from other Town offices and departments.

The Highway Department provides the following town-wide services:

Safety of Residents & Public: Examples of steps the Highway Department takes for safety purposes include:

- Installation of guide rails in accident-prone road locations.
- Road Signs larger and more reflective keeping them visible and improving sight distance at intersections.
- Road striping improvements
- Traffic calming
- Regular scheduled street sweeping to keep our roads both safe and environmentally friendly.

Paving Management: The Highway Department's pavement management system tracks road conditions and history. With respect to road conditions, the maintenance programs are greatly affected by economic conditions. Escalating labor and material costs and funding determine the effectiveness of the maintenance program. The operational priorities are as follows:

- Safe conditions on pavement surfaces of streets and roads.
- Protection of the physical condition of streets and roads to provide optimum service life.
- Planned roadway rehabilitation based upon professional needs assessment.
- Aggressive pavement overlay program to protect our infrastructure.

Tree Management: The Highway Department is responsible for the maintenance, removal and trimming of all trees in the Town's right of way. The work performed is done both by Town personnel and private contractor. The work involves tree removal, stump grinding and restoration. We are in the process of removing approximately 700 dead or dying trees from the Town's right of ways.

Sign Shop: This office is responsible for signage and pavement markings. Our Traffic Safety Division is presently updating all road signs to meet Federal and State regulations. Additionally, the sign shop has provided assistance to other Town departments when requested.

Drainage Management: This office is proud of the work that has been done to respond to resident complaints in resolving drainage problems. The work presently undertaken by the Drainage division involves the installation of precast overflow pools in areas where drainage problems have occurred in the past. Such subsurface leaching pools control storm water runoff in a given area and are designed to control a two-inch rainstorm. Drainage improvements on existing roadways continue to be a Highway office priority. We have an aggressive approach with regard to drainage that is done by both in-house crews and our Drainage Contractor.

There are over 350 Town-maintained recharge basins and over 170,000 catch basins that require cleaning and maintenance. The street-sweeping program is a very significant part of this program, in that removing sand and debris from the roadway before it enters the drainage system saves both time and money. We are especially challenged in the Town of Islip because of many of our low lying waterfront communities.

Street Sweeping: The Highway Office has developed a sweeping maintenance program that encompasses approximately 1,200 miles of roadways. This service enhances the aesthetic appearance of the roads and protects the effectiveness of the existing drainage system. Removing sand and debris from the roadway is an essential component of roadway maintenance. The greater volume of material on the roadways coupled with increasing age of the Town's road sweeping equipment has proven to make sweeping more difficult and time-consuming than in previous years. We have a scheduled sweeping program in the Town of Islip, which gets posted on our website to inform our residents.

Fleet Services: This division repairs and maintains all town owned vehicles including heavy vehicles which are essential to our Highway Division. We have three repair facilities which are strategically placed throughout the township: one in Central Islip, one in Bay Shore and one in Sayville. We continually look forward, from a fleet perspective, to update our equipment so we can best serve our residents and always have the latest technology available to our employees for a safer and more efficient operation.

Workload Indicators:

Resident Requests: The Highway Department will receive over approximately 15,000 calls annually. Many of these calls will involve resident requests for paving, street sweeping, snow and ice control, tree and tree limb removals, asphalt berms, aprons, and permits for curb cuts, block parties, banners, parades, street signs & striping and Adopt-A-Highway. Resident requests for pothole repairs, sweeping, tree removal, flooding and snow related issues would represent a majority of the calls.

Many of the functions performed by the Highway Department are contingent on the weather. The demands placed upon the resources of this office are directly related to the number, intensity, and severity of seasonal storms. In addition, roads and streets are dynamic structures greatly influenced by the workloads imposed on them by the size, weight and volume of traffic, which in recent years has been increasing.

Through effective operational management, there were approximately 1,200 miles of roads swept, over 350 recharge basins cleaned, and 170,000 catch basins maintained.

2015 Achievements:

The Highway Department is extremely proud of its ability to deliver quality services to the many residents of the Town of Islip. Emergency situations caused by the weather were responded to immediately. The Highway Department also assists the Department of Public Safety, Fire Prevention and local Fire Departments in securing unsafe structures, both in the removal of such structures and securing the properties. The Highway Department also repairs and maintains all town-owned vehicles.

2016 Goals:

The 2016 goals for the Highway department include the following:

- Increase the overall quality of Town roads
- Maintain or increase the number of lane miles resurfaced
- Expand our in-house tree crew
- Expand our fleet

Performance Measures:

The performance measures that will be used to measure progress towards departmental goals are as follows:

	2014	2015 to date
Drains Cleaned	1,500	450
Miles Swept 3x per year	3,600	1,200
# of Roads Resurfaced		



THE RECEIVER OF TAXES

Alexis Weik, Receiver of Taxes

Departmental Mission:

The Office of Receiver of Taxes is responsible for safely keeping the tax and assessment roll and warrant issued by Suffolk County Legislature until the warrant expires and is delivered to the Suffolk County Treasurer. The Taxes are collected by the Town based on the warrant issued for the current tax year. The Receiver of Taxes also performs all other duties imposed by law.

Legal Authority:

The Town of Islip Office of the Receiver of Taxes derives authority from Section 37 of Town Law, the Suffolk County Tax Act and the New York State Real Property Tax Law.

Operating Environment:

The Office of Receiver of Taxes is primarily responsible for processing tax payments by residents, banks and businesses within the Town of Islip. The department faces many challenges on a day-to-day basis and operates with minimal staff to process and accurately record tax payments. The Tax Office experiences a high level of direct contact with the public throughout the course of the tax collection process, causing an increase in the volume of phone calls, written correspondence that must be answered, in-person concerns and issues that must be resolved in accordance with the law.

Workload Indicators:

The Town of Islip Tax Warrant for 2014-2015 totaled \$1,085,222,006.80 of which \$901,335,314.38 was collected by the town for town and local district purposes. \$741,597,038.80 of this amount represents the amount collected for the 12 school districts within the Town of Islip. The remaining amount collected was distributed to eleven library districts, twenty-eight fire districts, two refuse district, six water districts, six county sewer districts, five ambulance districts, one Business Improvement District, Suffolk County Tax, Suffolk County Police Tax, Suffolk County MTA Tax, Out of County Community College Tax and all Town of Islip general and special district taxes.

Approximately 42,702 tax bills were printed and mailed directly to residents, commercial property owners, and mortgage companies that are not part of our automated payment system. Another 56,534 information copies of tax bills were sent to property owners with mortgage escrow accounts, third party information copies, snowbird copies, and multi owner copies.

The Tax Receiver's Office also handles the billing of more than 150 lending institutions from across the country and overseas. The Tax Office had a collection rate of

approximately 97% in 2014-2015, with the uncollected amount returned to the Suffolk County Treasurer for collection.

In addition, the Tax Receiver's Office collects pro-rata taxes for exemptions removed when a property is transferred. For 2014-2015, 620 exemptions were removed, adding back \$1,255,398.98 in taxes. One hundred seventy-six properties carried a Cleanup Rubbish charge in the amount of \$185,453.25 as reimbursement to the town for unsafe properties cleaned up by the town and billed to the property owner. The office also collects county sewer re-levy charges totaling \$1,386,252.60 for the year 2014-2015.

New York State law requires the tax office to notify property owners if taxes from a prior year remain unpaid. For 2014-2015, 2,991 parcels carried the "Arrears" notification. Seven properties had their STAR Exemption removed, adding back \$22,982.08 in taxes. Approximately 40% of all tax payments are paid by mail. Approximately 800 tax payments are received each day in December, January and May. This number increased to over 1,100 pieces per day during peak collection periods. Over 33 million dollars in credit card or echeck payments were made in 2014-2015. Required notices of unpaid taxes are issued at various times during the collection cycle. Over five hundred people per day walk in to pay their taxes in person in December, January and May. The last week of collection in January and May shows an increase to over 1,000 walk-in payers per day. In 2014-2015, 254 checks were returned unpaid (bounced), representing \$1,788,323.33 in cancelled payments. Refunds of overpayment of taxes due to taxpayer error as well as adjustments due to Small Claim Reviews and Tax Certiorari actions in 2014-2015 totaled \$1,224,471.87. One hundred sixty-seven duplicate payments were intercepted before the checks were deposited, returning checks totaling \$822,549.99 to individuals or banks attempting to pay taxes already paid.

2015 Achievements:

The most important achievement of the tax office is to cut costs while adding services. Every year we try to find better ways to provide more accurate information, faster payment methods, faster response time to payments, mailings, inquiries etc. One of our biggest obstacles is the cost of mailings. From the cost of postage to the expense of printed envelopes and the memo that often accompanies them, we have always tried to develop new ways to cut those necessary costs. We have added a place to provide your daytime phone number for the purpose of contacting a tax payer when there is a problem with their payment. This is faster and less expensive than corresponding via mail. We have developed a system which tracks returned mail due to address changes etc. We have tracked over two thousand returned mail and flagged them so mailings are not resent to them until we can update an address. More than three hundred and fifty of those parcels were corrected during our tax collection. We have created a tracking system and we send reminders to people who have received a refund from our office to make sure that anyone entitled to a refund has received that payment. Information is key to understanding tax collection, we have devised an e-alert system and we constantly update our webpage with

due dates, forms, phone numbers, explanations and other important information. We have an outstanding online collection which has afforded our office the ability to provide a faster turn-around time here in the office. So visiting the office now just takes a few minutes. Quicker payment processing due to updated systems provides access to payment verification for more customer satisfaction.

2016 Goals:

The Receiver of Taxes will always strive to continue to improve every aspect of the office. We are guided by New York State Real Property Tax Laws and the Suffolk County Tax Act so much of what we do is governed by laws. However, we can always provide better, more efficient services and make sure that we are keeping up with technology. Friendly service and helpful information are vital and a main priority for this office. Reducing waste and keeping the costs of the office the lowest they can be while finding new ways to provide services and maintaining legal requirements is a daily mission.



OFFICE OF THE TOWN CLERK

Olga H. Murray, Town Clerk

Departmental Mission:

The Town Clerk's Office is frequently considered the center of town government. It is the office that is responsible for recording all vital records, the activities of town government, as well as storing the documents that are important to the lives of townspeople. Every town is required by law to have a Town Clerk. The office is usually elective. In Islip, the Town Clerk is elected to a four-year term beginning on January 1 in even-numbered years.

The Town Clerk must attend meetings of the Town Board and keep a complete and accurate record of the proceedings, which is the official record of Town government's activities. The resulting volumes are retained permanently for historic and legal purposes. Publication of legal notices pertaining to Town Hall, the town's official notice board for all legal notices.

Legal Authority:

The Town Clerk's Office derives authority from Section 50-B of Town Law, the Suffolk County Tax Act and the New York State Real Property Tax Law.

Records Management Officer

State law designates the Town Clerk as Records Management Officer who is responsible for active files, storage and administration of inactive records and maintenance of archival material.

Registrar of Vital Statistics

All marriage licenses issued in the Town of Islip are administered and maintained by the Registrar as well as all records of births and deaths occurring in the Town, except those which take place in incorporated villages. These documents are not accessible to the public and all employees execute a confidentiality agreement to not disclose any information from these records. The documents are highly secured, and great scrutiny is used when an applicant seeks a birth, death or marriage record. This office also provides information for genealogical research.

Islip's Registrar's Office is the second most productive on Long Island.

Filing Officer

The Town Clerk maintains records of adopted Town Ordinances and Local Laws, Town Oaths of Office, resignations, petitions, proof of publications, annual budgets, assessment

rolls, fiscal reports, notices of lien, subpoenas and court actions, zoning ordinances and maps. Freedom of Information (FOIL) requests are filed in this office.

Licensing Agent

The Town Clerk is the licensing agent for the Town, and as such, issues licenses and permits according to New York State law and Town laws and ordinances.

The Town Clerk issues the following licenses and permits:

- Bell Jar
- Bingo License
- Block Party
- Clamming License (personal & senior)
- Clothing Bin Permit
- Commercial Boat Hauler License
- Commercial Shellfish License
- DEC (fishing & hunting) License
- Dog License
- Games of Chance
- Garage Sale Permits
- Garbage License
- Going Out of Business
- Horticulture
- Junkyard License
- Marriage License
- Mobile Peddler License
- Pawn Shop
- Road Dedication
- Transfer Station
- Seasonal Parking Permits
- Solicitor License
- Stationary Peddler License
- Taxi Business License
- Taxi Driver License
- Tow Truck License

In addition to issuing marriage licenses, the Town Clerk and appointed Marriage Officiants perform civil wedding ceremonies, by appointment, every week.

Special Events Co-Ordinator

The Town Clerk's Office processes Special Event applications for presentation to the Town Board. Islip Town enjoys many events – parades, races, festivals, etc. The applications and Incident Action Plans are vetted by Town agencies, the Suffolk County Police Agency and

First Responders. Once co-ordinated by the Town Clerk's Office, an application is brought to the Town Board for consideration.

Passport Acceptance Facility

The U.S. Department of State designates the Islip Town Clerk's Office as a U.S. Passport Acceptance Facility. This enables Islip's Town Clerk's Office to accept applications from first-time filers, people with passports expired more than five years and children 16 years and younger. All necessary paperwork is sent to the U.S. Department of State; which, in turn, delivers the passport to the designated mailing address. Passport photos can also be taken at our office.

The Town Clerk's Office is also responsible for the notification of municipal agencies regarding appointment of public officers, vacancies in town offices, composition of Assessment Board of Review, resignation of town officers and election information. This office is also responsible for coordinating with the State of New York Racing and Wagering Board and the swearing in of Public Officers.



YOUTH BUREAU

Holly Riker, Excecutive Director

Departmental Mission:

It is the mission of the Islip Youth Bureau along with the Islip Youth Board, to deliver quality youth development/delinquency prevention services to youth under the age of 21, in an efficient and cost effective manner through the responsible allocation of resources, and the fiscal/programmatic planning, monitoring and capacity building of our network of nonprofit youth service agencies. Innovative, research based programming is provided, such as: supervised after-school, summer day & evening enrichment programs, positive alternatives, work readiness and life skills training, individual & family counseling, mentoring, tutoring as well as drug, gang & bullying prevention. Through promotion of positive youth development and reduction of negative behavior, youth are better prepared for responsible citizenship and empowered to realize their personal potential.

Legal Authority:

Article 19A,19G & 19H of New York State Executive Law; Local Law 7-1974, Chapter 47C; §47C-4 & §47C-5. NYS OCFS Regulations deem necessary a Youth Bureau structure in order to accept State Aid funding.

Operating Environment:

The Youth Bureau Department was established in 1975 and is based on the NY State Youth Bureau System. This system was designed and is still the national model for the most effective delivery of Youth Development Programs.

The Islip Youth Bureau is responsible for administering, managing, evaluating, monitoring, coordinating and providing for the programs, projects, plans and activities of our network of youth agencies which promote and advance the moral, physical, mental and social wellbeing of youth under the age of 21 in the Town of Islip.

The Youth Bureau continuously researches youth development trends as well as assesses the needs of the Youth within the Township to support and develop relevant programs and services. Youth Bureau Staff maintain membership presence on professional, school and community-based committees, councils and coalitions within the Town, County, and State.

Grants are continually sought and researched in an effort to gain additional funding to carry out the Youth Bureau's mission of promoting positive youth development.

Workload Indicators:

Healthy youth development is the deliberate process of providing all youth with the support, relationships, experiences, resources, and opportunities needed to become successful and competent adults. Through promotion of positive youth development, we

improve public health. In 2014, the unduplicated number of youth who were provided services was 9,042 and 206,544 Service Units were provided.

Youth Bureau Administration: The Youth Bureau currently has three full-time professional and administrative employees and 1 part time employee. The Youth Bureau is responsible for: developing policies and programs to promote positive youth development, oversight of departmental and agency budget funds, monitoring and evaluating the delivery of youth services, oversight and technical assistance for contract agencies, assessing the needs of the youth within the town of Islip, cultivating relationships and providing community support through committee and coalition work, educating youth and families and advocating for youth services.

Youth Programs: The Youth Bureau created a network of agencies to provide the following services to the Town of Islip: After School Programs, Drop-in Lounges/Open Gyms, Leadership Skills, Community/Parent Education, Volunteer Programs, Employment/Vocational Skills, Tutoring/Homework Help, Mentoring, Positive Alternatives, Counseling, Prevention Education and Programming, Summer Day & Evening Programs, and Runaway & Independent Living Services. The Youth Bureau also provides a therapeutic modern dance program for developmentally challenged youth.

Youth agency program funding comes from the State and County governments and from private sources, while in-kind benefits such as program space van and facility use & technical assistance is provided by the Town.

2014-2015 Achievements:

The Youth Bureau's significant achievements include the following:

- 9,042 youth served and 206,544 Service Units provided (2014)
- Applied for/ Administered OPWDD Modern Dance Grant
- Applied for OMH Counseling License to grow the existing counseling program
- Development of Positive Alternatives initiative program
- Completed efficiency management/ reorganization plan for agencies to compensate for budget cuts from prior years
- Youth Needs Assessment Survey development phase completed
- Inducted 12 new Youth Board members, allowing for a broad representation of the Town of Islip
- Assisted to provide additional Summer 2014 programming where needed
- Active membership with the Association of New York State Youth Bureaus & several coalitions & community groups all working toward improving the lives of Youth
- Development of Facebook page as a means of information dissemination for youth and families within the Town of Islip
- Implementation of programs/campaigns/initiatives: Toys for Tots, Prom Dress Boutique, Sheriff DeMarco's Test Don't Guess program, Teens for Jeans, Suffolk County Department of Labor Youth Work application pick up spot, Food for Hope

Thanksgiving Basket Program, Don't Text & Drive, Student Lifeline, and ongoing prevention advocacy.

• Exploration of additional sources of revenue to increase overall budget.

2016 Goals:

The Department's 2016 goals include the following:

- To continue to provide quality, youth development/delinquency prevention and runaway/homeless programs to youth under 21 residing in the Town of Islip through the administration, monitoring and evaluation of our youth service agencies
- To increase the # of youth served.
- To further develop and grow Counseling program.
- To increase youth programming; variety and geographic location.
- To increase youth advocacy/initiative/campaign efforts.
- To complete the implementation phase of the Town-wide youth needs assessment project.
- To secure additional youth program funding.

Performance Measures:

The performance measures that will be used to measure progress towards departmental goals are as follows:

• Monitor the quality of Youth Development programs utilizing Youth Programming Observations which assess the following:

Environment/Climate	Participation level/ Participant
	engagement
Relationships	Family/Community involvement
Programming/Activity	Overall program impression

• Monitor and track the overall number of Youth served via Youth Bureau programs.

Description	2013	2014	2015 (estimated)
# of Youth Served	8,771	9,042	9,500
(unduplicated)			
# of Service Units	200,398	206,544	210,000

• Increase the number of Youth served via Counseling program.

Description	2013	2014	2015 (estimated)
# of Youth Served	229	275	300
(unduplicated)			
# of Service Units	3,395	4,540	5,000

2016 Budget Highlights:


The 2016 Operating Budget for Youth Services totals \$509,363.00; with a State Aid contribution of \$175, 611 and a County Aid contribution of \$333,752.

Youth Agency Programs YES Contracts	A7311 A7311	512,763 927,032	527,554 769,714	527,554 769,714	509,363 750,000
OPWDD Dance Program	A7311	8,696	10,344	10,344	9,520
Total Expenses		\$ 1,640,152	\$ 1,553,539	\$ 1,553,539	\$ 1,491,563
Revenues					
State Aid Youth Services	A03827		176,000	176,000	175,611
County Aid Youth Services	A03827	345,199	334,000	334,000	333,752
YES Contracts (Grants)	A03840	919,131	750,000	750,000	750,000
OPWDD Dance Program	A03818	8,696	9,520	9,520	9,520
Total Revenues		\$ 1,273,026	\$ 1,269,520	\$ 1,269,520	\$ 1,268,883
					
Net Department Costs		\$ 367,126	\$ 284,019	\$ 284,019	\$ 222,680
		 •	•	•	

			2015		
	Fund/	2014	Modified	2015	2016
Authorized Positions	Division	Actual	Budget	Actual	Budget
Youth Bureau Administration	A7311	2	3	3	3
Department Total	_	2	3	3	3

	2015							2016	
	2014			Modified		2015		eliminary	
	Actual			Budget		Projected		Budget	
Expenses									
Salary and Wages	\$	152,049	\$	184,700	\$	184,700	\$	173,050	
Contractual Costs, Materials & Supplies		552,375		588,781		588,781		558,993	
OPWDD Dance Program		8,696		10,344		10,344		9,520	
YES Contracts		927,032		769,714		769,714		750,000	
Total Expenses	\$	1,640,152	\$	1,553,539	\$	1,553,539	\$	1,491,563	
Revenues									
State Aid			\$	176,000	\$	176,000	\$	175,611	
County Aid		345,199		334,000		334,000		333,752	
YES Contracts (Grants)	\$	919,131	\$	750,000	\$	750,000	\$	750,000	
OPWDD State Grant		8,696		9,520		9,520		9,520	
Total Revenues	\$	1,273,026	\$	1,269,520	\$	1,269,520	\$	1,268,883	
Net Cost	\$	367,126	\$	284,019	\$	284,019	\$	222,680	
Net Cost by Fund									
General Fund	\$	367,126	\$	284,019	\$	284,019	\$	222,680	
Total Net Cost	\$	367,126	\$	284,019	\$	284,019	\$	222,680	

OFFICE of the SUPERVISOR



DEBT INFORMATION

Town of Islip Debt Service

Debt Service Forecast


The annual debt service requirements to maturity for the Town's general obligation bonds are as follows:

Years Ending	Principal	Interest	Total	
2016	18,035,000	3,719,359	21,754,359	
2017	16,505,000	3,200,353	19,705,353	
2018	14,180,000	2,717,553	16,897,553	
2019	13,305,000	2,253,228	15,558,228	
2020-2024	47,775,000	6,330,184	54,105,184	
2025-2029	17,410,000	1,012,576	18,422,576	
Totals	\$ 127,210,000 \$	19,233,253 \$	146,443,253	

2016 Debt Service Breakdown by Fund

Fund	2016	Appropriations	2016	Budgeted Debt Service
General (A)		91,305,957		12,031,913
Town Outside Village (B)		17,050,153		973,243
MacArthur Airport (CT)		15,148,927		1,047,000
Highway (DB)		28,206,720		8,820,000
Street Light (SL)		3,756,997		38,368
Oconee Street Lighting (SLO2)		13,082		12,119
Kismet Street (SM02)		211,522		179,473
Lexington Village Sewer (SS01)		257,000		180,000
Fair Harbor Water (SW02)		424,811		82,680
Total	\$	156,375,169	\$	23,364,796
Debt Service % of Appropriation				14.9%

OFFICE of the SUPERVISOR



2016 **OPERATING BUDGET**

Report Date: 10/14/2015

Account Table:
Alt. Sort Table:

TOWN OF ISLIP Budget Preparation Publication

BUD4050 1.0 Page 1 of 314 Prepared By: JLUDWIG

Account Description	2013 Actual	2014 Actual	Original 2015 Budget	Adjusted 2015 Budget	2015 Actual Per 1-9	2016 DEPT REQ Stage	2016 COMP MTGS Stage	2016 TENT BUD Stage	2016 PREL BUD Stage
Fund A GENERAL F	UND								
Type R Revenue									
Group									
A.0000.01001.06 REAL ESTATE TAXES.REAL ESTATE TAXES	31,102,313.00	34,722,458.00	37,918,619.00	37,918,619.00	37,918,619.00	42,030,389.00	37,790,038.00	37,790,038.00	37,673,038.00
A.0000.01002.09 APPRO F BAL.GENERAL	0.00	0.00	7,537,965.00	7,537,965.00	0.00	9,000,000.00	10,000,000.00	10,000,000.00	10,000,000.00
A.0000.01004.09 APPROPRIATED RESERVES.GENERAL	0.00	0.00	500,000.00	500,000.00	0.00	500,000.00	500,000.00	500,000.00	500,000.00
A.0000.01081.09 HO.AUTH.PYMT IN LIEU OF TAXES.GENERAL	103,687.48	98,707.17	100,000.00	100,000.00	0.00	100,000.00	100,000.00	100,000.00	100,000.00
A.0000.01090.09 INT. & PEN-R.E. TAX.GENERAL	375,499.20	375,265.80	360,000.00	360,000.00	371,501.40	360,000.00	360,000.00	360,000.00	360,000.00
A.0000.01170.09 CABLE T.V. FEES.GENERAL	4,167,921.00	4,293,357.00	4,200,000.00	4,200,000.00	2,176,963.00	4,200,000.00	4,200,000.00	4,200,000.00	4,200,000.00
A.0000.01171.09 VERIZON FRANCHISE FEES.GENERAL	1,664,407.09	1,942,470.74	1,800,000.00	1,800,000.00	1,046,195.52	1,900,000.00	1,900,000.00	1,900,000.00	1,900,000.00
A.0000.01230.09 COPIES/FOILS.GENERAL	521.05	442.64	500.00	500.00	343.25	400.00	400.00	400.00	400.00
A.0000.01231.02 LIMA HAZMAT REIMBMNT.MACARTHUR	3,835.21	3,108.80	10,000.00	10,000.00	0.00	0.00	0.00	0.00	0.00
A.0000.01231.10 HAZMAT REIMBURSEMENT.PUBLIC SAFETY ENFORCEMENT	0.00	0.00	0.00	0.00	0.00	10,000.00	10,000.00	10,000.00	10,000.00
A.0000.01232.09 BAD CK FEES - REC OF TAXES.GENERAL	3,900.38	4,420.00	3,000.00	3,000.00	4,960.00	3,750.00	3,750.00	3,750.00	3,750.00
A.0000.01233.01 BAD CHECK FEES - RECREATION.RECREATION	240.00	330.00	500.00	500.00	121.00	250.00	250.00	250.00	250.00
A.0000.01235.09 BUS SHELTER ADVERTISING.GENERAL	23,210.63	28,834.30	20,000.00	20,000.00	13,685.33	25,000.00	25,000.00	25,000.00	25,000.00
A.0000.01242.09 DUPLICATE TAX BILL FEES.GENERAL	4,701.77	5,507.88	4,000.00	4,000.00	5,709.23	5,000.00	5,000.00	5,000.00	5,000.00
A.0000.01255.11 TOWN CLK.FEES.TOWN CLERK FEES	220,061.71	237,371.71	280,000.00	280,000.00	176,781.38	300,000.00	270,000.00	270,000.00	270,000.00
A.0000.01525.10 STORAGE/TOWING/METERS.PUBLIC SAFETY ENFORCEMENT	10,150.00	23,975.00	35,000.00	35,000.00	9,500.01	35,000.00	20,000.00	20,000.00	20,000.00
A.0000.01527.10 ABANDONED VEHICLES.PUBLIC SAFETY	28,090.00	53,725.75	50,000.00	50,000.00	42,100.10	50,000.00	50,000.00	50,000.00	50,000.00

Report Date: 10/14/2015

Account Table:
Alt. Sort Table:

TOWN OF ISLIP Budget Preparation Publication

Page 2 of 314

BUD4050 1.0

Prepared By: JLUDWIG

Account Description	2013 Actual	2014 Actual	Original 2015 Budget	Adjusted 2015 Budget	2015 Actual Per 1-9	2016 DEPT REQ Stage	2016 COMP MTGS Stage	2016 TENT BUD Stage	2016 PREL BUD Stage
Fund A GENERAL FU	ND								
Type R Revenue									
Group									
A.0000.01565.10 CODE ENFORCEMENT FEES.PUBLIC SAFETY ENFORCEMENT	898,562.01	1,002,651.91	1,500,000.00	1,500,000.00	989,468.98	1,500,000.00	1,500,000.00	1,500,000.00	1,500,000.00
A.0000.01740.10 PARKING METER FEES.PUBLIC SAFETY ENFORCEMENT	0.00	0.00	125,000.00	125,000.00	141,112.42	150,000.00	150,000.00	150,000.00	150,000.00
A.0000.02001.01 PRE-K FEES.RECREATION	189,051.00	189,244.50	180,000.00	180,000.00	125,961.75	150,000.00	150,000.00	150,000.00	150,000.00
A.0000.02002.01 OTHER REC CTR. FEES.RECREATION	13,039.50	12,198.54	10,000.00	10,000.00	8,258.50	8,000.00	8,000.00	8,000.00	8,000.00
A.0000.02003.01 RECONCILIATIONS.RECREATION	88.08	1,584.46	0.00	0.00	1,239.16	0.00	0.00	0.00	0.00
A.0000.02006.01 HALL RENTALS.RECREATION	152,517.75	150,000.50	100,000.00	100,000.00	106,521.00	120,000.00	130,000.00	130,000.00	130,000.00
A.0000.02011.01 RIFLE RANGE.RECREATION	85,017.69	86,828.00	50,000.00	50,000.00	54,697.00	15,000.00	15,000.00	15,000.00	15,000.00
A.0000.02012.01 BYRON LAKE CONCESSION.RECREATION	0.00	6,700.00	6,750.00	6,750.00	0.00	7,000.00	7,000.00	7,000.00	7,000.00
A.0000.02013.01 POOL FEES.RECREATION	(870.00)	(4,206.00)	0.00	0.00	0.00	0.00	0.00	0.00	0.00
A.0000.02014.01 ISLIP BEACH CONCESSION.RECREATION	0.00	8,000.00	8,000.00	8,000.00	8,000.00	8,000.00	8,000.00	8,000.00	8,000.00
A.0000.02015.01 MOBILE CONCESSION.RECREATION	10,801.00	6,751.00	5,000.00	5,000.00	6,750.00	0.00	0.00	0.00	0.00
A.0000.02017.01 SWIM DIAPERS.RECREATION	281.04	250.40	0.00	0.00	590.32	0.00	0.00	0.00	0.00
A.0000.02018.01 BAY SHORE MARINA ACTIVITY POOL .RECREATION	121,363.08	137,836.14	120,000.00	120,000.00	185,598.00	120,000.00	120,000.00	129,000.00	129,000.00
A.0000.02019.01 BAY SH.MAR./BENJ.BEA.CONCESSRECREATI ON	34,390.47	27,056.63	50,100.00	50,100.00	8,583.33	66,200.00	66,200.00	66,200.00	66,200.00
A.0000.02020.01 ATLANTIQUE BEACH CONCESSION.RECREATION	0.00	0.00	6,600.00	6,600.00	3,300.00	6,000.00	6,750.00	6,750.00	6,750.00
A.0000.02024.01 EAST ISLIP BEA/MARINA CONCESS.RECREATION	0.00	12,700.00	14,500.00	14,500.00	14,500.00	14,500.00	14,500.00	14,500.00	14,500.00

Report Date: 10/14/2015

Account Table: Alt. Sort Table:

TOWN OF ISLIP Budget Preparation Publication

Page 3 of 314

BUD4050 1.0

Prepared By: JLUDWIG

Fiscal Year: 2016	Period From:	1	To: 9
-------------------	--------------	---	-------

Account Description	2013 Actual	2014 Actual	Original 2015 Budget	Adjusted 2015 Budget	2015 Actual Per 1-9	2016 DEPT REQ Stage	2016 COMP MTGS Stage	2016 TENT BUD Stage	2016 PREL BUD Stage
Fund A GENERAL F		Aotuui	Daaget	Buaget	10110	Otage	Otage	Otago	Otage
Type R Revenue	OND								
Group									
A.0000.02025.01 ATLANTIQUE MOORING FEES.RECREATION	450,727.10	471,416.66	450,000.00	450,000.00	514,398.67	450,000.00	450,000.00	450,000.00	450,000.00
A.0000.02026.01 POOL ADMISSION - TIMBERLINE POOL.RECREATION	0.00	4,025.00	0.00	0.00	0.00	5,000.00	5,000.00	5,000.00	5,000.00
A.0000.02027.01 POOL ADMISSION - BYRON LAKE POOL.RECREATION	51,949.85	46,116.00	50,000.00	50,000.00	66,582.03	40,000.00	40,000.00	40,000.00	40,000.00
A.0000.02028.01 POOL ADMISSION - CASAMENTO POOL.RECREATION	12,789.02	18,435.85	15,000.00	15,000.00	19,222.00	5,000.00	15,000.00	15,000.00	15,000.00
A.0000.02030.01 RAMP PERMITS.RECREATION	77,830.86	76,047.50	75,000.00	75,000.00	75,347.50	75,000.00	75,000.00	75,000.00	75,000.00
A.0000.02031.01 SPECIAL EVENTS SUMMER (A7310).RECREATION	72,225.00	67,658.75	70,000.00	70,000.00	67,259.75	65,000.00	65,000.00	65,000.00	65,000.00
A.0000.02033.01 L E A P.RECREATION	233,600.50	241,035.03	215,000.00	215,000.00	165,012.50	185,000.00	185,000.00	185,000.00	185,000.00
A.0000.02034.01 SPECIAL EVENTS RECPTS (A7034).RECREATION	147,802.60	145,850.90	150,000.00	150,000.00	113,545.40	145,000.00	145,000.00	145,000.00	145,000.00
A.0000.02035.01 OTHER SPECIAL PROGRAMS(A7035).RECREATION	295,640.19	356,016.48	300,000.00	300,000.00	360,529.62	300,000.00	320,000.00	320,000.00	320,000.00
A.0000.02037.01 SSNC DONATIONS.RECREATION	0.00	3,000.00	0.00	0.00	3,000.00	0.00	0.00	0.00	0.00
A.0000.02038.11 COMM'L BOAT HAUL'G PERMITS.TOWN CLERK FEES	9,000.00	8,755.00	10,000.00	10,000.00	8,000.00	10,000.00	10,000.00	10,000.00	10,000.00
A.0000.02039.03 MICROCHIP REVENUE.D.E.C.	3,825.00	6,500.00	3,000.00	3,000.00	3,450.00	3,000.00	4,000.00	4,000.00	4,000.00
A.0000.02040.01 MARINA & DOCK MOORING FEES.RECREATION	1,841,731.25	1,676,022.25	1,650,000.00	1,650,000.00	1,405,399.60	1,500,000.00	1,600,000.00	1,600,000.00	1,600,000.00
A.0000.02041.03 ANIMAL SHELTER OFFENSES.D.E.C.	12,855.00	15,663.00	14,500.00	14,500.00	11,740.00	14,500.00	15,000.00	15,000.00	15,000.00
A.0000.02042.03 DOGS ADOPTED (OUT).D.E.C.	9,385.00	8,085.00	7,500.00	7,500.00	4,610.00	7,500.00	7,500.00	7,500.00	7,500.00
A.0000.02043.03									

Report Date: 10/14/2015

Account Table:
Alt. Sort Table:

TOWN OF ISLIP Budget Preparation Publication

Page 4 of 314
Prepared By: JLUDWIG

BUD4050 1.0

Account Description	2013 Actual	2014 Actual	Original 2015 Budget	Adjusted 2015 Budget	2015 Actual Per 1-9	2016 DEPT REQ Stage	2016 COMP MTGS Stage	2016 TENT BUD Stage	2016 PREL BUD Stage
Fund A GENERAL FUND)								
Type R Revenue									
Group									
A.0000.02043.03 CATS ADOPTED (OUT).D.E.C.	3,926.00	3,640.00	4,000.00	4,000.00	2,270.00	4,000.00	3,500.00	3,500.00	3,500.00
A.0000.02044.03 DESTRUCTIONS.D.E.C.	17,710.00	16,115.00	16,000.00	16,000.00	12,535.00	16,000.00	16,000.00	16,000.00	16,000.00
A.0000.02045.03 DOGS ADOPTED (IN).D.E.C.	3,030.00	2,285.00	2,600.00	2,600.00	1,705.00	2,600.00	2,000.00	2,000.00	2,000.00
A.0000.02046.03 TRANSPORTATION (ANIMAL SHETR).D.E.C.	2,075.00	1,425.00	1,500.00	1,500.00	1,360.00	1,500.00	1,500.00	1,500.00	1,500.00
A.0000.02048.03 MISCELLANEOUS/DISPOSAL.D.E.C.	14,162.00	11,232.50	12,000.00	12,000.00	9,055.00	12,000.00	12,000.00	12,000.00	12,000.00
A.0000.02049.03 RABIES FEES.D.E.C.	16,159.00	16,808.00	16,000.00	16,000.00	11,260.00	16,000.00	16,000.00	16,000.00	16,000.00
A.0000.02050.01 BRENT. C.C. CONCESSRECREATION	8,166.72	19,833.35	27,500.00	27,500.00	17,500.00	27,500.00	30,000.00	30,000.00	30,000.00
A.0000.02053.01 POOL MEMBERSHIP - BYRON LAKE POOL.RECREATION	62,111.00	57,416.00	57,000.00	57,000.00	48,675.08	50,000.00	50,000.00	50,000.00	50,000.00
A.0000.02054.01 POOL MEMBERSHIP - CASAMENTO.RECREATION	985.00	4,172.00	0.00	0.00	5,399.03	0.00	4,000.00	4,000.00	4,000.00
A.0000.02057.01 I. D. CARD FEE.RECREATION	121,897.68	163,345.00	145,000.00	145,000.00	175,905.01	130,000.00	130,000.00	130,000.00	130,000.00
A.0000.02058.01 SWIM INSTRUCTION - TIMBERLINE POOL.RECREATION	90.00	0.00	0.00	0.00	0.00	0.00	0.00	0.00	0.00
A.0000.02059.01 SWIM INSTRUCTION - BYRON LAKE POOL.RECREATION	28,581.00	27,652.00	27,500.00	27,500.00	25,244.00	25,000.00	25,000.00	25,000.00	25,000.00
A.0000.02060.01 SWIM INSTRUCTION - CASAMENTO POOL.RECREATION	0.00	30.00	0.00	0.00	0.00	0.00	0.00	0.00	0.00
A.0000.02063.01 CONCESS.FEE-PK.&RIDE (BRENT.).RECREATION	5,510.00	5,510.00	5,510.00	5,510.00	5,510.00	0.00	0.00	0.00	0.00
A.0000.02067.01 PICNIC FEES.RECREATION	3,950.00	3,765.00	4,000.00	4,000.00	1,596.00	3,250.00	3,250.00	3,250.00	3,250.00
A.0000.02070.01 HCC CONCESSION.RECREATION A.0000.02073.01	72,000.00	72,000.00	54,000.00	54,000.00	17,929.83	27,000.00	27,000.00	27,000.00	27,000.00

Report Date: 10/14/2015

Account Table:
Alt. Sort Table:

TOWN OF ISLIP Budget Preparation Publication

Page 5 of 314
Prepared By: JLUDWIG

BUD4050 1.0

Account	2013	2014	Original 2015	Adjusted 2015	2015 Actual	2016 DEPT REQ	2016 COMP MTGS	2016 TENT BUD	2016 PREL BUD
Description	Actual	Actual	Budget	Budget	Per 1-9	Stage	Stage	Stage	Stage
Fund A GENERAL FU	JND								
Type R Revenue									
Group									
A.0000.02073.01 HIDDEN PND-CONCESS- POOL/RINK.RECREATION	68,330.76	69,403.36	68,000.00	68,000.00	34,701.68	68,000.00	69,000.00	69,000.00	69,000.00
A.0000.02074.01 BCC GOLF CART FEES.RECREATION	270,039.87	264,562.20	190,000.00	190,000.00	257,110.67	250,000.00	250,000.00	250,000.00	250,000.00
A.0000.02075.01 BCC GREENS FEES.RECREATION	522,540.06	503,727.07	400,000.00	400,000.00	443,682.10	500,000.00	500,000.00	500,000.00	500,000.00
A.0000.02076.01 HCC GOLF CART FEES.RECREATION	297,346.19	297,213.33	300,000.00	300,000.00	265,744.60	295,000.00	295,000.00	295,000.00	295,000.00
A.0000.02077.01 HCC GREENS FEES.RECREATION	449,812.29	448,551.02	485,000.00	485,000.00	384,997.00	447,000.00	447,000.00	447,000.00	447,000.00
A.0000.02078.01 GH GOLF CART FEES.RECREATION	64,099.54	69,534.30	60,000.00	60,000.00	71,381.68	65,000.00	65,000.00	65,000.00	65,000.00
A.0000.02079.01 GH GREENS FEES.RECREATION	330,718.00	309,367.00	355,000.00	355,000.00	252,758.00	315,000.00	315,000.00	315,000.00	315,000.00
A.0000.02080.01 HCC DRIVING RANGE.RECREATION	56,662.00	50,748.00	47,500.00	47,500.00	49,644.00	50,000.00	50,000.00	50,000.00	50,000.00
A.0000.02081.01 GHAVEN GOLF MEMBERSHIP.RECREATION	8,125.00	9,975.00	3,000.00	3,000.00	3,800.00	3,000.00	3,000.00	3,000.00	3,000.00
A.0000.02082.01 GH GOLF LEAGUE.RECREATION	10,163.00	10,791.00	6,000.00	6,000.00	12,629.00	8,000.00	8,000.00	8,000.00	8,000.00
A.0000.02083.01 GH RESERVATION FEE.RECREATION	6,619.00	6,196.00	5,500.00	5,500.00	5,744.00	5,500.00	5,500.00	5,500.00	5,500.00
A.0000.02084.01 GROUND MAINT FEES.RECREATION	124,421.25	109,402.50	100,000.00	100,000.00	82,587.50	100,000.00	100,000.00	100,000.00	100,000.00
A.0000.02086.01 SUMMER YOUTH PROGRAM FEES.RECREATION	389,339.75	337,152.30	385,000.00	385,000.00	349,146.30	350,000.00	350,000.00	350,000.00	350,000.00
A.0000.02087.01 AQUATIC PROGRAM FEES.RECREATION	21,771.00	27,203.00	25,000.00	25,000.00	35,640.00	25,000.00	25,000.00	25,000.00	25,000.00
A.0000.02088.01 MOBILE UNIT RENTAL.RECREATION	40,971.37	55,424.94	30,000.00	30,000.00	31,517.00	10,000.00	10,000.00	10,000.00	10,000.00
A.0000.02089.01 SPORTS & ATHLETIC FEES.RECREATION	71,018.78	71,366.25	75,000.00	75,000.00	73,141.01	71,000.00	71,000.00	71,000.00	71,000.00
A.0000.02091.01 CULTURAL PROGRAMS.RECREATION	63,568.45	72,273.35	61,000.00	61,000.00	55,776.11	70,000.00	70,000.00	70,000.00	70,000.00
A.0000.02092.01									

Report Date: 10/14/2015

Account Table: Alt. Sort Table:

TOWN OF ISLIP Budget Preparation Publication

Prepared By: JLUDWIG

BUD4050 1.0

Page 6 of 314

Account Description	2013 Actual	2014 Actual	Original 2015 Budget	Adjusted 2015 Budget	2015 Actual Per 1-9	2016 DEPT REQ Stage	2016 COMP MTGS Stage	2016 TENT BUD Stage	2016 PREL BUD Stage
Fund A GENERAL FU	ND								
Type R Revenue									
Group									
A.0000.02092.01 BEACH ADMISSION FEES.RECREATION	113,918.00	149,925.02	115,000.00	115,000.00	139,340.54	35,000.00	35,000.00	35,000.00	35,000.00
A.0000.02093.01 BCC GOLF LEAGUE.RECREATION	48,733.00	44,356.00	35,000.00	35,000.00	46,651.00	55,000.00	45,000.00	45,000.00	45,000.00
A.0000.02095.01 HCC GOLF LEAGUE.RECREATION	42,601.00	41,021.00	42,500.00	42,500.00	36,738.00	42,000.00	42,000.00	42,000.00	42,000.00
A.0000.02096.01 HCC RESERVATION FEE.RECREATION	56,812.00	53,247.00	52,500.00	52,500.00	43,824.38	52,500.00	52,500.00	52,500.00	52,500.00
A.0000.02097.01 BCC RESERVATION FEE.RECREATION	67,409.00	64,032.00	35,000.00	35,000.00	60,884.00	64,000.00	64,000.00	64,000.00	64,000.00
A.0000.02132.03 PUMP OUT BOAT FEES.D.E.C.	2,215.02	2,575.52	2,000.00	2,000.00	3,265.11	2,000.00	2,000.00	2,000.00	2,000.00
A.0000.02200.08 RESIDENTIAL REPAIR FEES	2,240.00	1,998.00	2,000.00	2,000.00	1,606.00	2,000.00	2,000.00	2,000.00	2,000.00
A.0000.02201.08 ACCESS MEDICAID FEES.HUMAN SERVICES	58.50	0.00	0.00	0.00	0.00	0.00	0.00	0.00	0.00
A.0000.02203.08 ACCESO MEDICAID FEES.HUMAN SERVICES	1,786.32	0.00	0.00	0.00	0.00	0.00	0.00	0.00	0.00
A.0000.02211.08 ACCESO PRIVATE INSURANCE.HUMAN SERVICES	10,063.71	0.00	0.00	0.00	0.00	0.00	0.00	0.00	0.00
A.0000.02215.13 IDA CLOSING FEES.TOWN ATTORNEY	39,000.00	74,000.00	0.00	0.00	70,500.00	50,000.00	50,000.00	50,000.00	50,000.00
A.0000.02301.09 SERVICES TO OTHER GOVTGENERAL	16,516.60	1,521.60	16,000.00	16,000.00	1,138.30	0.00	0.00	0.00	0.00
A.0000.02305.05 SVC. TO C D A-CODE ENFORCPLANNING	75,000.00	0.00	75,000.00	75,000.00	75,000.00	0.00	0.00	0.00	0.00
A.0000.02306.09 ADMIN CHARGE - IDA.GENERAL	124,004.00	248,674.05	249,077.00	249,077.00	124,538.50	298,713.00	298,713.00	298,713.00	298,713.00
A.0000.02401.09 INTEREST EARNINGS.GENERAL	114,612.03	167,191.37	100,000.00	100,000.00	75,158.04	90,300.00	90,300.00	90,300.00	90,300.00
A.0000.02401.11 INTEREST EARNINGS.TOWN CLERK FEES	59.06	65.06	40.00	40.00	30.74	40.00	40.00	40.00	40.00
A.0000.02402.09 UNDISTRIBUTED INTEREST.GENERAL	10,046.99	1,878.95	6,000.00	6,000.00	1,524.83	6,000.00	6,000.00	6,000.00	6,000.00

Report Date: 10/14/2015

Account Table:
Alt. Sort Table:

TOWN OF ISLIP Budget Preparation Publication

BUD4050 1.0 Page 7 of 314 Prepared By: JLUDWIG

Account	2013 Actual	2014 Actual	Original 2015 Budget	Adjusted 2015 Budget	2015 Actual Per 1-9	2016 DEPT REQ Stage	2016 COMP MTGS Stage	2016 TENT BUD Stage	2016 PREL BUD
Description CENEDAL FUN		Actual	Budget	Budget	Pel I-9	Stage	Stage	Stage	Stage
Fund A GENERAL FUN Type R Revenue	ט								
Group									
·									
A.0000.02410.01 PROPERTY RENTAL.RECREATION	59,609.94	58,991.94	57,000.00	57,000.00	104,849.94	57,000.00	57,000.00	57,000.00	57,000.00
A.0000.02410.03 DEC PROPERTY RENTAL.D.E.C.	126,897.30	129,125.70	130,000.00	130,000.00	102,173.76	130,000.00	130,000.00	130,000.00	130,000.00
A.0000.02410.09 REAL PROP. RENTAL.GENERAL	56,300.24	2,001.00	54,000.00	54,000.00	30,315.00	61,000.00	61,000.00	61,000.00	61,000.00
A.0000.02411.09 PROPERTY RENTAL-IRRAGENERAL	20,000.00	20,000.00	20,000.00	20,000.00	0.00	20,000.00	20,000.00	20,000.00	20,000.00
A.0000.02412.09 RENTAL INCOME FTZ.GENERAL	110,347.81	79,605.47	125,000.00	125,000.00	0.00	100,000.00	100,000.00	100,000.00	100,000.00
A.0000.02414.09 IDA REC.(IN LIEU OF TXS-TWN).GENERAL	524,677.57	622,557.42	525,000.00	525,000.00	706,229.50	625,000.00	625,000.00	625,000.00	625,000.00
A.0000.02415.09 IDA REC.(IN LIEU OF TXS- CNTY).GENERAL	60,837.34	71,751.66	40,000.00	40,000.00	0.00	65,000.00	65,000.00	65,000.00	65,000.00
A.0000.02416.05 PROP RENTAL LAND MGMT.PLANNING	220,699.93	220,723.35	205,000.00	205,000.00	203,432.12	220,000.00	220,000.00	220,000.00	220,000.00
A.0000.02419.03 BAY BOTTOM LEASES-ENVIRONMENTAL CONTROL.D.E.C.	13,875.00	25,050.00	21,750.00	21,750.00	22,055.00	21,750.00	27,000.00	27,000.00	27,000.00
A.0000.02450.09 TELEPHONE COMMISSION- GENERAL.GENERAL	6,044.44	5,385.76	6,000.00	6,000.00	3,363.88	5,000.00	5,000.00	5,000.00	5,000.00
A.0000.02455.09 WIRELESS COMMISSION.GENERAL	141,649.34	159,217.07	145,000.00	145,000.00	96,648.83	155,000.00	155,000.00	155,000.00	155,000.00
A.0000.02460.10 PARKING VIOLATION FEES.PUBLIC SAFETY ENFORCEMENT	0.00	0.00	175,000.00	175,000.00	7,962.70	15,000.00	15,000.00	15,000.00	15,000.00
A.0000.02501.09 PLUMBERS LICENSES.GENERAL	54,800.00	67,320.00	45,000.00	45,000.00	35,290.00	45,000.00	45,000.00	45,000.00	45,000.00
A.0000.02501.11 BUSINESS LICENSES.TOWN CLERK FEES	514,332.50	535,087.50	535,000.00	535,000.00	302,770.00	500,000.00	530,000.00	530,000.00	530,000.00
A.0000.02520.11 CLAM LICENSES.TOWN CLERK FEES	3,825.00	4,240.00	4,000.00	4,000.00	1,995.00	4,000.00	4,000.00	4,000.00	4,000.00
A.0000.02530.11 CHANCE GAME FEES.TOWN CLERK FEES	240.00	210.00	200.00	200.00	210.00	200.00	200.00	200.00	200.00
A.0000.02540.11 BINGO LICENSES.TOWN CLERK FEES	28,139.28	24,276.38	28,000.00	28,000.00	24,841.49	28,000.00	28,000.00	28,000.00	28,000.00

Report Date: 10/14/2015

Account Table:
Alt. Sort Table:

TOWN OF ISLIP Budget Preparation Publication

Page 8 of 314
Prepared By: JLUDWIG

BUD4050 1.0

Account Description	2013 Actual	2014 Actual	Original 2015 Budget	Adjusted 2015 Budget	2015 Actual Per 1-9	2016 DEPT REQ Stage	2016 COMP MTGS Stage	2016 TENT BUD Stage	2016 PREL BUD Stage
Fund A GENERAL FU	ND								_
Type R Revenue									
Group									
A.0000.02550.08 SR. CITIZENS AFFILIATION FEES.HUMAN SERVICES	170.00	180.00	150.00	150.00	200.00	150.00	150.00	150.00	150.00
A.0000.02554.08 RONK.OUTREACH DONATIONS.HUMAN SERVICES	1,533.65	1,022.50	1,000.00	1,000.00	1,024.75	750.00	750.00	750.00	750.00
A.0000.02555.08 BRENTWOOD DONATIONS.HUMAN SERVICES	3,179.00	2,636.75	2,500.00	2,500.00	2,142.00	2,000.00	2,000.00	2,000.00	2,000.00
A.0000.02556.08 SAYVILLE / OAKDALE DONATIONS.HUMAN SERVICES	2,340.75	2,042.00	2,000.00	2,000.00	1,186.75	1,500.00	1,500.00	1,500.00	1,500.00
A.0000.02557.08 EAST ISLIP OUTREACH DONATIONS.HUMAN SERVICES	1,216.75	1,643.65	1,000.00	1,000.00	1,273.00	750.00	750.00	750.00	750.00
A.0000.02558.08 WEST ISLIP DONATIONS.HUMAN SERVICES	1,556.25	2,031.75	1,400.00	1,400.00	2,059.80	1,000.00	1,000.00	1,000.00	1,000.00
A.0000.02559.08 HOLBROOK OUTREACH DONATIONS.HUMAN SERVICES	487.00	170.00	200.00	200.00	89.50	100.00	100.00	100.00	100.00
A.0000.02580.09 BEACH BUGGY PERMITS.GENERAL	39,900.00	36,300.00	28,000.00	28,000.00	13,375.00	30,000.00	30,000.00	30,000.00	30,000.00
A.0000.02610.09 FINES & FORF. BAIL.GENERAL	58,958.86	119,124.37	100,000.00	100,000.00	103,411.31	100,000.00	100,000.00	100,000.00	100,000.00
A.0000.02611.09 5TH DISTRICT FINES.GENERAL	693,080.00	1,329,782.00	2,200,000.00	2,200,000.00	1,017,608.00	1,400,000.00	1,400,000.00	1,400,000.00	1,400,000.00
A.0000.02620.05 FORFEITED BID DEPOSITS/PLANS/SPECS.PLANNING	9,150.00	2,625.00	7,000.00	7,000.00	5,950.00	9,000.00	9,000.00	9,000.00	9,000.00
A.0000.02620.09 FORFEITED BID DEPOSITS/PLANS/SPECS.GENERAL	4,200.00	2,000.00	2,000.00	2,000.00	1,975.00	0.00	0.00	0.00	0.00
A.0000.02634.03 LANDSCAPER/SMALL BUSINESS REGISTRATION FEE.D.E.C.	8,380.00	7,900.00	7,500.00	7,500.00	7,140.00	7,500.00	7,500.00	7,500.00	7,500.00
A.0000.02650.09 SCRAP & OTH. SALES.GENERAL	0.00	3,592.00	2,000.00	2,000.00	9,841.50	2,000.00	2,000.00	2,000.00	2,000.00
A.0000.02651.09 WASTE OIL SALES.GENERAL	277.78	0.00	0.00	0.00	0.00	0.00	0.00	0.00	0.00
A.0000.02653.03									

Report Date: 10/14/2015

Account Table:

TOWN OF ISLIP Budget Preparation Publication

BUD4050 1.0 Page 9 of 314 Prepared By: JLUDWIG

Alt. Sort Table:

Account Description	2013 Actual	2014 Actual	Original 2015 Budget	Adjusted 2015 Budget	2015 Actual Per 1-9	2016 DEPT REQ Stage	2016 COMP MTGS Stage	2016 TENT BUD Stage	2016 PREL BUD Stage
Fund A GENERAL F	UND								
Type R Revenue									
Group									
A.0000.02653.03 SHELLFISH SALES.D.E.C.	1,808.10	0.00	0.00	0.00	0.00	0.00	20,000.00	20,000.00	20,000.00
A.0000.02655.09 MINOR SALES.GENERAL	4,405.76	3,047.75	4,000.00	4,000.00	2,458.50	3,000.00	3,000.00	3,000.00	3,000.00
A.0000.02660.05 SURPLUS LAND/REAL PROP. SALES.PLANNING	1,215,703.01	3,615,255.00	0.00	0.00	0.00	0.00	0.00	0.00	0.00
A.0000.02660.09 SURPLUS LAND/REAL PROP. SALES.GENERAL	1,120.00	790,145.00	1,000,000.00	1,000,000.00	3,390,101.00	0.00	0.00	0.00	0.00
A.0000.02680.09 INS. RECOVERIES.GENERAL	1,599,489.01	449,334.55	7,500.00	7,500.00	9,602.01	4,000.00	4,000.00	4,000.00	4,000.00
A.0000.02681.09 INDIVIDUAL HEALTH INS.PMTGENERAL	1,501,685.19	1,386,005.81	1,400,000.00	1,400,000.00	970,441.74	1,321,000.00	1,321,000.00	1,321,000.00	1,321,000.00
A.0000.02682.09 HEALTH INSURANCE EMPLOYEE CONTRIBUTION.GENERAL	121,659.38	154,716.79	150,000.00	150,000.00	138,892.07	185,000.00	185,000.00	185,000.00	185,000.00
A.0000.02690.09 DEMOLITION REIMB GENERAL	13,792.90	51,379.57	20,000.00	20,000.00	37,060.93	20,000.00	20,000.00	20,000.00	20,000.00
A.0000.02701.09 REF. PR. YR. APPROGENERAL	99,155.76	26,782.15	0.00	0.00	273,028.16	0.00	0.00	0.00	0.00
A.0000.02702.09 REIMBSMT FM RES RECOVERY.GENERAL	8,993,915.00	9,041,076.00	8,800,000.00	8,800,000.00	6,750,000.00	9,000,000.00	9,000,000.00	9,000,000.00	9,000,000.00
A.0000.02704.08 DONATIONS-NUTR.PRG-B.SHUMAN SERVICES	51,843.82	51,221.53	40,000.00	40,000.00	39,759.17	45,000.00	45,000.00	45,000.00	45,000.00
A.0000.02705.09 GIFTS & DONATIONS.GENERAL	12,722.39	9,514.00	0.00	33,040.00	44,678.30	0.00	0.00	0.00	0.00
A.0000.02706.08 EISEP DONATIONS.HUMAN SERVICES	55.00	35.00	100.00	100.00	35.00	0.00	0.00	0.00	0.00
A.0000.02707.08 EISEP COST SHARING.HUMAN SERVICES	8,027.86	6,575.69	6,000.00	6,000.00	3,549.21	6,000.00	6,000.00	6,000.00	6,000.00
A.0000.02710.08 SR CITIZEN TRANS DONATIONS.HUMAN SERVICES	0.00	0.00	0.00	0.00	0.00	500.00	500.00	500.00	500.00
A.0000.02770.03 MISCELLANEOUS INCOME.D.E.C.	0.00	0.00	750.00	750.00	0.00	750.00	0.00	0.00	0.00
A.0000.02770.09									

Report Date: 10/14/2015

Account Table:
Alt. Sort Table:

TOWN OF ISLIP Budget Preparation Publication

BUD4050 1.0 Page 10 of 314 Prepared By: JLUDWIG

Account Description	2013 Actual	2014 Actual	Original 2015 Budget	Adjusted 2015 Budget	2015 Actual Per 1-9	2016 DEPT REQ Stage	2016 COMP MTGS Stage	2016 TENT BUD Stage	2016 PREL BUD Stage
•	AL FUND								
Type R Revenue	е								
Group									
A.0000.02770.09 MISCELLANEOUS INCOME.GENERAL	29,338.66	271,329.67	8,500.00	8,500.00	56,714.27	8,000.00	8,000.00	8,000.00	8,000.00
A.0000.02773.09 JUDGEMENTS & CLAIMS.GENERAL	1,550.30	1,020.45	0.00	0.00	0.00	0.00	0.00	0.00	0.00
A.0000.02775.09 REIMBURSE.FROM HOUS/AUTHORITY.GENERAL	950.91	0.00	0.00	0.00	0.00	0.00	0.00	0.00	0.00
A.0000.02801.09 INTERFUND REVENUE.GENERAL	0.00	113,922.22	114,000.00	114,000.00	0.00	115,500.00	115,500.00	115,500.00	115,500.00
A.0000.02805.09 ADM. SVC. TO SPEC. DISTGENERAL	4,059,863.00	3,984,402.00	4,423,352.00	4,423,352.00	2,211,676.00	4,192,796.00	4,192,796.00	4,192,796.00	4,192,796.00
A.0000.02808.04 IDA PENALTIES.I.D.A.	17,629.62	11,700.15	12,000.00	12,000.00	11,157.86	8,000.00	8,000.00	8,000.00	8,000.00
A.0000.02999.07 GAS REIMBURSEMENT - OTHER.D.P.W	0.00	239.69	0.00	0.00	0.00	0.00	0.00	0.00	0.00
A.0000.03005.09 MORTGAGE TAX.GENERAL	7,142,566.59	6,645,250.66	7,100,000.00	7,100,000.00	5,142,561.05	6,900,000.00	6,900,000.00	6,900,000.00	6,900,000.00
A.0000.03008.09 MISCELLANEOUS GRANTS.GENERAL	7,500.00	54,337.50	0.00	3,000.00	25,662.50	0.00	0.00	0.00	0.00
A.0000.03305.03 CVAP GRANT.D.E.C.	18,830.97	5,000.00	5,000.00	5,000.00	5,000.00	5,000.00	5,000.00	5,000.00	5,000.00
A.0000.03510.09 REIMB FROM FEMA-STATE.GENERAL	7,367.99	339.13	0.00	0.00	0.00	0.00	0.00	0.00	0.00
A.0000.03818.08 THERAPEUTIC DANCE PRGRM.HUMAN SERVICES	9,222.00	8,804.00	9,520.00	9,520.00	9,378.00	9,520.00	9,520.00	9,520.00	9,520.00
A.0000.03820.08 RESIDENTIAL REPAIR FEES	21,482.05	23,865.08	20,000.00	20,000.00	9,084.08	20,000.00	20,000.00	20,000.00	20,000.00
A.0000.03827.08 YOUTH SERVICES.HUMAN SERVICES	503,870.96	345,199.02	510,000.00	510,000.00	173,214.41	509,000.00	509,000.00	509,000.00	509,000.00
A.0000.03828.08 DAY CARE BUDGET-OMRDD.HUMAN SERVICES	1,916.00	0.00	0.00	0.00	0.00	0.00	0.00	0.00	0.00
A.0000.03829.08 YOUTH BUREAU. HUMAN SERVICES	19,001.00	0.00	19,000.00	19,000.00	0.00	0.00	0.00	0.00	0.00
A.0000.03833.08 EISEP GRANT.HUMAN SERVICES	76,012.20	58,092.10	85,000.00	85,000.00	18,069.63	75,000.00	75,000.00	75,000.00	75,000.00
A.0000.03838.08									

Report Date: 10/14/2015

Account Table:

TOWN OF ISLIP
Budget Preparation Publication

BUD4050 1.0 Page 11 of 314 Prepared By: JLUDWIG

Alt. Sort Table:

Account Description	2013 Actual	2014 Actual	Original 2015 Budget	Adjusted 2015 Budget	2015 Actual Per 1-9	2016 DEPT REQ Stage	2016 COMP MTGS Stage	2016 TENT BUD Stage	2016 PREL BUD Stage
Fund A GENERAL F	UND								
Type R Revenue									
Group									
A.0000.03838.08 AAA/TRANSPORTATION.HUMAN SERVICES	0.00	0.00	0.00	0.00	2,404.80	0.00	0.00	0.00	0.00
A.0000.03840.08 YES CONTRACTS.HUMAN SERVICES	1,010,681.60	919,130.99	750,000.00	1,079,000.00	691,638.40	750,000.00	750,000.00	750,000.00	750,000.00
A.0000.04011.03 FED CONTRIB. FISH & WILDLIFE.D.E.C.	47,474.00	55,716.00	40,000.00	40,000.00	52,148.00	40,000.00	40,000.00	40,000.00	40,000.00
A.0000.04510.09 REIMB. FROM FEMA-FEDGENERAL	1,506,718.70	66,921.38	0.00	0.00	(57,030.20)	0.00	0.00	0.00	0.00
A.0000.04511.08 FEDL AID TITLE III (A7622).HUMAN SERVICES	338,354.68	356,439.44	353,000.00	353,000.00	233,494.17	439,000.00	439,000.00	439,000.00	439,000.00
A.0000.05031.09 INTERFUND TRANSFERS.GENERAL	415,700.13	900,546.94	0.00	0.00	46,785.26	0.00	0.00	0.00	0.00
Total Group									
	(77,941,236.72)	(83,484,741.86)	(91,052,683.00)	(91,417,723.00)	(72,766,278.94)	(94,398,158.00)	(91,305,957.00)	(91,314,957.00)	(91,197,957.00)
Total Dept 0000									
	(77,941,236.72)	(83,484,741.86)	(91,052,683.00)	(91,417,723.00)	(72,766,278.94)	(94,398,158.00)	(91,305,957.00)	(91,314,957.00)	(91,197,957.00)
Total Type R Revenue									
	(77,941,236.72)	(83,484,741.86)	(91,052,683.00)	(91,417,723.00)	(72,766,278.94)	(94,398,158.00)	(91,305,957.00)	(91,314,957.00)	(91,197,957.00)

Report Date: 10/14/2015

Account Table:
Alt. Sort Table:

TOWN OF ISLIP Budget Preparation Publication

Page 12 of 314 Prepared By: JLUDWIG

BUD4050 1.0

Account Description	2013 Actual	2014 Actual	Original 2015 Budget	Adjusted 2015 Budget	2015 Actual Per 1-9	2016 DEPT REQ Stage	2016 COMP MTGS Stage	2016 TENT BUD Stage	2016 PREL BUD Stage
Fund A Type E Dept 1010 Group 1	GENERAL FUND Expense TOWN BOARD PERSONAL SERVICES								
A.1010.10100 COUNCILPERSON	309,987.68	309,987.68	308,800.00	308,800.00	222,096.16	308,800.00	308,800.00	308,800.00	308,800.00
A.1010.10106 LEGISLATIVE SECRETARY	109,831.02	112,429.71	140,000.00	140,000.00	83,724.57	149,000.00	135,000.00	135,000.00	135,000.00
A.1010.10109 CHIEF LEGISLATIVE AIDE	607.68	42,718.72	85,000.00	61,000.00	0.00	85,000.00	42,500.00	42,500.00	42,500.00
A.1010.10110 LEGISLATIVE AIDE	89,272.14	62,084.62	62,000.00	64,900.00	46,206.92	66,000.00	66,000.00	66,000.00	66,000.00
A.1010.11040 ADMINISTRATIVE ASSISTANT	70,607.77	72,291.59	71,000.00	71,000.00	53,087.39	73,900.00	73,900.00	73,900.00	73,900.00
A.1010.19990 PART TIME REGULAR	34,355.52	30,548.19	40,000.00	37,100.00	3,857.36	40,000.00	40,000.00	40,000.00	40,000.00
A.1010.19991 PART TIME SUMMER	16,026.30	17,272.38	27,000.00	27,000.00	5,321.00	27,000.00	27,000.00	27,000.00	27,000.00
Total Group 1 PERSONAL SERVICES									
	630,688.11	647,332.89	733,800.00	709,800.00	414,293.40	749,700.00	693,200.00	693,200.00	693,200.00
Group 4	CONTRACTUAL EXPENSE								
A.1010.41000 OFFICE SUPPLIES	325.72	828.75	2,000.00	2,000.00	0.00	2,000.00	2,000.00	2,000.00	2,000.00
A.1010.44000 PRINTING	58.00	105.00	1,000.00	1,000.00	86.00	1,000.00	1,000.00	1,000.00	1,000.00
A.1010.46900 MISCELLANEOUS & TRAVEL	100.00	189.00	1,000.00	1,000.00	45.00	1,000.00	1,000.00	1,000.00	1,000.00
Total Group 4 CONTRACTUAL EXPENSE									
	483.72	1,122.75	4,000.00	4,000.00	131.00	4,000.00	4,000.00	4,000.00	4,000.00
Total Dept 1010 TOWN BOARD									
	631,171.83	648,455.64	737,800.00	713,800.00	414,424.40	753,700.00	697,200.00	697,200.00	697,200.00

Report Date: 10/14/2015

Account Table:
Alt. Sort Table:

TOWN OF ISLIP Budget Preparation Publication

BUD4050 1.0 Page 13 of 314

Prepared By: JLUDWIG

Account Description		2013 Actual	2014 Actual	Original 2015 Budget	Adjusted 2015 Budget	2015 Actual Per 1-9	2016 DEPT REQ Stage	2016 COMP MTGS Stage	2016 TENT BUD Stage	2016 PREL BUD Stage
Fund A Type E Dept 1220 Group 1	GENERAL FUND Expense SUPERVISOR'S OFFIC PERSONAL SERVICE						•	<u> </u>	<u> </u>	
A.1220.10010 TOWN SUPERVISOR	69	,778.71	51,250.10	102,500.00	85,500.00	57,163.35	102,500.00	102,500.00	102,500.00	102,500.00
A.1220.10018 CHIEF OF STAFF		,461.27	0.00	0.00	61,000.00	54,854.39	87,500.00	87,500.00	89,500.00	89,500.00
A.1220.10020 SECRETARY TO THE SUPERV	ISOR 43	,214.42	44,169.23	44,000.00	44,000.00	29,718.88	47,500.00	47,500.00	47,500.00	47,500.00
A.1220.10044 EXECUTIVE ASSISTANT TO TI SUPERVISOR	HE 32	,912.06	86,717.18	83,000.00	83,000.00	59,695.99	83,000.00	83,000.00	87,000.00	87,000.00
A.1220.10052 INTERGOVERNMENTAL RELA COORDINATOR	TIONS 3	,653.70	0.00	0.00	0.00	0.00	40,000.00	0.00	0.00	0.00
A.1220.10056 ADA COMPLIANCE SPECIALIS	T 11	,191.86	1,162.04	0.00	0.00	0.00	12,000.00	0.00	0.00	0.00
A.1220.10120 CITIZENS ADVOCATE	83	,208.46	69,575.73	90,000.00	89,959.56	47,154.33	99,000.00	99,000.00	99,000.00	99,000.00
A.1220.11005 ACCOUNT CLERK-TYPIST	35	,094.04	37,728.55	38,900.00	38,900.00	29,087.85	42,500.00	42,500.00	42,500.00	42,500.00
A.1220.11360 CLERK TYPIST	2	,126.08	5,995.84	0.00	0.00	0.00	0.00	0.00	0.00	0.00
A.1220.11940 NEIGHBORHOOD AIDE	123	,979.44	112,905.31	129,800.00	129,800.00	96,985.88	140,800.00	140,800.00	140,800.00	140,800.00
A.1220.19650 OVERTIME		0.00	146.17	0.00	0.00	189.02	0.00	0.00	0.00	0.00
A.1220.19990 PART TIME REGULAR	5	,833.52	4,053.00	0.00	0.00	0.00	0.00	0.00	0.00	0.00
A.1220.19991 PART TIME SUMMER	6	,744.64	0.00	0.00	0.00	2,463.92	0.00	0.00	3,000.00	3,000.00
Total Group 1 PERSONAL SERVICES										
	469	,198.20	413,703.15	488,200.00	532,159.56	377,313.61	654,800.00	602,800.00	611,800.00	611,800.00
Group 4	CONTRACTUAL EXPE	ENSE								
A.1220.41000 OFFICE SUPPLIES	1	,462.26	663.14	1,900.00	2,208.00	536.93	2,200.00	2,200.00	2,200.00	2,200.00
A.1220.44040 PRINTING & ADVERTISING		477.00	754.50	1,800.00	1,800.00	791.49	1,800.00	1,800.00	1,800.00	1,800.00

Report Date: 10/14/2015

Account Table:

TOWN OF ISLIP
Budget Preparation Publication

BUD4050 1.0 Page 14 of 314 Prepared By: JLUDWIG

Alt. Sort Table:

Account Description	2013 Actual	2014 Actual	Original 2015 Budget	Adjusted 2015 Budget	2015 Actual Per 1-9	2016 DEPT REQ Stage	2016 COMP MTGS Stage	2016 TENT BUD Stage	2016 PREL BUD Stage
Fund A Type E Dept 1220 Group 4	GENERAL FUND Expense SUPERVISOR'S OFFICE CONTRACTUAL EXPENSE								,
A.1220.46900 MISCELLANEOUS & TRAVEL	300.00	204.74	700.00	700.00	483.00	700.00	700.00	700.00	700.00
Total Group 4 CONTRACTUAL EXPENSE	2,239.26	1,622.38	4,400.00	4,708.00	1,811.42	4,700.00	4,700.00	4,700.00	4,700.00
Total Dept 1220 SUPERVISOR'S OFFICE	471,437.46	415,325.53	492,600.00	536,867.56	379,125.03	659,500.00	607,500.00	616,500.00	616,500.00

Report Date: 10/14/2015

Account Table:

TOWN OF ISLIP Budget Preparation Publication

BUD4050 1.0 Page 15 of 314 Prepared By: JLUDWIG

Alt. Sort Table:

Account Description	2013 Actual	2014 Actual	Original 2015 Budget	Adjusted 2015 Budget	2015 Actual Per 1-9	2016 DEPT REQ Stage	2016 COMP MTGS Stage	2016 TENT BUD Stage	2016 PREL BUD Stage
Fund A Type E Dept 1221 Group 1	GENERAL FUND Expense RECORDS ADMINISTRATION PERSONAL SERVICES								
A.1221.11920 MICROGRAPHICS OPERATOR	40,452.19	9,965.04	0.00	0.00	0.00	0.00	0.00	0.00	0.00
A.1221.11922 RECORDS MANAGEMENT AS	SISTANT 0.00	14,481.25	26,400.00	26,400.00	19,743.45	28,900.00	28,900.00	28,900.00	28,900.00
A.1221.19650 OVERTIME	0.00	0.00	100.00	100.00	0.00	100.00	100.00	100.00	100.00
A.1221.19990 PART TIME REGULAR	5,468.00	5,838.00	13,000.00	13,000.00	0.00	10,000.00	0.00	0.00	0.00
A.1221.19991 PART TIME SUMMER	1,872.00	4,278.00	6,600.00	6,600.00	0.00	0.00	0.00	0.00	0.00
Total Group 1 PERSONAL SERVICES									
	47,792.19	34,562.29	46,100.00	46,100.00	19,743.45	39,000.00	29,000.00	29,000.00	29,000.00
Group 4	CONTRACTUAL EXPENSE								
A.1221.41000 OFFICE SUPPLIES	220.70	1,053.30	1,600.00	1,516.00	1,093.68	2,000.00	1,500.00	1,500.00	1,500.00
A.1221.45350 EDUCATION & SEMINARS	0.00	0.00	250.00	250.00	0.00	250.00	250.00	250.00	250.00
A.1221.46900 MISCELLANEOUS & TRAVEL	0.00	471.00	0.00	84.00	84.00	0.00	0.00	0.00	0.00
Total Group 4 CONTRACTUAL EXPENSE									
	220.70	1,524.30	1,850.00	1,850.00	1,177.68	2,250.00	1,750.00	1,750.00	1,750.00
Total Dept 1221 RECORDS ADMINISTRATION									
	48,012.89	36,086.59	47,950.00	47,950.00	20,921.13	41,250.00	30,750.00	30,750.00	30,750.00

Report Date: 10/14/2015

Account Table:

TOWN OF ISLIP Budget Preparation Publication

BUD4050 1.0 Page 16 of 314 Prepared By: JLUDWIG

Alt. Sort Table:

Account Description		2013 Actual	2014 Actual	Original 2015 Budget	Adjusted 2015 Budget	2015 Actual Per 1-9	2016 DEPT REQ Stage	2016 COMP MTGS Stage	2016 TENT BUD Stage	2016 PREL BUD Stage
Fund A	GENERAL FUND									
Type E	Expense									
Dept 1223	PUBLIC INFORMA	ATION OFFICE								
Group 1	PERSONAL SERV	VICES								
A.1223.10030 SECRETARY TO DEPUTY SU	PERVISOR	30,885.56	36,075.67	0.00	0.00	0.00	36,000.00	18,000.00	18,000.00	18,000.00
A.1223.10115 PUBLIC INFORMATION OFFICE	CER	28,560.96	21,104.36	59,000.00	60,418.25	16,168.05	59,000.00	29,500.00	29,500.00	29,500.00
A.1223.10119 TOWN MGMNT SERVICES ADMINISTRATOR		50,135.20	0.00	0.00	0.00	0.00	50,000.00	0.00	0.00	0.00
A.1223.11744 GRAPHIC ARTS AIDE		63,977.99	68,779.62	71,000.00	71,000.00	53,087.43	73,900.00	73,900.00	73,900.00	73,900.00
A.1223.11940 NEIGHBORHOOD AIDE		78,302.49	84,176.48	86,900.00	86,900.00	64,905.82	94,900.00	94,900.00	94,900.00	94,900.00
A.1223.19650 OVERTIME		0.00	456.47	0.00	0.00	0.00	0.00	0.00	0.00	0.00
A.1223.19990 PART TIME REGULAR		9,015.00	10,572.00	10,000.00	10,000.00	3,892.50	10,000.00	10,000.00	10,000.00	10,000.00
A.1223.19991 PART TIME SUMMER		3,937.50	4,642.50	7,000.00	7,000.00	3,937.50	7,000.00	7,000.00	7,000.00	7,000.00
Total Group 1 PERSONAL SERVICES										
		264,814.70	225,807.10	233,900.00	235,318.25	141,991.30	330,800.00	233,300.00	233,300.00	233,300.00
Group 2	EQUIPMENT & CA	APITAL OUTLA	(
A.1223.22200 OFFICE EQUIPMENT		1,818.85	0.00	2,000.00	0.00	0.00	2,000.00	2,000.00	2,000.00	2,000.00
A.1223.22500 OTHER EQUIPMENT		1,537.29	0.00	1,500.00	3,500.00	3,100.00	1,500.00	1,500.00	1,500.00	1,500.00
Total Group 2 EQUIPMENT & CAPITAL OUT	LAY									
		3,356.14	0.00	3,500.00	3,500.00	3,100.00	3,500.00	3,500.00	3,500.00	3,500.00
Group 4	CONTRACTUAL E	EXPENSE								
A.1223.41000 OFFICE SUPPLIES		1,939.90	1,354.05	3,500.00	4,800.00	4,228.28	3,500.00	3,500.00	3,500.00	3,500.00
A.1223.41020 PHOTO SUPPLIES		629.55	120.97	2,000.00	2,000.00	500.00	2,000.00	2,000.00	2,000.00	2,000.00
A.1223.44040				·	•					* *

Report Date: 10/14/2015

Account Table:

TOWN OF ISLIP Budget Preparation Publication

BUD4050 1.0 Page 17 of 314 Prepared By: JLUDWIG

Alt. Sort Table:

Account Description	2013 Actual	2014 Actual	Original 2015 Budget	Adjusted 2015 Budget	2015 Actual Per 1-9	2016 DEPT REQ Stage	2016 COMP MTGS Stage	2016 TENT BUD Stage	2016 PREL BUD Stage
Fund A Type E Dept 1223 Group 4	GENERAL FUND Expense PUBLIC INFORMATION OFFICE CONTRACTUAL EXPENSE								
A.1223.44040 PRINTING & ADVERTISING	23,829.93	12,822.36	25,500.00	27,199.79	13,417.22	28,000.00	28,000.00	28,000.00	28,000.00
A.1223.44045 CABLE ACCESS SHOW	0.00	0.00	2,000.00	2,000.00	0.00	2,000.00	2,000.00	2,000.00	2,000.00
A.1223.44120 EQUIPMENT REPAIR	0.00	0.00	1,500.00	1,500.00	0.00	1,800.00	1,800.00	1,800.00	1,800.00
A.1223.45000 OUTSIDE PROFESSIONAL	150.00	12,000.00	4,500.00	28,500.00	16,000.00	16,000.00	16,000.00	16,000.00	16,000.00
A.1223.46900 MISCELLANEOUS & TRAVEL	654.46	309.35	1,500.00	200.00	154.28	1,500.00	1,500.00	1,500.00	1,500.00
A.1223.46903 PUBLIC MEETINGS	45.31	0.00	1,000.00	1,000.00	0.00	1,000.00	1,000.00	1,000.00	1,000.00
Total Group 4 CONTRACTUAL EXPENSE									
	27,249.15	26,606.73	41,500.00	67,199.79	34,299.78	55,800.00	55,800.00	55,800.00	55,800.00
Total Dept 1223 PUBLIC INFORMATION OFFICE	CE CONTRACTOR								
	295,419.99	252,413.83	278,900.00	306,018.04	179,391.08	390,100.00	292,600.00	292,600.00	292,600.00

Report Date: 10/14/2015

Account Table:

TOWN OF ISLIP
Budget Preparation Publication

BUD4050 1.0 Page 18 of 314 Prepared By: JLUDWIG

Alt. Sort Table:

2013 Actual	2014 Actual	Original 2015 Budget	Adjusted 2015 Budget	2015 Actual Per 1-9	2016 DEPT REQ Stage	2016 COMP MTGS Stage	2016 TENT BUD Stage	2016 PREL BUD Stage
GENERAL FUND								
•	ANCE							
24,780.00	24,965.85	26,000.00	26,000.00	19,142.55	27,000.00	27,000.00	27,000.00	27,000.00
24 790 00	24 065 05	26 000 00	26 000 00	10 142 55	27 000 00	27 000 00	27 000 00	27,000.00
TANCE							· 	27,000.00
	GENERAL FUND Expense DEPT. OF EMPLOYEE ASSISTA CONTRACTUAL EXPENSE 24,780.00	Actual Actual	2013 2014 2015 Actual Actual Budget GENERAL FUND Expense DEPT. OF EMPLOYEE ASSISTANCE CONTRACTUAL EXPENSE 24,780.00 24,965.85 26,000.00 TANCE	2013 2014 2015 2015 Budget	2013 2014 2015 2015 2015 Actual Actual Budget Budget Per 1-9	2013 2014 2015 2015 Actual DEPT REQ	2013 2014 2015 2015 Actual DEPT REQ COMP MTGS	2013 2014 2015 2015 Budget Per 1-9 DEPT REQ COMP MTGS Stage Stage

Report Date: 10/14/2015

Account Table:
Alt. Sort Table:

TOWN OF ISLIP Budget Preparation Publication

BUD4050 1.0 Page 19 of 314 Prepared By: JLUDWIG

Account	2013 Actual	2014 Actual	Original 2015 Budget	Adjusted 2015 Budget	2015 Actual Per 1-9	2016 DEPT REQ Stage	2016 COMP MTGS Stage	2016 TENT BUD Stage	2016 PREL BUD Stage
Description Fund A	GENERAL FUND	Actual	Duuget	Budget	1611-9	Stage	Jiage	Stage	Stage
	Expense								
• •	COMPTROLLER'S OFFICE								
Group 1	PERSONAL SERVICES								
A.1315.10220 COMPTROLLER	101,388.46	101,388.44	101,000.00	101,000.00	72,642.00	101,000.00	101,000.00	101,000.00	101,000.00
A.1315.10225 DEPUTY COMPTROLLER	0.00	0.00	0.00	50,884.69	29,615.30	70,000.00	70,000.00	70,000.00	70,000.00
A.1315.10230 SECRETARY TO THE COMPTRO	OLLER 72,092.35	24,994.03	0.00	0.00	0.00	0.00	0.00	0.00	0.00
A.1315.10233 SENIOR ACCOUNTANT	38,677.02	0.00	0.00	0.00	0.00	0.00	0.00	0.00	0.00
A.1315.10403 EXECUTIVE ASSISTANT TO TH COMPTROLLER	E 67,257.67	66,999.97	67,000.00	67,000.00	48,188.03	67,000.00	67,000.00	67,000.00	67,000.00
A.1315.10536 MUNICIPAL PARKING ADMINIS	TRATOR 0.00	8,885.16	70,000.00	23,711.45	23,711.45	0.00	0.00	0.00	0.00
A.1315.11000 ACCOUNT CLERK	38,686.66	41,589.96	42,900.00	42,900.00	32,072.37	46,100.00	46,100.00	46,100.00	46,100.00
A.1315.11250 BUDGET TECHNICIAN	70,607.80	72,291.57	71,000.00	71,000.00	53,087.37	73,900.00	73,900.00	73,900.00	73,900.00
A.1315.11886 MANAGEMENT TECHNICIAN	47,621.06	51,199.08	52,800.00	52,800.00	39,477.57	57,700.00	57,700.00	57,700.00	57,700.00
A.1315.12080 PRINCIPAL ACCOUNT CLERK	67,176.90	120,834.50	132,300.00	132,300.00	98,900.54	140,800.00	140,800.00	140,800.00	140,800.00
A.1315.12120 PRINCIPAL CLERK	54,417.30	55,714.85	54,700.00	54,700.00	40,915.58	56,900.00	56,900.00	56,900.00	56,900.00
A.1315.12440 SECRETARIAL ASSISTANT	61,979.95	63,457.19	62,300.00	62,300.00	46,600.40	64,800.00	64,800.00	64,800.00	64,800.00
A.1315.12460 SENIOR ACCOUNT CLERK	54,417.29	10,194.37	0.00	0.00	0.00	0.00	0.00	0.00	0.00
A.1315.12461 SENIOR ACCOUNT CLERK TYP	IST 54,417.29	55,714.87	54,700.00	54,700.00	40,915.59	56,900.00	56,900.00	56,900.00	56,900.00
A.1315.19650 OVERTIME	175.40	771.45	500.00	500.00	701.18	500.00	500.00	500.00	500.00
A.1315.19990 PART TIME REGULAR	18,810.00	36,075.00	37,500.00	37,500.00	20,940.00	36,400.00	36,400.00	36,400.00	36,400.00
A.1315.19991 PART TIME SUMMER	7,350.00	18,787.50	37,500.00	37,500.00	19,155.00	33,000.00	33,000.00	33,000.00	33,000.00
Total Group 1									

Report Date: 10/14/2015

Account Table: Alt. Sort Table:

TOWN OF ISLIP Budget Preparation Publication

BUD4050 1.0 Page 20 of 314 Prepared By: JLUDWIG

Account Description	2013 Actual	2014 Actual	Original 2015 Budget	Adjusted 2015 Budget	2015 Actual Per 1-9	2016 DEPT REQ Stage	2016 COMP MTGS Stage	2016 TENT BUD Stage	2016 PREL BUD Stage
Fund A	GENERAL FUND								
Type E	Expense								
Dept 1315	COMPTROLLER'S OFFICE								
Group 1	PERSONAL SERVICES								
PERSONAL SERVICES	755,075.15	728,897.94	784,200.00	788,796.14	566,922.38	805,000.00	805,000.00	805,000.00	805,000.00
Group 2	EQUIPMENT & CAPITAL OUTLA	ΛY							
A.1315.22100 FURNITURE & FIXTURES	1,657.80	0.00	0.00	0.00	0.00	0.00	0.00	0.00	0.00
A.1315.22200 OFFICE EQUIPMENT	0.00	715.00	0.00	0.00	0.00	0.00	0.00	0.00	0.00
Total Group 2 EQUIPMENT & CAPITAL OUT	LAY								
	1,657.80	715.00	0.00	0.00	0.00	0.00	0.00	0.00	0.00
Group 4	CONTRACTUAL EXPENSE								
A.1315.41000 OFFICE SUPPLIES	1,192.70	1,382.74	2,500.00	2,500.00	705.53	2,500.00	2,500.00	2,500.00	2,500.00
A.1315.44000 PRINTING.	1,575.30	1,583.10	1,400.00	1,400.00	508.20	1,800.00	1,800.00	1,800.00	1,800.00
A.1315.45350 EDUCATION & SEMINARS	1,255.00	735.00	1,200.00	1,050.00	840.00	1,200.00	1,200.00	1,200.00	1,200.00
A.1315.46450 MEMBERSHIPS	610.00	1,072.00	1,000.00	850.00	0.00	1,000.00	1,000.00	1,000.00	1,000.00
A.1315.46900 MISCELLANEOUS & TRAVEL.	602.18	1,778.95	1,000.00	1,300.00	1,287.19	1,500.00	1,500.00	1,500.00	1,500.00
Total Group 4 CONTRACTUAL EXPENSE									
	5,235.18	6,551.79	7,100.00	7,100.00	3,340.92	8,000.00	8,000.00	8,000.00	8,000.00
Total Dept 1315 COMPTROLLER'S OFFICE									
	761,968.13	736,164.73	791,300.00	795,896.14	570,263.30	813,000.00	813,000.00	813,000.00	813,000.00

Report Date: 10/14/2015

Account Table:
Alt. Sort Table:

TOWN OF ISLIP Budget Preparation Publication

BUD4050 1.0 Page 21 of 314 Prepared By: JLUDWIG

Account Description	201: Actua		Original 2015 Budget	Adjusted 2015 Budget	2015 Actual Per 1-9	2016 DEPT REQ Stage	2016 COMP MTGS Stage	2016 TENT BUD Stage	2016 PREL BUD Stage
Fund A	GENERAL FUND								
Type E	Expense								
Dept 1330	TAX RECEIVER'S OFFICE								
Group 1	PERSONAL SERVICES								
A.1330.10200 TAX RECEIVER	77,095.38	77,095.38	76,800.00	76,800.00	55,236.06	76,800.00	76,800.00	76,800.00	76,800.00
A.1330.10205 DEPUTY TAX RECEIVER	56,717.30	60,230.77	60,000.00	60,000.00	43,152.12	64,000.00	60,000.00	60,000.00	60,000.00
A.1330.10210 SECRETARY TO TAX RECEIVE	ER 34,358.29	40,153.83	40,000.00	40,000.00	28,768.08	42,000.00	40,000.00	40,000.00	40,000.00
A.1330.10211 EXECUTIVE ASSISTANT TO TARECEIVER	AX 16,974.36	38,371.83	47,967.00	0.00	0.00	39,500.00	19,750.00	19,750.00	19,750.00
A.1330.11000 ACCOUNT CLERK	4,551.00	51,722.27	67,200.00	0.00	0.00	33,300.00	17,500.00	17,500.00	17,500.00
A.1330.11001 ACCOUNTANT	39,606.79	74.17	0.00	0.00	0.00	0.00	0.00	0.00	0.00
A.1330.11005 ACCOUNT CLERK-TYPIST	0.00	11,972.62	0.00	68,443.01	44,378.99	73,400.00	54,200.00	54,200.00	54,200.00
A.1330.11210 ASSISTANT TO TOWN TAX RE	ECEIVER 0.00	9,779.64	0.00	14,017.63	14,017.63	0.00	0.00	0.00	0.00
A.1330.11295 CASHIER	16,627.71	2,641.19	0.00	0.00	0.00	0.00	0.00	0.00	0.00
A.1330.11360 CLERK TYPIST	42,033.87	0.00	0.00	0.00	0.00	0.00	0.00	0.00	0.00
A.1330.12460 SENIOR ACCOUNT CLERK	50,001.42	55,714.87	54,700.00	54,700.00	24,505.60	0.00	0.00	0.00	0.00
A.1330.12660 SENIOR CLERK TYPIST	23,747.86	0.00	0.00	33,949.37	18,782.95	44,600.00	44,600.00	44,600.00	44,600.00
A.1330.19650 OVERTIME	977.07	320.58	500.00	500.00	0.00	500.00	500.00	500.00	500.00
A.1330.19990 PART TIME REGULAR	8,284.00	13,249.50	25,000.00	25,000.00	8,568.75	0.00	0.00	0.00	0.00
A.1330.19991 PART TIME SUMMER	3,345.00	6,236.25	7,500.00	7,500.00	6,225.00	7,500.00	0.00	0.00	0.00
A.1330.19994 PART TIME SEASONAL	52,205.72	70,211.83	35,000.00	35,000.00	59,036.27	35,000.00	60,000.00	60,000.00	60,000.00
Total Group 1 PERSONAL SERVICES									
	426,525.77	437,774.73	414,667.00	415,910.01	302,671.45	416,600.00	373,350.00	373,350.00	373,350.00

Report Date: 10/14/2015

Account Table:
Alt. Sort Table:

TOWN OF ISLIP Budget Preparation Publication

BUD4050 1.0 Page 22 of 314 Prepared By: JLUDWIG

Account Description	2013 Actual	2014 Actual	Original 2015 Budget	Adjusted 2015 Budget	2015 Actual Per 1-9	2016 DEPT REQ Stage	2016 COMP MTGS Stage	2016 TENT BUD Stage	2016 PREL BUD Stage
Fund A Type E Dept 1330 Group 1	GENERAL FUND Expense TAX RECEIVER'S OFFICE PERSONAL SERVICES								
Group 2	EQUIPMENT & CAPITAL OUTL	AY							
A.1330.22200 OFFICE EQUIPMENT	0.00	0.00	0.00	1,900.00	1,781.50	0.00	0.00	0.00	0.00
Total Group 2 EQUIPMENT & CAPITAL OUT	_AY								
	0.00	0.00	0.00	1,900.00	1,781.50	0.00	0.00	0.00	0.00
Group 4	CONTRACTUAL EXPENSE								
A.1330.41000 OFFICE SUPPLIES	1,036.76	897.06	2,500.00	3,776.04	1,803.54	2,500.00	2,500.00	2,500.00	2,500.00
A.1330.44000 PRINTING	1,633.00	14,690.20	20,000.00	20,431.00	9,169.25	20,000.00	20,000.00	20,000.00	20,000.00
A.1330.44030 LEGAL PUBLICATIONS	716.20	916.43	750.00	750.00	0.00	750.00	750.00	750.00	750.00
A.1330.44100 OFFICE EQUIPMENT - REPAIR	R 0.00	0.00	500.00	500.00	0.00	500.00	500.00	500.00	500.00
A.1330.46900 MISCELLANEOUS & TRAVEL	0.00	264.72	500.00	500.00	0.00	500.00	500.00	500.00	500.00
Total Group 4 CONTRACTUAL EXPENSE									
	3,385.96	16,768.41	24,250.00	25,957.04	10,972.79	24,250.00	24,250.00	24,250.00	24,250.00
Total Dept 1330 TAX RECEIVER'S OFFICE									
	429,911.73	454,543.14	438,917.00	443,767.05	315,425.74	440,850.00	397,600.00	397,600.00	397,600.00

Report Date: 10/14/2015

Account Table:
Alt. Sort Table:

TOWN OF ISLIP Budget Preparation Publication

BUD4050 1.0 Page 23 of 314 Prepared By: JLUDWIG

Account Description	2013 Actual	2014 Actual	Original 2015 Budget	Adjusted 2015 Budget	2015 Actual Per 1-9	2016 DEPT REQ Stage	2016 COMP MTGS Stage	2016 TENT BUD Stage	2016 PREL BUD Stage
Type E Exp Dept 1345 DE	NERAL FUND pense PARTMENT OF PURCHASING RSONAL SERVICES								
A.1345.10055 DIRECTOR OF FINANCE	58,223.06	58,223.05	58,000.00	58,000.00	41,714.09	58,000.00	58,000.00	58,000.00	58,000.00
A.1345.10080 TOWN PURCHASING DIRECTOR	5,192.10	0.00	0.00	0.00	0.00	60,000.00	0.00	0.00	0.00
A.1345.11300 CLERK	34,272.16	36,461.85	35,800.00	35,800.00	26,774.65	37,300.00	37,300.00	37,300.00	37,300.00
A.1345.12120 PRINCIPAL CLERK	54,417.29	55,714.88	54,700.00	54,700.00	40,915.60	56,900.00	56,900.00	56,900.00	56,900.00
A.1345.19650 OVERTIME	180.24	457.61	400.00	400.00	234.43	500.00	500.00	500.00	500.00
Total Group 1 PERSONAL SERVICES									
	152,284.85	150,857.39	148,900.00	148,900.00	109,638.77	212,700.00	152,700.00	152,700.00	152,700.00
Group 4 CO	NTRACTUAL EXPENSE								
A.1345.41000 OFFICE SUPPLIES	1,191.52	2,212.41	1,300.00	1,300.00	492.91	1,100.00	1,100.00	1,100.00	1,100.00
A.1345.44000 PRINTING	1,434.00	1,846.00	2,000.00	2,142.00	291.00	2,000.00	2,000.00	2,000.00	2,000.00
A.1345.44001 LEGAL NOTICES	6,438.51	3,862.94	8,000.00	8,000.00	3,886.55	9,000.00	9,000.00	9,000.00	9,000.00
A.1345.45019 PURCHASNG COOPERATIVE W/B0	OCES 2,459.00	2,508.00	2,700.00	2,700.00	0.00	2,700.00	2,650.00	2,650.00	2,650.00
A.1345.46900 MISCELLANEOUS & TRAVEL	603.54	665.95	750.00	750.00	161.00	900.00	900.00	900.00	900.00
Total Group 4 CONTRACTUAL EXPENSE									
	12,126.57	11,095.30	14,750.00	14,892.00	4,831.46	15,700.00	15,650.00	15,650.00	15,650.00
Total Dept 1345 DEPARTMENT OF PURCHASING									
	164,411.42	161,952.69	163,650.00	163,792.00	114,470.23	228,400.00	168,350.00	168,350.00	168,350.00

Report Date: 10/14/2015

Account Table:
Alt. Sort Table:

TOWN OF ISLIP Budget Preparation Publication

BUD4050 1.0 Page 24 of 314 Prepared By: JLUDWIG

Account Description	2013 Actual	2014 Actual	Original 2015 Budget	Adjusted 2015 Budget	2015 Actual Per 1-9	2016 DEPT REQ Stage	2016 COMP MTGS Stage	2016 TENT BUD Stage	2016 PREL BUD Stage
Fund A	GENERAL FUND								
Type E	Expense								
Dept 1355	ASSESSOR'S OFFICE								
Group 1	PERSONAL SERVICES								
A.1355.10140 ASSESSOR	101,388.45	101,388.45	101,000.00	102,942.30	74,584.32	101,000.00	101,000.00	101,000.00	101,000.00
A.1355.10149 EXECUTIVE ASSISTANT TO TH ASSESSOR	HE 36,105.42	19,182.07	0.00	0.00	0.00	0.00	0.00	0.00	0.00
A.1355.11100 ASSESSMENT ASSISTANTS	200,592.53	205,371.64	201,600.00	217,687.14	160,857.32	210,000.00	176,550.00	176,550.00	176,550.00
A.1355.11120 ASSISTANT TO THE ASSESSO	PR 70,607.82	72,291.58	71,000.00	71,000.00	53,087.42	73,900.00	73,900.00	73,900.00	73,900.00
A.1355.11300 CLERK	71,221.68	72,923.61	71,600.00	71,600.00	53,549.11	74,600.00	74,600.00	74,600.00	74,600.00
A.1355.11360 CLERK TYPIST	71,084.10	72,923.70	96,700.00	96,700.00	62,950.52	102,100.00	102,100.00	102,100.00	102,100.00
A.1355.12090 PRINCIPAL ASSESSMENT CLE	ERK 105,709.32	110,878.14	109,400.00	109,400.00	79,697.86	113,800.00	113,800.00	113,800.00	113,800.00
A.1355.12120 PRINCIPAL CLERK	54,417.26	55,714.87	54,700.00	54,700.00	40,915.58	56,900.00	56,900.00	56,900.00	56,900.00
A.1355.12295 REAL PROPERTY APPRAISER	II 141,215.64	144,583.18	142,000.00	142,000.00	106,174.86	147,800.00	147,800.00	147,800.00	147,800.00
A.1355.12460 SENIOR ACCOUNT CLERK	0.00	0.00	0.00	0.00	16,410.00	56,900.00	56,900.00	56,900.00	56,900.00
A.1355.12480 SENIOR ASSESSMENT ASSIST	TANT 57,136.55	58,499.24	57,500.00	57,500.00	42,959.51	59,800.00	59,800.00	59,800.00	59,800.00
A.1355.12660 SENIOR CLERK TYPIST	174,382.75	180,289.31	177,200.00	188,711.32	115,233.32	138,300.00	138,300.00	138,300.00	138,300.00
A.1355.19650 OVERTIME	7,031.25	25,477.01	15,000.00	15,000.00	18,636.85	20,000.00	20,000.00	20,000.00	20,000.00
A.1355.19990 PART TIME REGULAR	104,206.70	100,096.50	116,800.00	86,800.00	42,769.50	71,800.00	71,800.00	71,800.00	71,800.00
A.1355.19991 PART TIME SUMMER	45,123.50	47,170.00	55,000.00	55,000.00	28,037.25	55,000.00	55,000.00	55,000.00	55,000.00
Total Group 1 PERSONAL SERVICES									
	1,240,222.97	1,266,789.30	1,269,500.00	1,269,040.76	895,863.42	1,281,900.00	1,248,450.00	1,248,450.00	1,248,450.00

Report Date: 10/14/2015

Account Table:

TOWN OF ISLIP Budget Preparation Publication

BUD4050 1.0 Page 25 of 314 Prepared By: JLUDWIG

Alt. Sort Table:

Account Description	2013 Actual	2014 Actual	Original 2015 Budget	Adjusted 2015 Budget	2015 Actual Per 1-9	2016 DEPT REQ Stage	2016 COMP MTGS Stage	2016 TENT BUD Stage	2016 PREL BUD Stage
Fund A Type E Dept 1355 Group 2	GENERAL FUND Expense ASSESSOR'S OFFICE EQUIPMENT & CAPITAL OUTL	AY							
A.1355.22100 FURNITURE & FIXTURES	0.00	0.00	0.00	1,571.00	1,570.79	0.00	0.00	0.00	0.00
Total Group 2 EQUIPMENT & CAPITAL OUT									
	0.00	0.00	0.00	1,571.00	1,570.79	0.00	0.00	0.00	0.00
Group 4	CONTRACTUAL EXPENSE								
A.1355.41000 OFFICE SUPPLIES	4,302.01	4,665.11	5,000.00	3,429.00	3,159.17	5,000.00	5,000.00	5,000.00	5,000.00
A.1355.41020 PHOTO SUPPLIES	0.00	196.96	200.00	200.00	0.00	200.00	200.00	200.00	200.00
A.1355.44000 PRINTING	2,774.00	3,609.75	3,500.00	3,636.00	1,897.38	3,500.00	3,500.00	3,500.00	3,500.00
A.1355.44001 LEGAL NOTICES	518.88	641.03	750.00	850.00	810.75	750.00	750.00	750.00	750.00
A.1355.45000 OUTSIDE PROFESSIONAL	32,625.00	30,000.00	30,000.00	40,000.00	24,625.00	40,000.00	40,000.00	40,000.00	40,000.00
A.1355.45340 SUBSCRIPTION & DUES	404.00	630.50	1,200.00	1,100.00	630.00	1,200.00	1,200.00	1,200.00	1,200.00
Total Group 4 CONTRACTUAL EXPENSE									
	40,623.89	39,743.35	40,650.00	49,215.00	31,122.30	50,650.00	50,650.00	50,650.00	50,650.00
Total Dept 1355 ASSESSOR'S OFFICE									
	1,280,846.86	1,306,532.65	1,310,150.00	1,319,826.76	928,556.51	1,332,550.00	1,299,100.00	1,299,100.00	1,299,100.00

Report Date: 10/14/2015

Account Table:
Alt. Sort Table:

TOWN OF ISLIP Budget Preparation Publication

BUD4050 1.0 Page 26 of 314 Prepared By: JLUDWIG

Account	2013 Actual	2014 Actual	Original 2015 Budget	Adjusted 2015 Budget	2015 Actual Per 1-9	2016 DEPT REQ Stage	2016 COMP MTGS Stage	2016 TENT BUD	2016 PREL BUD Stage
Description Fund A	GENERAL FUND	Actual	Buaget	Budget	Per 1-9	Stage	Stage	Stage	Stage
	Expense								
••	BOARD OF ASSESSMENT REVI	EW							
•	PERSONAL SERVICES								
A.1356.19930 BOARD CHAIRMAN	9,555.00	9,555.00	9,555.00	9,555.00	6,982.50	9,555.00	9,555.00	9,555.00	9,555.00
A.1356.19940 BOARD MEMBER	31,500.00	31,348.60	31,500.00	31,500.00	17,713.80	31,500.00	31,500.00	31,500.00	31,500.00
A.1356.19950 PART TIME BOARD SECRETAR	Y 1,074.00	744.00	1,500.00	1,500.00	612.00	1,500.00	1,500.00	1,500.00	1,500.00
Total Group 1 PERSONAL SERVICES									
	42,129.00	41,647.60	42,555.00	42,555.00	25,308.30	42,555.00	42,555.00	42,555.00	42,555.00
Group 4	CONTRACTUAL EXPENSE								
A.1356.41000 OFFICE SUPPLIES	152.27	137.42	200.00	200.00	0.00	175.00	175.00	175.00	175.00
A.1356.44000 PRINTING	499.00	592.00	750.00	750.00	418.75	750.00	750.00	750.00	750.00
A.1356.45200 COURT REPORTING	1,398.80	1,752.05	2,000.00	2,000.00	825.95	2,000.00	2,000.00	2,000.00	2,000.00
Total Group 4 CONTRACTUAL EXPENSE									
	2,050.07	2,481.47	2,950.00	2,950.00	1,244.70	2,925.00	2,925.00	2,925.00	2,925.00
Total Dept 1356 BOARD OF ASSESSMENT REV	IEW								
	44,179.07	44,129.07	45,505.00	45,505.00	26,553.00	45,480.00	45,480.00	45,480.00	45,480.00

Report Date: 10/14/2015

Account Table:
Alt. Sort Table:

TOWN OF ISLIP Budget Preparation Publication

BUD4050 1.0 Page 27 of 314 Prepared By: JLUDWIG

Account Description	,	2013 Actual	2014 Actual	Original 2015 Budget	Adjusted 2015 Budget	2015 Actual Per 1-9	2016 DEPT REQ Stage	2016 COMP MTGS Stage	2016 TENT BUD Stage	2016 PREL BUD Stage
Fund A Type E Dept 1357	GENERAL FUND Expense STAR PROGRAM	ISE.								
Group 4	CONTRACTUAL EXPEN	NSE								
A.1357.41000 OFFICE SUPPLIES	8	09.52	1,493.99	1,000.00	1,000.00	472.40	1,000.00	1,000.00	1,000.00	1,000.00
A.1357.44000 PRINTING	2,0	10.00	2,246.25	2,250.00	2,250.00	1,560.00	2,250.00	2,250.00	2,250.00	2,250.00
Total Group 4 CONTRACTUAL EXPENSE										
	2,8	19.52	3,740.24	3,250.00	3,250.00	2,032.40	3,250.00	3,250.00	3,250.00	3,250.00
Total Dept 1357 STAR PROGRAM										
	2,8	19.52	3,740.24	3,250.00	3,250.00	2,032.40	3,250.00	3,250.00	3,250.00	3,250.00

Report Date: 10/14/2015

Account Table:
Alt. Sort Table:

TOWN OF ISLIP Budget Preparation Publication

BUD4050 1.0 Page 28 of 314 Prepared By: JLUDWIG

Account Description	20 Acti	013 2014 ual Actual	Original 2015 Budget	Adjusted 2015 Budget	2015 Actual Per 1-9	2016 DEPT REQ Stage	2016 COMP MTGS Stage	2016 TENT BUD Stage	2016 PREL BUD Stage
Fund A Type E Dept 1410	GENERAL FUND Expense TOWN CLERK'S OFFICE								,
Group 1	PERSONAL SERVICES								
A.1410.10150 TOWN CLERK	77,095.	38 77,095.38	76,800.00	76,800.00	55,236.06	76,800.00	76,800.00	76,800.00	76,800.00
A.1410.10155 DEPUTY TOWN CLERK	69,881.:	36 70,269.21	70,000.00	70,000.00	50,345.99	74,900.00	70,000.00	70,000.00	70,000.00
A.1410.10158 ASSISTANT TO TOWN CLERK	62,965.	33 63,242.29	63,000.00	63,000.00	45,301.44	67,410.00	63,000.00	63,000.00	63,000.00
A.1410.10160 SECRETARY TO TOWN CLERK	47,907.0	63 48,184.52	48,000.00	48,000.00	34,502.27	51,360.00	48,000.00	48,000.00	48,000.00
A.1410.11000 ACCOUNT CLERK	73,698.0	65 79,213.86	81,800.00	81,800.00	53,369.06	89,200.00	89,200.00	89,200.00	89,200.00
A.1410.11240 BINGO INSPECTOR	24,446.	34 25,200.00	25,200.00	25,200.00	17,765.00	25,200.00	25,200.00	25,200.00	25,200.00
A.1410.11300 CLERK	35,610.	86 36,461.88	35,800.00	35,800.00	26,774.66	37,300.00	37,300.00	37,300.00	37,300.00
A.1410.11405 COMMUNITY SERVICE AIDE	29,343.	57 42,917.87	42,200.00	42,200.00	31,516.98	43,900.00	43,900.00	43,900.00	43,900.00
A.1410.11940 NEIGHBORHOOD AIDE	36,980.	80 38,539.73	40,300.00	40,300.00	29,833.10	44,100.00	44,100.00	44,100.00	44,100.00
A.1410.12520 SENIOR BINGO INSPECTOR	9,326.9	92 9,765.00	9,800.00	9,800.00	7,134.50	9,800.00	9,800.00	9,800.00	9,800.00
A.1410.12660 SENIOR CLERK TYPIST	13,201.:	24 0.00	0.00	0.00	0.00	0.00	0.00	0.00	0.00
A.1410.12792 SR. MICROGRAPHICS OPERA	ΓOR 44,742.	74 48,102.39	49,600.00	49,600.00	37,089.56	54,200.00	54,200.00	54,200.00	54,200.00
A.1410.19600 NIGHT DIFFERENTIAL	1,903.	24 1,870.53	2,300.00	2,300.00	1,466.01	2,300.00	2,300.00	2,300.00	2,300.00
A.1410.19650 OVERTIME	960.	88 742.27	1,500.00	1,500.00	811.36	1,000.00	1,000.00	1,000.00	1,000.00
A.1410.19990 PART TIME REGULAR	6,955.		15,000.00	15,000.00	10,135.78	20,000.00	26,500.00	26,500.00	26,500.00
A.1410.19991 PART TIME SUMMER	3,375.0	00 4,050.00	6,600.00	6,600.00	6,855.00	10,000.00	16,500.00	16,500.00	16,500.00
Total Group 1 PERSONAL SERVICES									
	538,394.9	552,890.93	567,900.00	567,900.00	408,136.77	607,470.00	607,800.00	607,800.00	607,800.00

Report Date: 10/14/2015

Account Table:
Alt. Sort Table:

TOWN OF ISLIP Budget Preparation Publication

BUD4050 1.0 Page 29 of 314

Prepared By: JLUDWIG

Account Description	2013 Actual	2014 Actual	Original 2015 Budget	Adjusted 2015 Budget	2015 Actual Per 1-9	2016 DEPT REQ Stage	2016 COMP MTGS Stage	2016 TENT BUD Stage	2016 PREL BUD Stage
Fund A Type E Dept 1410 Group 2	GENERAL FUND Expense TOWN CLERK'S OFFICE EQUIPMENT & CAPITAL OUTLA	ΑΥ							
A.1410.22100 FURNITURE & FIXTURES	696.48	0.00	0.00	0.00	0.00	1,280.00	1,280.00	1,280.00	1,280.00
A.1410.22200 OFFICE EQUIPMENT	0.00	1,280.00	1,000.00	1,400.00	0.00	1,000.00	1,000.00	1,000.00	1,000.00
Total Group 2 EQUIPMENT & CAPITAL OUT									
	696.48	1,280.00	1,000.00	1,400.00	0.00	2,280.00	2,280.00	2,280.00	2,280.00
Group 4	CONTRACTUAL EXPENSE								
A.1410.41000 OFFICE SUPPLIES	3,983.28	5,262.81	7,000.00	6,627.87	3,250.95	9,000.00	6,000.00	6,000.00	6,000.00
A.1410.44000 PRINTING	4,357.93	5,016.40	6,000.00	5,898.10	1,456.00	6,000.00	6,000.00	6,000.00	6,000.00
A.1410.44001 LEGAL NOTICES	22,161.25	24,920.80	25,000.00	34,985.97	9,879.17	25,000.00	27,000.00	27,000.00	27,000.00
A.1410.44040 PRINTING & ADVERTISING	317.50	313.70	500.00	500.00	0.00	500.00	0.00	0.00	0.00
A.1410.45200 COURT REPORTING	28,254.00	26,918.10	31,000.00	32,017.80	16,795.10	31,000.00	31,000.00	31,000.00	31,000.00
A.1410.45201 ANIMAL TAGS / LICENSES	166.83	167.57	400.00	569.92	175.22	400.00	400.00	400.00	400.00
A.1410.45350 EDUCATION & SEMINARS	136.00	1,008.46	1,000.00	1,000.00	856.52	1,000.00	1,000.00	1,000.00	1,000.00
A.1410.46900 MISCELLANEOUS & TRAVEL	302.50	391.50	1,000.00	1,500.00	10.00	1,000.00	750.00	750.00	750.00
Total Group 4 CONTRACTUAL EXPENSE									
	59,679.29	63,999.34	71,900.00	83,099.66	32,422.96	73,900.00	72,150.00	72,150.00	72,150.00
Total Dept 1410 TOWN CLERK'S OFFICE									
	598,770.71	618,170.27	640,800.00	652,399.66	440,559.73	683,650.00	682,230.00	682,230.00	682,230.00

Report Date: 10/14/2015

Account Table:
Alt. Sort Table:

TOWN OF ISLIP Budget Preparation Publication

Page 30 of 314

BUD4050 1.0

Prepared By: JLUDWIG

Account Description	2013 Actual	2014 Actual	Original 2015 Budget	Adjusted 2015 Budget	2015 Actual Per 1-9	2016 DEPT REQ Stage	2016 COMP MTGS Stage	2016 TENT BUD Stage	2016 PREL BUD Stage
Fund A	GENERAL FUND								
Type E	Expense								
•	TOWN ATTORNEY'S OFFICE								
Group 1	PERSONAL SERVICES								
A.1420.10170 TOWN ATTORNEY	110,781.06	112,430.76	112,000.00	112,000.00	80,552.12	112,000.00	112,000.00	112,000.00	112,000.00
A.1420.10175 DEPUTY TOWN ATTORNEY	94,839.19	99,929.64	99,700.00	99,700.00	71,707.04	99,700.00	99,700.00	99,700.00	99,700.00
A.1420.10178 SENIOR ASSISTANT TOWN AT	TORNEY 79,705.34	82,235.29	82,000.00	82,000.00	57,399.11	83,000.00	82,000.00	82,000.00	82,000.00
A.1420.10180 ASSISTANT TOWN ATTORNEY	235,694.77	238,830.67	240,000.00	277,846.10	151,160.82	258,000.00	225,500.00	225,500.00	225,500.00
A.1420.10185 SECRETARY TO TOWN ATTOR	NEY 49,292.92	49,817.83	49,700.00	53,700.00	38,230.35	56,200.00	53,700.00	53,700.00	53,700.00
A.1420.11880 LEGAL SECRETARY	50,148.16	55,096.28	38,400.00	38,400.00	28,719.46	42,000.00	42,000.00	42,000.00	42,000.00
A.1420.12660 SENIOR CLERK TYPIST	44,022.12	45,072.36	44,300.00	44,300.00	33,099.00	46,100.00	46,100.00	46,100.00	46,100.00
A.1420.19990 PART TIME REGULAR	44,145.79	46,247.77	48,000.00	48,000.00	24,009.75	48,000.00	43,000.00	43,000.00	43,000.00
A.1420.19991 PART TIME SUMMER	29,297.89	26,453.63	35,000.00	24,500.00	29,752.25	35,000.00	35,000.00	35,000.00	35,000.00
Total Group 1 PERSONAL SERVICES									
	737,927.24	756,114.23	749,100.00	780,446.10	514,629.90	780,000.00	739,000.00	739,000.00	739,000.00
Group 4	CONTRACTUAL EXPENSE								
A.1420.41000 OFFICE SUPPLIES	2,875.29	4,443.31	5,000.00	5,000.00	2,427.32	5,000.00	5,000.00	5,000.00	5,000.00
A.1420.44030 LEGAL PUBLICATIONS	49,436.90	57,547.96	50,400.00	50,575.70	30,495.15	50,400.00	64,000.00	64,000.00	64,000.00
A.1420.44031 SUPPLEMENTS TO TOWN COD	DE 23,529.98	16,878.95	20,000.00	20,000.00	8,131.03	20,000.00	20,000.00	20,000.00	20,000.00
A.1420.44040 PRINTING & ADVERTISING	3,489.54	2,416.42	3,000.00	3,000.00	1,805.72	3,000.00	3,000.00	3,000.00	3,000.00
A.1420.45000 OUTSIDE PROFESSIONAL	500.00	4,646.50	3,500.00	8,900.00	8,900.00	3,500.00	0.00	0.00	0.00
A.1420.45001 OUTSIDE PROFESSIONAL - LE	GAL 217,056.47	96,588.33	244,600.00	255,557.00	40,964.52	244,600.00	244,600.00	244,600.00	244,600.00
A.1420.45007									

Report Date: 10/14/2015

Account Table:
Alt. Sort Table:

TOWN OF ISLIP Budget Preparation Publication

Page 31 of 314
Prepared By: JLUDWIG

BUD4050 1.0

Account Description	2013 Actual	2014 Actual	Original 2015 Budget	Adjusted 2015 Budget	2015 Actual Per 1-9	2016 DEPT REQ Stage	2016 COMP MTGS Stage	2016 TENT BUD Stage	2016 PREL BUD Stage
Fund A Type E Dept 1420 Group 4	GENERAL FUND Expense TOWN ATTORNEY'S OFFICE CONTRACTUAL EXPENSE								
A.1420.45007 APPRAISALS	9,190.00	975.00	17,500.00	12,100.00	1,400.00	17,500.00	10,000.00	10,000.00	10,000.00
A.1420.45009 TITLE SEARCHES	11,165.00	15,200.00	15,000.00	15,000.00	8,800.00	15,000.00	20,000.00	20,000.00	20,000.00
A.1420.45011 PROCESSING SERVICE	0.00	0.00	0.00	330.50	330.50	0.00	2,000.00	2,000.00	2,000.00
A.1420.45012 COURT REPORTING	1,017.00	34.40	1,000.00	1,000.00	0.00	1,000.00	1,000.00	1,000.00	1,000.00
A.1420.45171 RECORDING FEES	12,765.50	19,391.65	15,000.00	15,000.00	10,803.25	15,000.00	20,000.00	20,000.00	20,000.00
A.1420.45340 SUBSCRIPTION & DUES	1,240.00	750.00	3,500.00	3,500.00	285.00	3,500.00	3,500.00	3,500.00	3,500.00
A.1420.45350 EDUCATION & SEMINARS	1,218.45	1,680.00	2,000.00	3,000.00	2,008.00	2,000.00	2,000.00	2,000.00	2,000.00
A.1420.46612 LEASES	0.00	27,150.00	30,000.00	30,000.00	24,000.00	30,000.00	30,000.00	30,000.00	30,000.00
A.1420.46900 MISCELLANEOUS & TRAVEL	7,016.73	4,188.29	7,000.00	7,000.00	2,898.48	7,000.00	7,000.00	7,000.00	7,000.00
Total Group 4 CONTRACTUAL EXPENSE									
	340,500.86	251,890.81	417,500.00	429,963.20	143,248.97	417,500.00	432,100.00	432,100.00	432,100.00
Total Dept 1420 TOWN ATTORNEY'S OFFICE									
	1,078,428.10	1,008,005.04	1,166,600.00	1,210,409.30	657,878.87	1,197,500.00	1,171,100.00	1,171,100.00	1,171,100.00

Report Date: 10/14/2015

Account Table:
Alt. Sort Table:

TOWN OF ISLIP Budget Preparation Publication

BUD4050 1.0 Page 32 of 314 Prepared By: JLUDWIG

Account Description	2013 Actual	2014 Actual	Original 2015 Budget	Adjusted 2015 Budget	2015 Actual Per 1-9	2016 DEPT REQ Stage	2016 COMP MTGS Stage	2016 TENT BUD Stage	2016 PREL BUD Stage
Fund A G	SENERAL FUND								
••	xpense								
•	ERSONNEL DEPARTMENT								
Group 1 P	PERSONAL SERVICES								
A.1430.10040 DIRECTOR OF LABOR RELATION	NS 90,346.15	94,499.98	90,000.00	90,000.00	64,730.05	90,000.00	90,000.00	90,000.00	90,000.00
A.1430.10041 LABOR RELATIONS TECHNICIAN	N 62,976.25	7,000.00	0.00	0.00	0.00	0.00	0.00	0.00	0.00
A.1430.10042 DEPUTY DIRECTOR OF LABOR RELATIONS	0.00	8,173.00	80,000.00	40,000.00	0.00	80,000.00	0.00	0.00	0.00
A.1430.11000 ACCOUNT CLERK	36,849.34	39,612.39	40,900.00	40,900.00	30,542.65	44,600.00	44,600.00	44,600.00	44,600.00
A.1430.11005 ACCOUNT CLERK-TYPIST	38,686.65	5,231.80	0.00	0.00	0.00	0.00	0.00	0.00	0.00
A.1430.11992 PERSONNEL ASSISTANT	11,870.81	0.00	0.00	0.00	0.00	0.00	0.00	0.00	0.00
A.1430.11998 PAYROLL MANAGER	50,214.69	67,906.35	70,000.00	70,000.00	52,361.86	76,500.00	76,500.00	76,500.00	76,500.00
A.1430.12120 PRINCIPAL CLERK	54,417.30	55,714.87	54,700.00	54,700.00	40,915.60	56,900.00	56,900.00	56,900.00	56,900.00
A.1430.12461 SENIOR ACCOUNT CLERK TYPIS	ST 0.00	40,046.32	47,300.00	47,300.00	35,324.28	51,600.00	51,600.00	51,600.00	51,600.00
A.1430.19650 OVERTIME	387.97	290.17	3,200.00	3,200.00	182.37	3,000.00	1,000.00	1,000.00	1,000.00
A.1430.19990 PART TIME REGULAR	25,438.02	28,884.42	40,000.00	40,000.00	22,766.91	40,000.00	40,000.00	40,000.00	40,000.00
A.1430.19991 PART TIME SUMMER	11,163.48	14,676.09	20,000.00	20,000.00	17,089.29	20,000.00	20,000.00	20,000.00	20,000.00
Total Group 1 PERSONAL SERVICES									
	382,350.66	362,035.39	446,100.00	406,100.00	263,913.01	462,600.00	380,600.00	380,600.00	380,600.00
Group 4 C	ONTRACTUAL EXPENSE								
A.1430.41000 OFFICE SUPPLIES	1,902.47	1,526.47	2,000.00	2,000.00	738.68	2,000.00	2,000.00	2,000.00	2,000.00
A.1430.41052 ANNUAL MAINTENANCE/SUPPO	RT 0.00	0.00	91,387.00	91,387.00	25,613.34	6,000.00	98,000.00	98,000.00	98,000.00
A.1430.44000 PRINTING	772.00	0.00	0.00	0.00	0.00	0.00	0.00	0.00	0.00

Report Date: 10/14/2015

Account Table:
Alt. Sort Table:

TOWN OF ISLIP Budget Preparation Publication

BUD4050 1.0 Page 33 of 314

Prepared By: JLUDWIG

	Fiscal	Year:	2016	Period	From:	1	To:	9
--	--------	-------	------	--------	-------	---	-----	---

Account Description	2013 Actual	2014 Actual	Original 2015 Budget	Adjusted 2015 Budget	2015 Actual Per 1-9	2016 DEPT REQ Stage	2016 COMP MTGS Stage	2016 TENT BUD Stage	2016 PREL BUD Stage
Fund A Type E Dept 1430 Group 4	GENERAL FUND Expense PERSONNEL DEPARTMENT CONTRACTUAL EXPENSE								
A.1430.44040 PRINTING & ADVERTISING	0.00	1,129.80	3,000.00	3,161.00	483.00	3,000.00	3,000.00	3,000.00	3,000.00
A.1430.45000 OUTSIDE PROFESSIONAL	7,298.00	14,319.00	40,000.00	40,000.00	16,305.00	40,000.00	35,000.00	35,000.00	35,000.00
A.1430.45101 FINGERPRINTING	13,200.00	24,825.00	25,000.00	25,000.00	17,625.00	25,000.00	25,000.00	25,000.00	25,000.00
A.1430.46455 DUES & SUBSCRIPTIONS	434.08	0.00	500.00	500.00	190.00	500.00	500.00	500.00	500.00
A.1430.46900 MISCELLANEOUS & TRAVEL	158.23	0.00	1,000.00	1,000.00	0.00	500.00	500.00	500.00	500.00
Total Group 4 CONTRACTUAL EXPENSE									
	23,764.78	41,800.27	162,887.00	163,048.00	60,955.02	77,000.00	164,000.00	164,000.00	164,000.00
Total Dept 1430 PERSONNEL DEPARTMENT									
	406,115.44	403,835.66	608,987.00	569,148.00	324,868.03	539,600.00	544,600.00	544,600.00	544,600.00

Report Date: 10/14/2015

Account Table:
Alt. Sort Table:

TOWN OF ISLIP Budget Preparation Publication

BUD4050 1.0 Page 34 of 314 Prepared By: JLUDWIG

Account Description		2013 Actual	2014 Actual	Original 2015 Budget	Adjusted 2015 Budget	2015 Actual Per 1-9	2016 DEPT REQ Stage	2016 COMP MTGS Stage	2016 TENT BUD Stage	2016 PREL BUD Stage
Fund A	GENERAL FU	IND								
Type E	Expense									
Dept 1440	TOWN SAFET	TY OFFICE								
Group 1	PERSONAL S	ERVICES								
A.1440.10077 SAFETY OFFICER		43,728.51	45,173.05	45,000.00	45,000.00	32,364.08	46,000.00	45,000.00	45,000.00	45,000.00
A.1440.11360 CLERK TYPIST		35,610.83	36,461.83	35,800.00	35,800.00	26,774.64	37,300.00	37,300.00	37,300.00	37,300.00
A.1440.19650 OVERTIME		14.74	7.44	500.00	500.00	0.00	500.00	150.00	150.00	150.00
Total Group 1 PERSONAL SERVICES										
		79,354.08	81,642.32	81,300.00	81,300.00	59,138.72	83,800.00	82,450.00	82,450.00	82,450.00
Group 2	EQUIPMENT	& CAPITAL OUTLA	Y							
A.1440.22260 OSHA EQUIP/TESTING		0.00	0.00	5,000.00	5,995.00	995.00	5,000.00	5,000.00	5,000.00	5,000.00
A.1440.22500 OTHER EQUIPMENT		1,800.00	0.00	0.00	0.00	0.00	0.00	0.00	0.00	0.00
Total Group 2 EQUIPMENT & CAPITAL OU	TLAY									
	-	1,800.00	0.00	5,000.00	5,995.00	995.00	5,000.00	5,000.00	5,000.00	5,000.00
Group 4	CONTRACTU	AL EXPENSE								
A.1440.41000 OFFICE SUPPLIES		1,773.13	0.00	1,000.00	1,124.92	124.92	1,000.00	750.00	750.00	750.00
A.1440.41701 FIRE EXTINGUISHERS/INSPI	ECTIONS	1,216.56	8,186.30	0.00	1,813.70	0.00	1,800.00	0.00	0.00	0.00
A.1440.44000 PRINTING		0.00	0.00	500.00	500.00	0.00	500.00	500.00	500.00	500.00
A.1440.44100 OFFICE EQUIPMENT - REPA	IR	0.00	405.37	0.00	0.00	0.00	0.00	0.00	0.00	0.00
A.1440.44172 WORK - CLOTHING SERVICE	≣	108,251.74	76,025.09	200,000.00	200,000.00	49,381.64	200,000.00	200,000.00	200,000.00	200,000.00
A.1440.44173 FIRST AID SUPPLIES		1,088.00	321.97	5,000.00	5,000.00	3,596.85	5,000.00	5,000.00	5,000.00	5,000.00
A.1440.44174 SAFETY & PROTECTIVE EQU	UIPMENT	35,552.96	44,528.76	47,500.00	54,860.69	26,954.03	50,000.00	50,000.00	50,000.00	50,000.00
A.1440.44176 DIAGNOSTIC TESTING		7,785.80	5,834.50	20,000.00	29,636.00	0.00	20,000.00	16,000.00	16,000.00	16,000.00

Report Date: 10/14/2015

Account Table:
Alt. Sort Table:

TOWN OF ISLIP Budget Preparation Publication

BUD4050 1.0 Page 35 of 314 Prepared By: JLUDWIG

Account	2013	2014	Original 2015	Adjusted 2015	2015 Actual	2016 DEPT REQ	2016 COMP MTGS	2016 TENT BUD	2016 PREL BUD
Description	Actual	Actual	Budget	Budget	Per 1-9	Stage	Stage	Stage	Stage
Fund A	GENERAL FUND								
Type E	Expense								
Dept 1440	TOWN SAFETY OFFICE								
Group 4	CONTRACTUAL EXPENSE								
A.1440.45360 DEFENSIVE DRIVING	445.00	505.00	3,000.00	3,000.00	1,023.67	3,000.00	3,000.00	3,000.00	3,000.00
A.1440.46900	443.00	505.00	3,000.00	3,000.00	1,023.07	3,000.00	3,000.00	3,000.00	3,000.00
MISCELLANEOUS & TRAVEL	0.00	0.00	500.00	500.00	0.00	500.00	500.00	500.00	500.00
Total Group 4 CONTRACTUAL EXPENSE									
	156,113.19	135,806.99	277,500.00	296,435.31	81,081.11	281,800.00	275,750.00	275,750.00	275,750.00
Total Dept 1440 TOWN SAFETY OFFICE									
	237,267.27	217,449.31	363,800.00	383,730.31	141,214.83	370,600.00	363,200.00	363,200.00	363,200.00

Report Date: 10/14/2015

Account Table:
Alt. Sort Table:

TOWN OF ISLIP Budget Preparation Publication

Page 36 of 314
Prepared By: JLUDWIG

BUD4050 1.0

Account Description	2013 Actual	2014 Actual	Original 2015 Budget	Adjusted 2015 Budget	2015 Actual Per 1-9	2016 DEPT REQ Stage	2016 COMP MTGS Stage	2016 TENT BUD Stage	2016 PREL BUD Stage
•	AL FUND		_						
Type E Expens	ie e								
•	TMENT OF PUBLIC WO	RKS							
Group 1 PERSO	NAL SERVICES								
A.1490.10400 COMMISSIONER D.P.W.	101,388.46	101,389.26	101,000.00	106,769.00	77,795.66	101,000.00	101,000.00	101,000.00	101,000.00
A.1490.10402 DEPUTY TOWN COMMISSIONER OF D.P.W.	150,484.44	78,300.00	160,500.00	158,631.00	57,000.00	158,000.00	78,000.00	78,000.00	78,000.00
A.1490.10403 EXECUTIVE ASSISTANT TO THE COMMISSIONER D.P.W.	55,211.53	49,373.29	64,000.00	64,000.00	46,030.05	64,000.00	64,000.00	64,000.00	64,000.00
A.1490.10404 SECRETARY TO COMMISSIONER D.P.	W. 55,186.92	40,195.90	55,400.00	55,400.00	25,560.78	55,400.00	55,400.00	55,400.00	55,400.00
A.1490.11000 ACCOUNT CLERK	41,130.22	0.00	0.00	0.00	0.00	0.00	0.00	0.00	0.00
A.1490.11005 ACCOUNT CLERK-TYPIST	72,279.08	81,718.35	77,800.00	77,800.00	58,175.66	85,000.00	85,000.00	85,000.00	85,000.00
A.1490.11040 ADMINISTRATIVE ASSISTANT	65,127.40	137,794.95	138,500.00	140,078.65	74,010.71	144,900.00	73,900.00	73,900.00	73,900.00
A.1490.11360 CLERK TYPIST	28,403.88	19,400.72	33,700.00	0.00	0.00	0.00	0.00	0.00	0.00
A.1490.11940 NEIGHBORHOOD AIDE	92,482.63	96,232.33	127,200.00	130,062.36	66,262.83	130,800.00	92,700.00	92,700.00	92,700.00
A.1490.12110 HEAD CLERK	66,324.39	71,301.33	73,500.00	73,500.00	54,979.83	80,300.00	80,300.00	80,300.00	80,300.00
A.1490.12120 PRINCIPAL CLERK	58,278.05	0.00	0.00	0.00	0.00	0.00	0.00	0.00	0.00
A.1490.12460 SENIOR ACCOUNT CLERK	3,086.34	50,504.03	52,100.00	52,100.00	38,940.87	56,900.00	56,900.00	56,900.00	56,900.00
A.1490.12660 SENIOR CLERK TYPIST	13,950.40	53,097.86	44,300.00	78,000.00	60,804.92	86,600.00	86,600.00	86,600.00	86,600.00
A.1490.12940 SWITCHBOARD OPERATOR	35,610.86	36,461.86	35,800.00	35,800.00	26,774.66	37,300.00	37,300.00	37,300.00	37,300.00
A.1490.19650 OVERTIME	11,100.57	14,997.79	10,000.00	20,000.00	21,636.54	25,000.00	25,000.00	25,000.00	25,000.00
A.1490.19655 OUT OF CLASSIFICATION	4,372.69	4,281.03	6,000.00	6,000.00	2,034.10	6,000.00	2,000.00	2,000.00	2,000.00
A.1490.19990 PART TIME REGULAR	378.00	0.00	10,000.00	10,000.00	0.00	10,000.00	29,000.00	29,000.00	29,000.00
A.1490.19991									

Report Date: 10/14/2015

Account Table:

TOWN OF ISLIP
Budget Preparation Publication

BUD4050 1.0 Page 37 of 314 Prepared By: JLUDWIG

Alt. Sort Table:

Account Description		2013 Actual	2014 Actual	Original 2015 Budget	Adjusted 2015 Budget	2015 Actual Per 1-9	2016 DEPT REQ Stage	2016 COMP MTGS Stage	2016 TENT BUD Stage	2016 PREL BUD Stage
Fund A Type E Dept 1490	GENERAL FU Expense DEPARTMEN	ND T OF PUBLIC WOF	RKS							
Group 1	PERSONAL S	ERVICES								
A.1490.19991 PART TIME SUMMER		1,395.00	0.00	5,000.00	5,000.00	10,667.50	10,000.00	16,000.00	16,000.00	16,000.00
Total Group 1 PERSONAL SERVICES	_									
		856,190.86	835,048.70	994,800.00	1,013,141.01	620,674.11	1,051,200.00	883,100.00	883,100.00	883,100.00
Group 2	EQUIPMENT	& CAPITAL OUTLA	ΛY							
A.1490.22200 OFFICE EQUIPMENT		0.00	558.00	500.00	1,500.00	1,396.50	3,000.00	0.00	0.00	0.00
Total Group 2 EQUIPMENT & CAPITAL OUT	LAY									
		0.00	558.00	500.00	1,500.00	1,396.50	3,000.00	0.00	0.00	0.00
Group 4	CONTRACTU	AL EXPENSE								
A.1490.41000 OFFICE SUPPLIES		2,939.61	9,764.02	10,000.00	9,037.72	2,773.07	12,000.00	10,000.00	10,000.00	10,000.00
A.1490.44000 PRINTING		2,898.17	2,059.87	1,500.00	2,500.00	1,231.00	3,000.00	2,500.00	2,500.00	2,500.00
A.1490.44121 RADIO REPAIR		0.00	205.15	1,000.00	500.00	210.24	500.00	500.00	500.00	500.00
A.1490.46900 MISCELLANEOUS & TRAVEL		1,746.85	416.61	1,000.00	1,000.00	203.46	1,500.00	1,000.00	1,000.00	1,000.00
Total Group 4 CONTRACTUAL EXPENSE	_									
		7,584.63	12,445.65	13,500.00	13,037.72	4,417.77	17,000.00	14,000.00	14,000.00	14,000.00
Total Dept 1490 DEPARTMENT OF PUBLIC W	ORKS									
	-	863,775.49	848,052.35	1,008,800.00	1,027,678.73	626,488.38	1,071,200.00	897,100.00	897,100.00	897,100.00

Report Date: 10/14/2015

Account Table:
Alt. Sort Table:

TOWN OF ISLIP Budget Preparation Publication

BUD4050 1.0 Page 38 of 314 Prepared By: JLUDWIG

Account Description	2013 Actual	2014 Actual	Original 2015 Budget	Adjusted 2015 Budget	2015 Actual Per 1-9	2016 DEPT REQ Stage	2016 COMP MTGS Stage	2016 TENT BUD Stage	2016 PREL BUD Stage
Fund A Type E Dept 1620	GENERAL FUND Expense CUSTODIAL BUREAU								
Group 1	PERSONAL SERVICES								
A.1620.15300 CUSTODIAL WORKER III	61,038.23	61,879.20	60,800.00	60,800.00	45,441.00	63,200.00	63,200.00	63,200.00	63,200.00
A.1620.15320 CUSTODIAL WORKER I	289,559.50	274,764.55	277,400.00	277,400.00	207,259.52	400,800.00	323,100.00	323,100.00	323,100.00
A.1620.15321 CUSTODIAL WORKER II	66,917.82	91,309.38	99,000.00	99,000.00	74,040.76	103,600.00	103,000.00	103,000.00	103,000.00
A.1620.19600 NIGHT DIFFERENTIAL	13,779.45	11,761.78	14,000.00	14,000.00	9,144.25	0.00	14,000.00	14,000.00	14,000.00
A.1620.19650 OVERTIME	23,956.45	2,993.15	10,000.00	10,000.00	2,638.72	12,000.00	7,000.00	7,000.00	7,000.00
A.1620.19655 OUT OF CLASSIFICATION	2,481.76	2,773.11	3,500.00	3,500.00	38.88	4,000.00	3,000.00	3,000.00	3,000.00
A.1620.19990 PART TIME REGULAR	38,880.00	50,709.50	76,000.00	76,000.00	34,562.00	80,000.00	70,000.00	70,000.00	70,000.00
A.1620.19991 PART TIME SUMMER	16,885.00	27,063.00	25,000.00	25,000.00	32,164.00	30,000.00	30,000.00	30,000.00	30,000.00
Total Group 1 PERSONAL SERVICES									
	513,498.21	523,253.67	565,700.00	565,700.00	405,289.13	693,600.00	613,300.00	613,300.00	613,300.00
Group 2	EQUIPMENT & CAPITAL OUTLA	AY							
A.1620.22650 CUSTODIAL EQUIPMENT	0.00	7,885.21	5,000.00	5,000.00	1,385.51	7,500.00	5,000.00	5,000.00	5,000.00
Total Group 2 EQUIPMENT & CAPITAL OUT	ΓLAY								
	0.00	7,885.21	5,000.00	5,000.00	1,385.51	7,500.00	5,000.00	5,000.00	5,000.00
Group 4	CONTRACTUAL EXPENSE								
A.1620.41110 LIGHT BULBS	706.83	3,166.07	1,000.00	1,821.28	1,264.84	3,500.00	2,700.00	2,700.00	2,700.00
A.1620.41500 CUSTODIAL SUPPLIES	68,972.69	107,314.53	80,000.00	85,278.00	48,053.77	90,000.00	90,000.00	90,000.00	90,000.00
A.1620.44168 UNIFORMS	0.00	0.00	0.00	0.00	0.00	600.00	600.00	600.00	600.00
A.1620.44300 SERVICE CONTRACTS	12,950.78	8,546.26	40,000.00	40,720.00	6,507.69	45,000.00	40,000.00	40,000.00	40,000.00

Report Date: 10/14/2015

Account Table:
Alt. Sort Table:

TOWN OF ISLIP Budget Preparation Publication

BUD4050 1.0 Page 39 of 314 Prepared By: JLUDWIG

Account	2013	2014	Original 2015	Adjusted 2015	2015 Actual	2016 DEPT REQ	2016 COMP MTGS	2016 TENT BUD	2016 PREL BUD
Description	Actual	Actual	Budget	Budget	Per 1-9	Stage	Stage	Stage	Stage
Fund A	GENERAL FUND								
Type E	Expense								
Dept 1620	CUSTODIAL BUREAU								
Group 4	CONTRACTUAL EXPENSE								
A.1620.46055 FLAGS		0.400.50			0.440.00	0.000.00	5 000 00	5 000 00	5 000 00
	2,933.31	2,189.52	3,000.00	3,500.00	3,148.86	6,000.00	5,000.00	5,000.00	5,000.00
A.1620.46900 MISCELLANEOUS & TRAVEL	0.00	714.57	0.00	1,000.00	256.45	1,500.00	1,500.00	1,500.00	1,500.00
Total Group 4 CONTRACTUAL EXPENSE									
	85,563.61	121,930.95	124,000.00	132,319.28	59,231.61	146,600.00	139,800.00	139,800.00	139,800.00
Total Dept 1620 CUSTODIAL BUREAU									
	599,061.82	653,069.83	694,700.00	703,019.28	465,906.25	847,700.00	758,100.00	758,100.00	758,100.00

Report Date: 10/14/2015

Account Table:
Alt. Sort Table:

TOWN OF ISLIP Budget Preparation Publication

BUD4050 1.0 Page 40 of 314 Prepared By: JLUDWIG

Fiscal Year: 2016 Period From: 1 To: 9

Account Description		2013 Actual	2014 Actual	Original 2015 Budget	Adjusted 2015 Budget	2015 Actual Per 1-9	2016 DEPT REQ Stage	2016 COMP MTGS Stage	2016 TENT BUD Stage	2016 PREL BUD Stage
Fund A Type E Dept 1630 Group 1	GENERAL FUND Expense MAINTENANCE BUREA PERSONAL SERVICES	.U								
A.1630.15660 LABORER		0.00	0.00	0.00	22,000.00	14,534.67	106,600.00	41,850.00	41,850.00	41,850.00
A.1630.15700 MAINTENANCE MECHANIC I	89,2	10.61	81,081.47	82,800.00	87,200.00	59,155.87	103,000.00	103,000.00	103,000.00	103,000.00
A.1630.15720 MAINTENANCE MECHANIC II	159,5	62.21	192,264.92	210,800.00	196,100.00	133,861.80	219,200.00	219,200.00	219,200.00	219,200.00
A.1630.15740 MAINTENANCE MECHANIC III	371,4	20.45	358,676.09	393,400.00	381,700.00	251,371.99	408,800.00	350,400.00	350,400.00	350,400.00
A.1630.15741 MAINTENANCE MECHANIC IV	61,0	38.25	10,142.64	0.00	0.00	0.00	0.00	0.00	0.00	0.00
A.1630.15742 MAINTENANCE MECHANIC IV COORDINATOR	64,5	67.73	66,110.13	64,900.00	64,900.00	48,547.06	67,600.00	67,600.00	67,600.00	67,600.00
A.1630.15743 MAINTENANCE MECHANIC IV	- ZONE 66,4	57.89	74,486.44	73,100.00	73,100.00	54,479.90	76,100.00	76,100.00	76,100.00	76,100.00
A.1630.19650 OVERTIME	61,0	31.63	69,281.51	65,000.00	65,000.00	61,561.20	78,000.00	78,000.00	78,000.00	78,000.00
A.1630.19655 OUT OF CLASSIFICATION	9,9	82.42	7,640.80	15,000.00	15,000.00	12,251.77	15,000.00	12,000.00	12,000.00	12,000.00
A.1630.19990 PART TIME REGULAR	12,9	60.00	12,586.25	30,000.00	30,000.00	7,500.00	30,000.00	20,000.00	20,000.00	20,000.00
A.1630.19991 PART TIME SUMMER	5,7	60.00	7,565.00	20,000.00	20,000.00	6,120.00	20,000.00	10,000.00	10,000.00	10,000.00
Total Group 1 PERSONAL SERVICES										
	901,9	91.19	879,835.25	955,000.00	955,000.00	649,384.26	1,124,300.00	978,150.00	978,150.00	978,150.00
Group 2	EQUIPMENT & CAPITA	L OUTLAY								
A.1630.22550 SHOP EQUIPMENT	3,6	95.85	5,069.33	6,000.00	0.00	0.00	5,000.00	2,500.00	2,500.00	2,500.00
Total Group 2 EQUIPMENT & CAPITAL OUTL	.AY									
	3,6	95.85	5,069.33	6,000.00	0.00	0.00	5,000.00	2,500.00	2,500.00	2,500.00

Group 4

CONTRACTUAL EXPENSE

A.1630.41100

Report Date: 10/14/2015

Account Table:
Alt. Sort Table:

TOWN OF ISLIP Budget Preparation Publication

BUD4050 1.0 Page 41 of 314 Prepared By: JLUDWIG

Account Description		2013 Actual	2014 Actual	Original 2015 Budget	Adjusted 2015 Budget	2015 Actual Per 1-9	2016 DEPT REQ Stage	2016 COMP MTGS Stage	2016 TENT BUD Stage	2016 PREL BUD Stage
Fund A Type E Dept 1630 Group 4	GENERAL FUND Expense MAINTENANCE BURE. CONTRACTUAL EXPE									
A.1630.41100 ELECTRICAL SUPPLIES	31,	877.63	25,132.38	20,000.00	24,455.70	20,128.87	30,000.00	30,000.00	30,000.00	30,000.00
A.1630.41150 PLUMBING SUPPLIES	18,	886.11	18,462.22	20,000.00	27,000.00	22,687.21	30,000.00	25,000.00	25,000.00	25,000.00
A.1630.41300 SMALL TOOLS & EQUIPMENT	5,	385.04	5,375.78	3,500.00	9,500.00	7,446.57	5,000.00	5,000.00	5,000.00	5,000.00
A.1630.41400 PAINT & SUPPLIES	13,	382.94	8,816.14	15,000.00	11,000.00	7,984.77	25,000.00	17,000.00	17,000.00	17,000.00
A.1630.41800 LUMBER	17,	770.30	15,974.54	20,000.00	21,175.30	17,720.97	25,000.00	20,000.00	20,000.00	20,000.00
A.1630.41810 HARDWARE	8,	206.72	8,263.18	6,000.00	12,000.00	10,436.58	10,000.00	10,000.00	10,000.00	10,000.00
A.1630.41830 CEMENT & SUPPLIES	1,	414.00	492.60	3,000.00	2,000.00	103.36	3,500.00	2,000.00	2,000.00	2,000.00
A.1630.41960 FENCING	7,	814.36	2,030.71	8,000.00	6,000.00	3,365.30	10,000.00	8,000.00	8,000.00	8,000.00
A.1630.44110 PROPERTY REPAIR	124,	378.04	371,288.77	200,000.00	136,700.14	104,766.42	400,000.00	200,000.00	200,000.00	200,000.00
A.1630.44122 EMERG.GENERATOR SERV.C	ONTRACT	0.00	0.00	0.00	0.00	0.00	0.00	1,700.00	1,700.00	1,700.00
A.1630.44168 UNIFORMS		0.00	0.00	0.00	0.00	0.00	600.00	600.00	600.00	600.00
A.1630.44300 SERVICE CONTRACTS	81,	535.63	111,197.10	100,000.00	160,353.93	126,538.39	115,000.00	115,000.00	115,000.00	115,000.00
A.1630.45000 OUTSIDE PROFESSIONAL		0.00	0.00	0.00	7,430.00	0.00	5,000.00	0.00	0.00	0.00
A.1630.46900 MISCELLANEOUS & TRAVEL		0.00	499.96	0.00	2,570.00	2,118.08	1,500.00	1,500.00	1,500.00	1,500.00
Total Group 4 CONTRACTUAL EXPENSE										
	310,	650.77	567,533.38	395,500.00	420,185.07	323,296.52	660,600.00	435,800.00	435,800.00	435,800.00
Total Dept 1630 MAINTENANCE BUREAU										
	1,216,	337.81	1,452,437.96	1,356,500.00	1,375,185.07	972,680.78	1,789,900.00	1,416,450.00	1,416,450.00	1,416,450.00

Report Date: 10/14/2015

Account Table:
Alt. Sort Table:

TOWN OF ISLIP Budget Preparation Publication

Page 42 of 314
Prepared By: JLUDWIG

BUD4050 1.0

Account Description		013 201 tual Actua			2015 Actual Per 1-9	2016 DEPT REQ Stage	2016 COMP MTGS Stage	2016 TENT BUD Stage	2016 PREL BUD Stage
Fund A Type E Dept 1640 Group 1	GENERAL FUND Expense VEHICLE MAINTENANCE PERSONAL SERVICES								
A.1640.15181 AUTOMOTIVE MECHANIC I	188,926	.66 184,562.85	5 148,500.00	148,500.00	111,060.94	258,600.00	171,850.00	171,850.00	171,850.00
A.1640.15190 AUTOMOTIVE MECHANIC II	105,977	.08 107,275.40	105,400.00	105,400.00	78,779.40	109,600.00	109,600.00	109,600.00	109,600.00
A.1640.15192 AUTOMOTIVE MECHANIC III	169,370	.70 171,576.00	168,600.00	168,600.00	125,994.90	175,200.00	175,200.00	175,200.00	175,200.00
A.1640.15193 AUTOMOTIVE MECHANIC IV	65,315	.91 66,110.09	64,900.00	64,900.00	48,547.06	67,600.00	67,600.00	67,600.00	67,600.00
A.1640.15210 AUTOMOTIVE PARTS CLERK	53,394	.50 54,052.50	53,100.00	53,100.00	39,692.62	55,200.00	55,200.00	55,200.00	55,200.00
A.1640.15660 LABORER	0	.00 7,612.19	52,600.00	52,600.00	20,673.52	58,500.00	45,550.00	45,550.00	45,550.00
A.1640.19650 OVERTIME	38,727	66,385.02	55,000.00	55,000.00	42,863.97	75,000.00	75,000.00	75,000.00	75,000.00
A.1640.19655 OUT OF CLASSIFICATION	10,896	12,571.89	12,000.00	12,000.00	12,384.70	15,000.00	15,000.00	15,000.00	15,000.00
A.1640.19990 PART TIME REGULAR	15,680	.00 17,970.00	25,000.00	25,000.00	9,200.00	37,500.00	22,500.00	22,500.00	22,500.00
A.1640.19991 PART TIME SUMMER	7,600	.00 13,040.00	10,000.00	10,000.00	8,160.00	15,000.00	15,000.00	15,000.00	15,000.00
Total Group 1 PERSONAL SERVICES			_				<u> </u>		
	655,889	.39 701,155.94	695,100.00	695,100.00	497,357.11	867,200.00	752,500.00	752,500.00	752,500.00
Group 2	EQUIPMENT & CAPITAL O	DUTLAY							
A.1640.22200 OFFICE EQUIPMENT	0	.00 0.00	0.00	0.00	0.00	5,000.00	0.00	0.00	0.00
A.1640.22550 SHOP EQUIPMENT	3,400	.00 2,390.08	5,000.00	5,000.00	0.00	75,000.00	5,000.00	5,000.00	5,000.00
Total Group 2 EQUIPMENT & CAPITAL OUT	LAY								
	3,400	.00 2,390.08	5,000.00	5,000.00	0.00	80,000.00	5,000.00	5,000.00	5,000.00
Group 4	CONTRACTUAL EXPENS	E							
A.1640.41000 OFFICE SUPPLIES	0	.00 89.97	0.00	0.00	0.00	0.00	0.00	0.00	0.00

Report Date: 10/14/2015

Account Table:
Alt. Sort Table:

TOWN OF ISLIP Budget Preparation Publication

BUD4050 1.0 Page 43 of 314 Prepared By: JLUDWIG

Account Description	2013 Actual	2014 Actual	Original 2015 Budget	Adjusted 2015 Budget	2015 Actual Per 1-9	2016 DEPT REQ Stage	2016 COMP MTGS Stage	2016 TENT BUD Stage	2016 PREL BUD Stage
Fund A Type E Dept 1640 Group 4	GENERAL FUND Expense VEHICLE MAINTENANCE CONTRACTUAL EXPENSE								
A.1640.41200 GAS & OIL	436,110.34	466,946.64	550,000.00	535,000.00	155,734.18	535,000.00	475,000.00	475,000.00	475,000.00
A.1640.41210 DIESEL FUEL A.1640.41220	223,806.75	142,115.83	225,000.00	225,000.00	68,066.09	240,000.00	215,000.00	215,000.00	215,000.00
MOTOR VEHICLE SUPPLIES A.1640.41270	192,672.87	221,234.55	200,000.00	194,700.72	141,853.87	275,000.00	225,000.00	225,000.00	225,000.00
TIRES/REPAIR/SUPPLIES A.1640.41300	45,257.71	40,982.88	45,000.00	45,000.00	22,720.82	60,000.00	50,000.00	50,000.00	50,000.00
SMALL TOOLS & EQUIPMENT A.1640.44000	2,679.49	939.53	3,500.00	7,500.00	4,689.68	5,000.00	5,000.00	5,000.00	5,000.00
PRINTING A.1640.44120	672.00	0.00	500.00	500.00	0.00	675.00	0.00	0.00	0.00
EQUIPMENT REPAIR A.1640.44168	121,181.90	94,850.37	100,000.00	100,124.43	42,010.25	165,000.00	130,000.00	130,000.00	130,000.00
UNIFORMS A.1640.46900	0.00	0.00	0.00	0.00	0.00	600.00	600.00	600.00	600.00
MISCELLANEOUS & TRAVEL Total Group 4	251.57	0.00	0.00	1,500.00	1,022.46	1,750.00	1,750.00	1,750.00	1,750.00
CONTRACTUAL EXPENSE	1,022,632.63	967,159.77	1,124,000.00	1,109,325.15	436,097.35	1,283,025.00	1,102,350.00	1,102,350.00	1,102,350.00
Total Dept 1640 VEHICLE MAINTENANCE									
	1,681,922.02	1,670,705.79	1,824,100.00	1,809,425.15	933,454.46	2,230,225.00	1,859,850.00	1,859,850.00	1,859,850.00

Report Date: 10/14/2015

Account Table:
Alt. Sort Table:

TOWN OF ISLIP Budget Preparation Publication

BUD4050 1.0 Page 44 of 314 Prepared By: JLUDWIG

Account Description	2013 Actual	2014 Actual	Original 2015 Budget	Adjusted 2015 Budget	2015 Actual Per 1-9	2016 DEPT REQ Stage	2016 COMP MTGS Stage	2016 TENT BUD Stage	2016 PREL BUD Stage
Fund A GENERAL FU	UND								
Type E Expense									
Dept 1650 MARINA AND	D DOCK MAINTENA	NCE							
Group 1 PERSONAL S	SERVICES								
A.1650.10705 DEPUTY TOWN COMMISSIONER OF PARKS	63,196.22	72,876.61	85,000.00	85,000.00	59,345.28	85,000.00	78,800.00	78,800.00	78,800.00
A.1650.10736 ASST TOWN PARKS MAINT DIR	6,771.16	55,903.98	55,000.00	65,000.00	46,749.96	70,000.00	65,000.00	65,000.00	65,000.00
A.1650.10739 TOWN MAINTENANCE CREW LDR	43,359.97	0.00	0.00	0.00	0.00	0.00	0.00	0.00	0.00
A.1650.15660 LABORER	0.00	0.00	0.00	19,000.00	10,660.01	28,900.00	28,900.00	28,900.00	28,900.00
A.1650.15700 MAINTENANCE MECHANIC I	47,270.51	51,510.74	49,500.00	49,500.00	37,001.82	51,500.00	51,500.00	51,500.00	51,500.00
A.1650.15742 MAINTENANCE MECHANIC IV COORDINATOR	600.00	0.00	0.00	0.00	0.00	0.00	0.00	0.00	0.00
A.1650.15743 MAINTENANCE MECHANIC IV - ZONE	72,750.74	75,586.45	73,100.00	73,100.00	54,754.20	76,100.00	76,100.00	76,100.00	76,100.00
A.1650.16230 WATERWAYS MAINTENANCE MECHANIC II	241,383.40	251,872.33	243,200.00	243,200.00	181,756.52	252,800.00	252,800.00	252,800.00	252,800.00
A.1650.16240 WATERWAYS MAINTENANCE MECHANIC III	62,944.49	64,994.76	62,700.00	62,700.00	46,920.16	65,300.00	65,300.00	65,300.00	65,300.00
A.1650.19650 OVERTIME	32,516.13	18,391.38	25,000.00	34,000.00	18,364.01	25,000.00	25,000.00	25,000.00	25,000.00
A.1650.19655 OUT OF CLASSIFICATION	613.76	683.39	2,000.00	2,000.00	3,029.60	1,000.00	1,000.00	1,000.00	1,000.00
A.1650.19990 PART TIME REGULAR	22,957.50	24,907.50	25,000.00	19,000.00	11,850.00	30,000.00	30,000.00	30,000.00	30,000.00
A.1650.19991 PART TIME SUMMER	9,142.50	14,377.50	18,000.00	5,000.00	13,815.00	20,000.00	20,000.00	20,000.00	20,000.00
Total Group 1 PERSONAL SERVICES									
	603,506.38	631,104.64	638,500.00	657,500.00	484,246.56	705,600.00	694,400.00	694,400.00	694,400.00
Group 4 CONTRACTU	JAL EXPENSE								
A.1650.41200 GAS & OIL	984.38	882.35	1,500.00	1,500.00	138.34	1,000.00	1,000.00	1,000.00	1,000.00

Report Date: 10/14/2015

Account Table:
Alt. Sort Table:

TOWN OF ISLIP Budget Preparation Publication

BUD4050 1.0 Page 45 of 314

Prepared By: JLUDWIG

Fiscal Year: 2016 Period From: 1	ir. 2016	Period	From:	1	10: 9
----------------------------------	----------	--------	-------	---	-------

Account Description	2013 Actual	2014 Actual	Original 2015 Budget	Adjusted 2015 Budget	2015 Actual Per 1-9	2016 DEPT REQ Stage	2016 COMP MTGS Stage	2016 TENT BUD Stage	2016 PREL BUD Stage
Fund A	GENERAL FUND								
Type E	Expense								
Dept 1650	MARINA AND DOCK MAINTEN	ANCE							
Group 4	CONTRACTUAL EXPENSE								
A.1650.41300 SMALL TOOLS & EQUIPMENT	517.31	1,819.47	2,500.00	2,500.00	928.12	3,500.00	2,500.00	2,500.00	2,500.00
A.1650.41800 LUMBER	1,031.93	3,171.88	4,000.00	4,000.00	197.28	5,000.00	4,000.00	4,000.00	4,000.00
A.1650.41810 HARDWARE	4,405.60	3,056.43	5,000.00	5,000.00	3,832.14	5,000.00	5,000.00	5,000.00	5,000.00
A.1650.44110 PROPERTY REPAIR	13,744.25	13,983.34	15,000.00	15,000.00	6,687.37	25,000.00	20,000.00	20,000.00	20,000.00
A.1650.44120 EQUIPMENT REPAIR	32,066.48	36,445.24	25,000.00	25,260.00	5,893.29	30,000.00	30,000.00	30,000.00	30,000.00
A.1650.44174 SAFETY & PROTECTIVE EQUI	PMENT 0.00	0.00	0.00	0.00	0.00	1,000.00	1,000.00	1,000.00	1,000.00
A.1650.46900 MISCELLANEOUS & TRAVEL	700.00	0.00	0.00	0.00	0.00	0.00	0.00	0.00	0.00
Total Group 4 CONTRACTUAL EXPENSE									
	53,449.95	59,358.71	53,000.00	53,260.00	17,676.54	70,500.00	63,500.00	63,500.00	63,500.00
Total Dept 1650 MARINA AND DOCK MAINTEN	IANCE								
	656,956.33	690,463.35	691,500.00	710,760.00	501,923.10	776,100.00	757,900.00	757,900.00	757,900.00

Report Date: 10/14/2015

Account Table:
Alt. Sort Table:

TOWN OF ISLIP Budget Preparation Publication

BUD4050 1.0 Page 46 of 314 Prepared By: JLUDWIG

Account Description	2013 Actual	2014 Actual	Original 2015 Budget	Adjusted 2015 Budget	2015 Actual Per 1-9	2016 DEPT REQ Stage	2016 COMP MTGS Stage	2016 TENT BUD Stage	2016 PREL BUD Stage
Fund A G Type E E Dept 1670 C	GENERAL FUND Expense ENTRAL SERVICES CONTRACTUAL EXPENSE					•	·	·	
A.1670.41786 TELEPHONE REPAIR/SUPPLIES.	. 9,527.31	1,840.77	10,000.00	15,008.03	3,804.58	10,000.00	10,000.00	10,000.00	10,000.00
A.1670.42000 ELECTRIC	2,104,633.36	2,018,381.32	2,400,000.00	2,359,350.51	1,382,350.22	2,200,000.00	2,200,000.00	2,200,000.00	2,200,000.00
A.1670.42001 WATER	138,513.24	141,551.41	145,000.00	145,000.00	90,256.68	160,000.00	160,000.00	160,000.00	160,000.00
A.1670.42100 TELEPHONE	620,855.91	597,462.11	622,000.00	598,720.89	305,383.94	448,550.00	448,550.00	448,550.00	448,550.00
A.1670.42103 CELL PHONE	117,908.31	140,695.52	140,000.00	141,848.78	89,194.63	140,000.00	150,000.00	150,000.00	150,000.00
A.1670.42104 CABLE	20,244.71	19,763.35	21,000.00	31,236.65	23,179.67	33,000.00	33,000.00	33,000.00	33,000.00
A.1670.42106 SEWER	140.00	144.00	200.00	200.00	111.00	200.00	200.00	200.00	200.00
A.1670.42220 HEATING FUEL	701,635.58	616,436.39	750,000.00	750,000.00	409,888.41	700,000.00	700,000.00	700,000.00	700,000.00
A.1670.44048 OFFICE EQUIPMENT - LEASE	157,623.05	145,494.09	165,000.00	175,034.83	64,334.94	136,000.00	136,000.00	136,000.00	136,000.00
A.1670.44051 MAINTENANCE CONTRACTS	17,060.85	22,583.17	23,000.00	24,206.44	20,628.97	23,000.00	23,000.00	23,000.00	23,000.00
A.1670.44052 EQUIPMENT USAGE	4,916.30	5,158.28	7,600.00	7,600.00	2,366.67	7,600.00	6,500.00	6,500.00	6,500.00
A.1670.44100 OFFICE EQUIPMENT - REPAIR	7,009.57	75.00	0.00	0.00	0.00	0.00	0.00	0.00	0.00
A.1670.44110 PROPERTY REPAIRSALT/SAND BLDGS	TOWN 11,058.42	18,687.90	17,000.00	16,682.00	15,579.00	20,000.00	20,000.00	20,000.00	20,000.00
A.1670.44111 PROPERTY REPAIR - RR STATIC	DNS 0.00	16,720.00	30,000.00	60,318.00	43,998.00	65,000.00	65,000.00	65,000.00	65,000.00
A.1670.45000 OUTSIDE PROFESSIONAL	7,500.00	350,664.90	7,500.00	113,777.50	116,813.00	7,500.00	7,500.00	7,500.00	7,500.00
A.1670.45005 CREDIT CARD CHARGES	102,435.60	104,759.58	110,000.00	110,000.00	92,128.24	115,000.00	115,000.00	115,000.00	115,000.00
A.1670.45050 AUDITING FEES	333,800.00	339,458.50	370,000.00	381,641.50	191,000.00	350,000.00	350,000.00	350,000.00	350,000.00
A.1670.46350									

Report Date: 10/14/2015

Account Table:
Alt. Sort Table:

TOWN OF ISLIP Budget Preparation Publication

BUD4050 1.0 Page 47 of 314 Prepared By: JLUDWIG

Account Description	2013 Actual	2014 Actual	Original 2015 Budget	Adjusted 2015 Budget	2015 Actual Per 1-9	2016 DEPT REQ Stage	2016 COMP MTGS Stage	2016 TENT BUD Stage	2016 PREL BUD Stage
Fund A Type E Dept 1670 Group 4	GENERAL FUND Expense CENTRAL SERVICES CONTRACTUAL EXPENSE								
A.1670.46350 BOND ISSUE EXPENSE	98,618.25	111,849.70	120,000.00	120,000.00	0.00	120,000.00	120,000.00	120,000.00	120,000.00
A.1670.46450 MEMBERSHIPS	1,950.00	1,950.00	1,950.00	1,950.00	1,950.00	1,950.00	1,950.00	1,950.00	1,950.00
A.1670.46900 MISCELLANEOUS & TRAVEL	0.00	0.00	0.00	649.49	649.49	0.00	0.00	0.00	0.00
A.1670.46904 MEDIA SUBSCRIPTION	1,425.68	1,679.13	2,000.00	2,000.00	1,208.91	2,000.00	2,000.00	2,000.00	2,000.00
A.1670.48155 MSW	153,521.90	221,686.82	200,000.00	200,000.00	147,460.65	200,000.00	200,000.00	200,000.00	200,000.00
Total Group 4 CONTRACTUAL EXPENSE									
	4,610,378.04	4,877,041.94	5,142,250.00	5,255,224.62	3,002,287.00	4,739,800.00	4,748,700.00	4,748,700.00	4,748,700.00
Total Dept 1670 CENTRAL SERVICES									
	4,610,378.04	4,877,041.94	5,142,250.00	5,255,224.62	3,002,287.00	4,739,800.00	4,748,700.00	4,748,700.00	4,748,700.00

Report Date: 10/14/2015

Account Table:
Alt. Sort Table:

TOWN OF ISLIP Budget Preparation Publication

BUD4050 1.0 Page 48 of 314 Prepared By: JLUDWIG

Account Description		2013 Actual	2014 Actual	Original 2015 Budget	Adjusted 2015 Budget	2015 Actual Per 1-9	2016 DEPT REQ Stage	2016 COMP MTGS Stage	2016 TENT BUD Stage	2016 PREL BUD Stage
Fund A	GENERAL FU	UND								
Type E	Expense									
Dept 1671	CENTRAL M	AIL SERVICES								
Group 1	PERSONAL S	SERVICES								
A.1671.11300 CLERK		35,610.88	62,828.30	71,600.00	71,600.00	35,736.38	74,600.00	74,600.00	74,600.00	74,600.00
A.1671.11900 MAIL CLERK		35,610.87	36,461.84	35,800.00	35,800.00	26,774.66	37,300.00	37,300.00	37,300.00	37,300.00
A.1671.11903 DUPLICATING MACHINE OPE	RATOR	22,924.52	26,886.29	27,800.00	28,575.95	12,304.33	30,300.00	13,750.00	13,750.00	13,750.00
A.1671.12791 SENIOR MAIL CLERK		44,742.73	48,102.41	49,600.00	49,600.00	37,089.56	54,200.00	54,200.00	54,200.00	54,200.00
A.1671.19650 OVERTIME		1,715.28	3,750.18	5,000.00	5,000.00	4,109.68	5,000.00	5,000.00	5,000.00	5,000.00
A.1671.19990 PART TIME REGULAR		294.00	0.00	0.00	0.00	0.00	0.00	0.00	0.00	0.00
A.1671.19991 PART TIME SUMMER		0.00	0.00	10,000.00	10,000.00	2,418.75	10,000.00	10,000.00	10,000.00	10,000.00
Total Group 1 PERSONAL SERVICES										
		140,898.28	178,029.02	199,800.00	200,575.95	118,433.36	211,400.00	194,850.00	194,850.00	194,850.00
Group 4	CONTRACTU	JAL EXPENSE								
A.1671.41001 SUPPLIES		25,587.87	24,917.76	35,000.00	35,000.00	21,360.22	35,000.00	35,000.00	35,000.00	35,000.00
A.1671.44048 OFFICE EQUIPMENT - LEASE		74,493.37	81,611.12	80,000.00	80,000.00	48,306.02	80,000.00	80,000.00	80,000.00	80,000.00
A.1671.44051 MAINTENANCE CONTRACTS		27,194.12	27,732.60	29,500.00	35,877.08	13,009.06	29,500.00	29,500.00	29,500.00	29,500.00
A.1671.45350 EDUCATION & SEMINARS		89.00	96.00	500.00	500.00	96.00	500.00	500.00	500.00	500.00
A.1671.46150 POSTAGE		407,919.26	503,063.16	480,000.00	480,000.00	354,483.66	480,000.00	480,000.00	480,000.00	480,000.00
Total Group 4 CONTRACTUAL EXPENSE										
		535,283.62	637,420.64	625,000.00	631,377.08	437,254.96	625,000.00	625,000.00	625,000.00	625,000.00
Total Dept 1671 CENTRAL MAIL SERVICES										

Report Date: 10/14/2015

Report Date. 10/14/201

Account Table:

Alt. Sort Table:

TOWN OF ISLIP Budget Preparation Publication

BUD4050 1.0 Page 49 of 314 Prepared By: JLUDWIG

Account Description	2013 Actual	2014 Actual	Original 2015 Budget	Adjusted 2015 Budget	2015 Actual Per 1-9	2016 DEPT REQ Stage	2016 COMP MTGS Stage	2016 TENT BUD Stage	2016 PREL BUD Stage
Fund A	GENERAL FUND								
Type E	Expense								
Dept 1671	CENTRAL MAIL SERVICES								
	676,181.90	815,449.66	824,800.00	831,953.03	555,688.32	836,400.00	819,850.00	819,850.00	819,850.00

Report Date: 10/14/2015

Account Table:
Alt. Sort Table:

TOWN OF ISLIP Budget Preparation Publication

BUD4050 1.0 Page 50 of 314

Prepared By: JLUDWIG

Account Description	2013 Actual	2014 Actual	Original 2015 Budget	Adjusted 2015 Budget	2015 Actual Per 1-9	2016 DEPT REQ Stage	2016 COMP MTGS Stage	2016 TENT BUD Stage	2016 PREL BUD Stage
Type E Exp Dept 1680 CE	NERAL FUND pense NTRAL DATA PROCESSING RSONAL SERVICES	3							
A.1680.10044 EXECUTIVE ASSISTANT TO SUPE	RVISOR 76,292.29	76,292.30	76,000.00	76,000.00	54,660.10	76,000.00	76,000.00	76,000.00	76,000.00
A.1680.10052 INTERGOVERNMENTAL RELATION COORDINATOR	NS 0.00	0.00	0.00	0.00	0.00	0.00	20,000.00	20,000.00	20,000.00
A.1680.10054 GOV'T LIAISON OFFICER	70,269.23	77,336.96	60,000.00	60,000.00	28,787.31	60,000.00	60,000.00	60,000.00	60,000.00
A.1680.11360 CLERK TYPIST	33,515.82	36,461.88	35,800.00	35,800.00	26,774.65	37,300.00	37,300.00	37,300.00	37,300.00
A.1680.11422 COMPUTER OPERATOR III	65,078.88	66,632.61	65,400.00	65,400.00	48,930.42	68,100.00	68,100.00	68,100.00	68,100.00
A.1680.11430 COMPUTER TECHNICIAN	54,417.28	55,714.91	54,700.00	74,905.00	42,314.11	56,900.00	78,150.00	78,150.00	78,150.00
A.1680.11440 COMPUTER PROGRAMMER	180,546.14	215,097.75	118,900.00	118,900.00	88,856.77	129,800.00	129,800.00	129,800.00	129,800.00
A.1680.11447 PROGRAMMER ANALYST	64,976.62	121,401.19	125,700.00	125,700.00	93,969.39	137,800.00	137,800.00	137,800.00	137,800.00
A.1680.11460 NETWORK & SYSTEMS COORDIN.	ATOR 80,461.02	82,378.09	80,900.00	80,900.00	60,494.44	84,200.00	84,200.00	84,200.00	84,200.00
A.1680.11461 NETWORK & SYSTEMS SPECIALIS	ST II 66,324.39	71,301.29	73,500.00	73,500.00	54,979.84	80,300.00	80,300.00	80,300.00	80,300.00
A.1680.11463 DATA CONTROL SUPERVISOR	80,461.01	82,378.11	80,900.00	80,900.00	60,494.48	84,200.00	84,200.00	84,200.00	84,200.00
A.1680.11475 DATA PROCESSING EQUIPMENT OPERATOR	47,751.57	48,890.40	48,000.00	48,000.00	35,903.97	50,000.00	50,000.00	50,000.00	50,000.00
A.1680.12810 SENIOR PROGRAM ANALYST	80,460.99	82,200.46	80,900.00	80,900.00	60,494.48	84,200.00	84,200.00	84,200.00	84,200.00
A.1680.12965 SYSTEMS PROGRAMMER	80,461.05	82,378.13	80,900.00	80,900.00	60,494.49	84,200.00	84,200.00	84,200.00	84,200.00
A.1680.12972 NETWORK COMMUNICATION SPE	CIALIST 54,417.28	55,714.88	54,700.00	54,700.00	40,915.60	56,900.00	56,900.00	56,900.00	56,900.00
A.1680.19600 NIGHT DIFFERENTIAL	9,274.12	10,247.38	10,000.00	10,000.00	7,457.88	10,000.00	10,000.00	10,000.00	10,000.00
A.1680.19650 OVERTIME	27,944.39	26,287.46	29,000.00	29,000.00	15,605.58	29,000.00	29,000.00	29,000.00	29,000.00
A.1680.19655									

Report Date: 10/14/2015

Account Table:
Alt. Sort Table:

TOWN OF ISLIP Budget Preparation Publication

BUD4050 1.0 Page 51 of 314 Prepared By: JLUDWIG

A.1680.19991	Account Description	2013 Actual	2014 Actual	Original 2015 Budget	Adjusted 2015 Budget	2015 Actual Per 1-9	2016 DEPT REQ Stage	2016 COMP MTGS Stage	2016 TENT BUD Stage	2016 PREL BUD Stage
Pote	Fund A	GENERAL FUND								
A-1880_1995 A-18	Гуре Е	Expense								
A 1680.19656 OUT OF CLASSFICATION 260.68 280.68 280.68 350.00 350.00 220.57 350.00	•		G							
OUTO F CLASSIFICATION 260.68 280.68 350.00 350.00 220.57 350.00 350.00 350.00 350.00 A 150.00 A 1	Group 1	PERSONAL SERVICES								
PART TIME REGULAR 12,452.50 11,877.87 9,000.00 18,000.00 18,000.00 12,000.00		260.68	280.68	350.00	350.00	220.57	350.00	350.00	350.00	350.00
PART TIME SUMMER 2,765.00 6,490.00 12,000.00 12,000.00 7,166.25 12,000.00 9,000.00 9,000.00 12		12,452.50	11,877.87	9,000.00	18,000.00	18,678.06	9,000.00	12,000.00	12,000.00	12,000.00
PERSONAL SERVICES 1,088,130.26 1,209,362.35 1,096,650.06 1,125,855.06 807,198.39 1,150,250.06 1,191,500.06 1		2,765.00	6,490.00	12,000.00	12,000.00	7,166.25	12,000.00	9,000.00	9,000.00	9,000.00
Roup 2 EQUIPMENT & CAPITAL OUTLAY	•									
A.1680.22100 FURNITURE & FIXTURES 0.00 679.00 0.00 0.00 0.00 0.00 0.00 0.00 0.00		1,088,130.26	1,209,362.35	1,096,650.00	1,125,855.00	807,198.39	1,150,250.00	1,191,500.00	1,191,500.00	1,191,500.00
FURNITURE & FIXTURES 0.00 679.00 0.00 0.00 0.00 0.00 0.00 0.00 0.00	Group 2	EQUIPMENT & CAPITAL OUT	LAY							
A.1680.22200		0.00	679.00	0.00	0.00	0.00	0.00	0.00	0.00	0.00
Total Group 2 EQUIPMENT & CAPITAL OUTLAY 0.00 679.00 0.00 800.00 0.00 0.00 0.00 0.00 0.0										0.00
Group 4 CONTRACTUAL EXPENSE A.1680.41000 OFFICE SUPPLIES 4,166.16 6,246.53 5,000.00 5,724.54 5,109.54 5,000.00 5,500.00 5,500.00 5,500.00 7,600.00 7,600.00 7,600.00 7,600.00 11,796.17 4,996.17 7,600.00 7,600.00 7,600.00 130,000.	Total Group 2									
Group 4 CONTRACTUAL EXPENSE A.1680.41000 OFFICE SUPPLIES 4,166.16 6,246.53 5,000.00 5,724.54 5,109.54 5,000.00 5,500.00 5,500.00 5,500.00 7,600.	EQUIPMENT & CAPITAL OUTL		670.00	0.00			0.00			0.00
A.1680.41000 OFFICE SUPPLIES 4,166.16 6,246.53 5,000.00 5,724.54 5,109.54 5,000.00 5,500.00 5,500.00 5,500.00 5,500.00 5,500.00 5,500.00 6,006.61 5,430.22 7,600.00 11,796.17 4,996.17 7,600.00 7,600.00 7,600.00 7,600.00 7,600.00 130,000.00		0.00	679.00	0.00	800.00	0.00	0.00	0.00	0.00	0.00
OFFICE SUPPLIES 4,166.16 6,246.53 5,000.00 5,724.54 5,109.54 5,000.00 5,500.00 5,500.00 A.1680.41002 YR END EXPENSES 6,006.61 5,430.22 7,600.00 11,796.17 4,996.17 7,600.00 7,600.00 7,600.00 A.1680.41010 E D P SUPPLIES 116,104.57 138,710.31 121,000.00 137,716.48 111,283.64 130,000.00 130,000.00 130,000.00 1 A.1680.41050 PROGRAM PRODUCTS 96,386.32 64,661.42 42,000.00 134,772.78 104,546.66 130,000.00 130,000.00 130,000.00 1	Group 4	CONTRACTUAL EXPENSE								
YR END EXPENSES 6,006.61 5,430.22 7,600.00 11,796.17 4,996.17 7,600.00 7,600.00 7,600.00 A.1680.41010 E D P SUPPLIES 116,104.57 138,710.31 121,000.00 137,716.48 111,283.64 130,000.00		4,166.16	6,246.53	5,000.00	5,724.54	5,109.54	5,000.00	5,500.00	5,500.00	5,500.00
E D P SUPPLIES 116,104.57 138,710.31 121,000.00 137,716.48 111,283.64 130,000.00 130,000.00 130,000.00 1 A.1680.41050 PROGRAM PRODUCTS 96,386.32 64,661.42 42,000.00 134,772.78 104,546.66 130,000.00 130,00		6,006.61	5,430.22	7,600.00	11,796.17	4,996.17	7,600.00	7,600.00	7,600.00	7,600.00
PROGRAM PRODUCTS 96,386.32 64,661.42 42,000.00 134,772.78 104,546.66 130,000.00 130,000.00 130,000.00 1		116,104.57	138,710.31	121,000.00	137,716.48	111,283.64	130,000.00	130,000.00	130,000.00	130,000.00
A 4000 44050		96,386.32	64,661.42	42,000.00	134,772.78	104,546.66	130,000.00	130,000.00	130,000.00	130,000.00
ANNUAL MAINTENANCE (CURRENT	A.1680.41052 ANNUAL MAINTENANCE / SUP	PORT 560,612.72	556,770.12	713,615.00	722,476.67	375,834.45	697,000.00	697,000.00	697,000.00	697,000.00
A.1680.44100 OFFICE EQUIPMENT - REPAIR 0.00 0.00 0.00 3,016.77 1,788.00 0.00 0.00 0.00		0.00	0.00	0.00	3,016.77	1,788.00	0.00	0.00	0.00	0.00
A.1680.44300 SERVICE CONTRACTS 67,396.00 96,348.09 105,000.00 127,005.06 35,600.00 200,000.00 200,000.00 200,000.00 2		67,396.00	96,348.09	105,000.00	127,005.06	35,600.00	200,000.00	200,000.00	200,000.00	200,000.00
A.1680.46900 MISCELLANEOUS & TRAVEL 1,604.30 1,333.57 1,500.00 2,044.94 1,791.12 1,500.00 1,500.00 1,500.00		1,604.30	1,333.57	1,500.00	2,044.94	1,791.12	1,500.00	1,500.00	1,500.00	1,500.00

1,940,406.94

2,079,541.61

Report Date: 10/14/2015

Account Table:
Alt. Sort Table:

TOWN OF ISLIP
Budget Preparation Publication

BUD4050 1.0 Page 52 of 314 Prepared By: JLUDWIG

2,363,100.00

Fiscal Year: 2016 Period From: 1 To: 9

Account Description	2013 Actual	2014 Actual	Original 2015 Budget	Adjusted 2015 Budget	2015 Actual Per 1-9	2016 DEPT REQ Stage	2016 COMP MTGS Stage	2016 TENT BUD Stage	2016 PREL BUD Stage
Fund A	GENERAL FUND								
Type E	Expense								
Dept 1680	CENTRAL DATA PROCESSING								
Group 4	CONTRACTUAL EXPENSE								
Total Group 4 CONTRACTUAL EXPENSE									
	852,276.68	869,500.26	995,715.00	1,144,553.41	640,949.58	1,171,100.00	1,171,600.00	1,171,600.00	1,171,600.00
Total Dept 1680 CENTRAL DATA PROCESSIN	IG								

2,271,208.41

1,448,147.97

2,321,350.00

2,363,100.00

2,363,100.00

2,092,365.00

Report Date: 10/14/2015

Account Table:

TOWN OF ISLIP
Budget Preparation Publication

Fiscal Year: 2016 Period From: 1 To: 9

BUD4050 1.0 Page 53 of 314 Prepared By: JLUDWIG

Alt. Sort Table:

Account Description	2013 Actual	2014 Actual	Original 2015 Budget	Adjusted 2015 Budget	2015 Actual Per 1-9	2016 DEPT REQ Stage	2016 COMP MTGS Stage	2016 TENT BUD Stage	2016 PREL BUD Stage
Fund A Type E Dept 1980 Group 4	GENERAL FUND Expense MTA PAYROLL TAX CONTRACTUAL EXPENSE								
A.1980.41234 MTA PAYROLL TAX	97,794.38	104,667.14	120,357.00	120,357.00	80,527.86	0.00	118,000.00	118,000.00	118,000.00
Total Group 4 CONTRACTUAL EXPENSE	97,794.38	104,667.14	120,357.00	120,357.00	80,527.86	0.00	118,000.00	118,000.00	118,000.00
Total Dept 1980 MTA PAYROLL TAX		, 							,
	97,794.38	104,667.14	120,357.00	120,357.00	80,527.86	0.00	118,000.00	118,000.00	118,000.00

Report Date: 10/14/2015

Account Table:
Alt. Sort Table:

TOWN OF ISLIP Budget Preparation Publication

BUD4050 1.0 Page 54 of 314 Prepared By: JLUDWIG

Account Description	2013 Actual	2014 Actual	Original 2015 Budget	Adjusted 2015 Budget	2015 Actual Per 1-9	2016 DEPT REQ Stage	2016 COMP MTGS Stage	2016 TENT BUD Stage	2016 PREL BUD Stage
Fund A Type E Dept 1990 Group 4	GENERAL FUND Expense SPECIAL ITEMS CONTRACTUAL EXPENSE								
A.1990.45960 KEEP ISLIP CLEAN (KIC)	65,000.00	65,000.00	65,000.00	65,000.00	50,597.63	65,000.00	65,000.00	65,000.00	65,000.00
A.1990.46050 VETS ORGANIZ.ROOM MAINT	4,000.00	3,494.08	4,000.00	4,000.00	1,500.00	4,000.00	4,000.00	4,000.00	4,000.00
A.1990.46060 VETERAN CELEBRATIONS	2,100.00	1,850.00	2,050.00	2,050.00	1,050.00	2,050.00	2,050.00	2,050.00	2,050.00
A.1990.46500 CLAIMS & JUDGEMENTS	0.00	18,060.00	0.00	0.00	0.00	0.00	0.00	0.00	0.00
A.1990.46600 TAX ON TOWN LAND	127.98	0.00	1,000.00	1,000.00	207.90	500.00	500.00	500.00	500.00
Total Group 4 CONTRACTUAL EXPENSE									
	71,227.98	88,404.08	72,050.00	72,050.00	53,355.53	71,550.00	71,550.00	71,550.00	71,550.00
Total Dept 1990 SPECIAL ITEMS									
	71,227.98	88,404.08	72,050.00	72,050.00	53,355.53	71,550.00	71,550.00	71,550.00	71,550.00

Report Date: 10/14/2015

Account Table:
Alt. Sort Table:

TOWN OF ISLIP Budget Preparation Publication

BUD4050 1.0 Page 55 of 314 Prepared By: JLUDWIG

Account	2013	2014	Original 2015	Adjusted 2015	2015 Actual	2016 DEPT REQ	2016 COMP MTGS	2016 TENT BUD	2016 PREL BUD
Description	Actual	Actual	Budget	Budget	Per 1-9	Stage	Stage	Stage	Stage
	SENERAL FUND								
,	Expense PUBLIC SAFETY ENFORCEMENT	-							
	PERSONAL SERVICES	•							
	ENCOUNE DERVICES								
A.3010.10187 COMMISSIONER	100,434.62	101,388.44	101,000.00	101,000.00	72,642.02	101,000.00	101,000.00	101,000.00	101,000.00
A.3010.10188 DEPUTY COMMISSIONER	62,266.80	75,288.46	75,000.00	75,000.00	52,499.72	75,000.00	75,000.00	75,000.00	75,000.00
A.3010.10189 EXECUTIVE ASSISTANT	42,577.61	52,519.33	60,000.00	60,000.00	24,748.99	55,000.00	55,000.00	55,000.00	55,000.00
A.3010.10190 SECRETARY TO COMMISSIONE	R 3,022.85	2,512.58	50,000.00	50,000.00	21,922.20	60,000.00	60,000.00	60,000.00	60,000.00
A.3010.10196 CHIEF DEPUTY COMMISSIONER	62,769.37	80,653.81	90,000.00	90,000.00	64,730.05	90,000.00	90,000.00	90,000.00	90,000.00
A.3010.10710 SECRETARY COMMISSIONER O & REC	F PARKS 0.00	8,794.02	0.00	0.00	0.00	0.00	0.00	0.00	0.00
A.3010.11035 SENIOR ADMINISTRATIVE ASSIS	STANT 0.00	58,255.38	0.00	0.00	0.00	0.00	0.00	0.00	0.00
A.3010.11040 ADMINISTRATIVE ASSISTANT	15,080.69	0.00	0.00	0.00	0.00	0.00	0.00	0.00	0.00
A.3010.12110 HEAD CLERK	66,324.37	71,301.35	73,500.00	73,500.00	54,979.87	80,300.00	80,300.00	80,300.00	80,300.00
A.3010.12660 SENIOR CLERK TYPIST	44,022.13	45,072.35	44,300.00	44,300.00	33,099.00	46,100.00	46,100.00	46,100.00	46,100.00
A.3010.15481 GUARD II	215,122.13	0.00	0.00	0.00	0.00	0.00	0.00	0.00	0.00
A.3010.15766 PARK RANGER I	461,492.57	364,216.02	375,836.00	363,336.00	290,953.66	383,550.00	393,447.00	393,447.00	393,447.00
A.3010.15767 PUBLIC SAFETY DISPATCHER I	284,671.75	262,494.73	339,400.00	339,400.00	119,011.65	275,100.00	201,300.00	201,300.00	201,300.00
A.3010.15768 DISPATCHER II	0.00	8,576.27	121,574.00	121,574.00	92,340.01	126,400.00	126,400.00	126,400.00	126,400.00
A.3010.15769 PARK RANGER II	50,046.00	143,264.33	159,060.00	172,138.67	229,363.01	169,620.00	234,859.00	234,859.00	234,859.00
A.3010.15770 PARK RANGER III	40,183.87	54,688.35	58,476.00	58,476.00	54,918.75	105,014.00	60,843.00	60,843.00	60,843.00
A.3010.16040 TAXI/TOW TRUCK SAFETY INSP	ECTOR 56,456.96	57,192.03	56,200.00	56,200.00	42,222.87	58,400.00	58,400.00	58,400.00	58,400.00
A.3010.16041									

Report Date: 10/14/2015

Account Table:
Alt. Sort Table:

TOWN OF ISLIP Budget Preparation Publication

BUD4050 1.0 Page 56 of 314 Prepared By: JLUDWIG

Account Description	2013 Actual	2014 Actual	Original 2015 Budget	Adjusted 2015 Budget	2015 Actual Per 1-9	2016 DEPT REQ Stage	2016 COMP MTGS Stage	2016 TENT BUD Stage	2016 PREL BUD Stage
Fund A GENERAL FUI Type E Expense Dept 3010 PUBLIC SAFE Group 1 PERSONAL SI	TY ENFORCEMEI	NT							
A.3010.16041 VEHICLE RECOVERY OFFICER	63,004.77	63,894.80	105,200.00	105,200.00	47,171.05	108,000.00	65,300.00	65,300.00	65,300.00
A.3010.19600 NIGHT DIFFERENTIAL	65,487.59	50,983.18	90,000.00	91,307.88	37,277.88	90,000.00	70,000.00	70,000.00	70,000.00
A.3010.19650 OVERTIME	226,514.51	469,058.82	275,000.00	275,000.00	312,296.83	275,000.00	275,000.00	275,000.00	275,000.00
A.3010.19655 OUT OF CLASSIFICATION	2,201.06	5,062.58	2,000.00	2,000.00	2,662.51	2,000.00	2,000.00	2,000.00	2,000.00
A.3010.19990 PART TIME REGULAR	72,543.50	129,058.86	90,000.00	90,000.00	89,415.00	110,000.00	110,000.00	110,000.00	110,000.00
A.3010.19991 PART TIME SUMMER	96,357.50	148,738.25	40,000.00	40,000.00	113,701.75	40,000.00	40,000.00	40,000.00	40,000.00
A.3010.19992 PART TIME SUMMER - MARINA GUARDS	26,148.00	228,881.50	330,000.00	330,000.00	283,478.00	330,000.00	330,000.00	330,000.00	330,000.00
Total Group 1 PERSONAL SERVICES									
	2,056,728.65	2,481,895.44	2,536,546.00	2,538,432.55	2,039,434.82	2,580,484.00	2,474,949.00	2,474,949.00	2,474,949.00
Group 2 EQUIPMENT 8	CAPITAL OUTLA	AY							
A.3010.22100 FURNITURE & FIXTURES	0.00	0.00	10,000.00	10,000.00	0.00	5,000.00	0.00	0.00	0.00
A.3010.22500 OTHER EQUIPMENT	0.00	558.00	0.00	0.00	0.00	0.00	0.00	0.00	0.00
A.3010.22540 PORTABLE EQUIPMENT	0.00	534.00	0.00	0.00	0.00	0.00	0.00	0.00	0.00
Total Group 2 EQUIPMENT & CAPITAL OUTLAY									
	0.00	1,092.00	10,000.00	10,000.00	0.00	5,000.00	0.00	0.00	0.00
Group 4 CONTRACTUA	AL EXPENSE								
A.3010.41000 OFFICE SUPPLIES	3,490.21	5,570.61	5,000.00	5,000.00	2,043.19	5,000.00	5,000.00	5,000.00	5,000.00
A.3010.41052 ANNUAL MAINTENANCE/SUPPORT									
	0.00	0.00	105,000.00	105,000.00	86,794.00	100,000.00	100,000.00	100,000.00	100,000.00

Report Date: 10/14/2015

Account Table:
Alt. Sort Table:

TOWN OF ISLIP Budget Preparation Publication

BUD4050 1.0 Page 57 of 314 Prepared By: JLUDWIG

Account	2013	2014	Original 2015	Adjusted 2015	2015 Actual	2016 DEPT REQ	2016 COMP MTGS	2016 TENT BUD	2016 PREL BUD
Description	Actual	Actual	Budget	Budget	Per 1-9	Stage	Stage	Stage	Stage
Fund A	GENERAL FUND								
Type E	Expense								
Dept 3010	PUBLIC SAFETY ENFORCEME	NT							
Group 4	CONTRACTUAL EXPENSE								
A.3010.44000 PRINTING	2,892.40	2,359.50	2,500.00	2,725.00	2,042.00	3,000.00	3,000.00	3,000.00	3,000.00
A.3010.44040 PRINTING & ADVERTISING	0.00	0.00	2,000.00	2,000.00	1,679.88	2,000.00	2,000.00	2,000.00	2,000.00
A.3010.44110 PROPERTY REPAIR	0.00	0.00	5,000.00	5,000.00	0.00	5,000.00	2,000.00	2,000.00	2,000.00
A.3010.44120 EQUIPMENT REPAIR	11,327.06	68.00	4,000.00	22,000.00	7,518.38	20,000.00	20,000.00	20,000.00	20,000.00
A.3010.44121 RADIO REPAIR	1,582.25	7,087.48	10,000.00	15,000.00	7,897.30	15,000.00	15,000.00	15,000.00	15,000.00
A.3010.44122 EMERG.GENERATOR SERV.CO	DNTRACT 1,250.75	680.00	1,700.00	2,488.80	494.25	1,700.00	0.00	0.00	0.00
A.3010.44168 UNIFORMS	13,048.71	25,201.46	25,000.00	25,000.00	22,639.02	35,000.00	35,000.00	35,000.00	35,000.00
A.3010.44169 UNIFORMS -MARINA GUARDS	0.00	1,000.00	2,500.00	2,500.00	2,008.19	2,100.00	2,100.00	2,100.00	2,100.00
A.3010.44200 ABANDONED VEHICLES	13,891.75	38,062.50	45,000.00	45,000.00	20,947.50	45,000.00	45,000.00	45,000.00	45,000.00
A.3010.44300 SERVICE CONTRACTS	70,768.92	73,040.51	75,000.00	75,000.00	46,487.76	75,000.00	75,000.00	75,000.00	75,000.00
A.3010.45006 OUTSIDE PROFESSIONAL	47,575.00	52,881.50	65,000.00	77,500.00	31,054.00	163,000.00	163,000.00	163,000.00	95,000.00
A.3010.45350 EDUCATION & SEMINARS	0.00	3,450.80	5,000.00	5,000.00	1,452.62	5,000.00	5,000.00	5,000.00	5,000.00
A.3010.46900 MISCELLANEOUS & TRAVEL	2,247.60	11,983.67	2,500.00	5,681.86	2,479.96	10,000.00	10,000.00	10,000.00	10,000.00
Total Group 4 CONTRACTUAL EXPENSE									
	171,269.54	224,208.48	359,200.00	398,895.66	236,838.05	490,800.00	486,100.00	486,100.00	418,100.00
Total Dept 3010 PUBLIC SAFETY ENFORCEME	:NT								
	2,227,998.19	2,707,195.92	2,905,746.00	2,947,328.21	2,276,272.87	3,076,284.00	2,961,049.00	2,961,049.00	2,893,049.00

Report Date: 10/14/2015

Account Table:

Alt. Sort Table:

TOWN OF ISLIP Budget Preparation Publication

Page 58 of 314 Prepared By: JLUDWIG

BUD4050 1.0

Fiscal Year: 2016	Period From:	1 To: 9
-------------------	--------------	---------

Account Description	2013 Actual	2014 Actual	Original 2015 Budget	Adjusted 2015 Budget	2015 Actual Per 1-9	2016 DEPT REQ Stage	2016 COMP MTGS Stage	2016 TENT BUD Stage	2016 PREL BUD Stage
Fund A Type E Dept 3120 Group 1	GENERAL FUND Expense LAW ENFORCEMENT OFFICE PERSONAL SERVICES								
A.3120.10179 EXECUTIVE ASSIST.TO T.A.	37,426.15	37,503.36	40,200.00	43,200.00	30,763.77	43,200.00	43,200.00	43,200.00	43,200.00
A.3120.10180 ASSISTANT TOWN ATTORNEY	116,279.10	132,378.81	272,600.00	269,600.00	141,900.25	251,000.00	241,000.00	241,000.00	241,000.00
A.3120.11880 LEGAL SECRETARY	17,853.52	39,109.37	40,300.00	40,300.00	24,942.82	84,100.00	84,100.00	84,100.00	84,100.00
A.3120.12120 PRINCIPAL CLERK	49,716.41	0.00	0.00	0.00	0.00	0.00	0.00	0.00	0.00
A.3120.12660 SENIOR CLERK TYPIST	98,450.41	41,589.98	74,900.00	74,900.00	32,072.36	79,400.00	46,100.00	46,100.00	46,100.00
A.3120.19990 PART TIME REGULAR	4,001.25	2,215.00	6,000.00	6,000.00	925.00	6,000.00	3,000.00	3,000.00	3,000.00
A.3120.19991 PART TIME SUMMER	4,037.50	2,270.00	4,000.00	4,000.00	292.50	4,000.00	2,000.00	2,000.00	2,000.00
Total Group 1 PERSONAL SERVICES									
	327,764.34	255,066.52	438,000.00	438,000.00	230,896.70	467,700.00	419,400.00	419,400.00	419,400.00
Group 4	CONTRACTUAL EXPENSE								
A.3120.41000 OFFICE SUPPLIES	492.63	0.00	0.00	0.00	0.00	0.00	0.00	0.00	0.00
A.3120.44040 PRINTING & ADVERTISING	750.00	565.20	700.00	700.00	0.00	700.00	700.00	700.00	700.00
Total Group 4 CONTRACTUAL EXPENSE									
	1,242.63	565.20	700.00	700.00	0.00	700.00	700.00	700.00	700.00
Total Dept 3120 LAW ENFORCEMENT OFFICE									
	329,006.97	255,631.72	438,700.00	438,700.00	230,896.70	468,400.00	420,100.00	420,100.00	420,100.00

Report Date: 10/14/2015

Account Table:
Alt. Sort Table:

TOWN OF ISLIP Budget Preparation Publication

BUD4050 1.0 Page 59 of 314 Prepared By: JLUDWIG

Account Description	2013 Actual	2014 Actual	Original 2015 Budget	Adjusted 2015 Budget	2015 Actual Per 1-9	2016 DEPT REQ Stage	2016 COMP MTGS Stage	2016 TENT BUD Stage	2016 PREL BUD Stage
Fund A	GENERAL FUND					3			232
Type E	Expense								
Dept 3121	CODE ENFORCEMENT								
Group 1	PERSONAL SERVICES								
A.3121.11000 ACCOUNT CLERK	4,428.00	32,091.82	33,600.00	33,600.00	25,129.06	36,700.00	36,700.00	36,700.00	36,700.00
A.3121.11040 ADMINISTRATIVE ASSISTANT	70,607.80	13,493.00	0.00	0.00	0.00	0.00	0.00	0.00	0.00
A.3121.11296 CHIEF FIRE MARSHAL	74,133.78	76,234.36	80,850.00	80,850.00	62,994.49	84,200.00	84,200.00	84,200.00	84,200.00
A.3121.11297 ASSISTANT CHIEF FIRE MARS	SHAL 10,318.02	68,696.55	73,500.00	73,500.00	54,979.86	80,300.00	80,300.00	80,300.00	80,300.00
A.3121.11360 CLERK TYPIST	36,903.48	36,757.59	88,000.00	88,000.00	43,903.98	91,000.00	77,900.00	77,900.00	77,900.00
A.3121.11740 FIRE MARSHALL I	318,918.83	431,654.98	517,850.00	517,850.00	438,126.79	572,300.00	671,050.00	671,050.00	671,050.00
A.3121.11746 FIRE MARSHALL II	106,756.23	62,771.42	195,200.00	195,200.00	50,508.70	204,900.00	73,900.00	73,900.00	73,900.00
A.3121.11980 ORDINANCE INSPECTOR	27,906.08	0.00	0.00	0.00	0.00	0.00	0.00	0.00	0.00
A.3121.12120 PRINCIPAL CLERK	54,417.30	55,714.90	54,700.00	54,700.00	40,915.59	56,900.00	56,900.00	56,900.00	56,900.00
A.3121.12640 SENIOR CLERK	44,022.11	37,273.46	44,300.00	44,300.00	14,246.71	46,100.00	0.00	0.00	0.00
A.3121.12660 SENIOR CLERK TYPIST	40,622.62	43,672.43	44,300.00	44,300.00	33,099.00	46,100.00	46,100.00	46,100.00	46,100.00
A.3121.16085 INVESTIGATORS	455,018.65	515,175.62	702,300.00	681,543.76	376,561.68	769,400.00	707,600.00	707,600.00	707,600.00
A.3121.16086 SENIOR INVESTIGATOR	129,767.19	138,368.79	210,500.00	212,500.00	96,851.19	216,000.00	130,600.00	130,600.00	130,600.00
A.3121.16087 CHIEF TOWN INVESTIGATOR	18,491.60	74,433.72	73,100.00	73,100.00	54,699.35	76,100.00	76,100.00	76,100.00	76,100.00
A.3121.16088 PRINCIPAL TOWN INVESTIGA	TOR 0.00	0.00	66,700.00	66,700.00	45,431.71	67,600.00	67,600.00	67,600.00	67,600.00
A.3121.19600 NIGHT DIFFERENTIAL	21,022.15	16,478.71	60,000.00	60,000.00	12,491.94	60,000.00	30,000.00	30,000.00	30,000.00
A.3121.19650 OVERTIME	95,270.54	204,028.01	175,000.00	173,000.00	157,733.97	190,000.00	230,000.00	230,000.00	210,000.00
A.3121.19655 OUT OF CLASSIFICATION	1,051.22	3.39	1,000.00	1,000.00	0.00	1,000.00	1,000.00	1,000.00	1,000.00

Report Date: 10/14/2015

Account Table:

TOWN OF ISLIP Budget Preparation Publication

BUD4050 1.0 Page 60 of 314

Prepared By: JLUDWIG

Alt. Sort Table: Fiscal Year: 2016 Period From: 1 To: 9

Account Description			Origina 014 201 tual Budge	5 2015	Actual	2016 DEPT REQ Stage	2016 COMP MTGS Stage	2016 TENT BUD Stage	2016 PREL BUD Stage
Fund A Type E Dept 3121 Group 1	GENERAL FUND Expense CODE ENFORCEMENT PERSONAL SERVICES								
A.3121.19990 PART TIME REGULAR	93,79	0.84 171,060	.00 125,000.00	125,000.00	78,291.50	125,000.00	125,000.00	125,000.00	125,000.00
A.3121.19991 PART TIME SUMMER	42,08	3.00 105,632	.50 50,000.00	50,000.00	56,717.00	50,000.00	50,000.00	50,000.00	50,000.00
Total Group 1 PERSONAL SERVICES	1,645,52	9.44 2,083,541	.25 2,595,900.00	2,575,143.76	1,642,682.52	2,773,600.00	2,544,950.00	2,544,950.00	2,524,950.00
Group 2	EQUIPMENT & CAPITAL	OUTLAY							
A.3121.22100 FURNITURE & FIXTURES		0.00 0	.00 10,000.00	10,000.00	622.72	5,000.00	0.00	0.00	0.00
Total Group 2 EQUIPMENT & CAPITAL OUT	LAY								
		0.00 0	.00 10,000.00	10,000.00	622.72	5,000.00	0.00	0.00	0.00
Group 4	CONTRACTUAL EXPENS	SE							
A.3121.41000 OFFICE SUPPLIES	6,27	9.97 6,168	.86 7,000.00	7,110.75	2,182.60	7,000.00	7,000.00	7,000.00	7,000.00
A.3121.41701 FIRE EXTINGUISHER SERVIO	CE .	0.00 0	.00 20,000.00	20,000.00	2,202.00	20,000.00	20,000.00	20,000.00	20,000.00
A.3121.44030 LEGAL PUBLICATIONS	1,32	3.98 425	.78 2,000.00	2,000.00	1,413.98	3,500.00	3,500.00	3,500.00	3,500.00
A.3121.44040 PRINTING & ADVERTISING	4,40	0.00 3,852	.75 4,000.00	5,000.00	4,315.75	5,500.00	5,500.00	5,500.00	5,500.00
A.3121.44120 EQUIPMENT REPAIR		0.00 0	.00 500.00	500.00	406.85	2,500.00	1,250.00	1,250.00	1,250.00
A.3121.44171 UNIFORMS & SAFETY EQUIP	MENT 3,94	3.95 7,959	.13 25,000.00	25,000.00	8,275.97	30,000.00	30,000.00	30,000.00	30,000.00
A.3121.45006 OUTSIDE PROFESSIONAL	97,95	5.00 0	.00 0.00	0.00	0.00	0.00	3,000.00	3,000.00	3,000.00
A.3121.45350 EDUCATION & SEMINARS	4,99	8.00 3,471	.94 8,000.00	8,000.00	7,054.39	0.00	8,000.00	8,000.00	8,000.00
A.3121.46900 MISCELLANEOUS & TRAVEL			·		2,957.99	0.00	10,000.00	10,000.00	10,000.00
Total Group 4									

Report Date: 10/14/2015

Account Table:

TOWN OF ISLIP Budget Preparation Publication

BUD4050 1.0 Page 61 of 314 Prepared By: JLUDWIG

Alt. Sort Table: Fiscal Year: 2016 Period From: 1 To: 9

2013 Actual	2014 Actual	Original 2015 Budget	Adjusted 2015 Budget	2015 Actual Per 1-9	2016 DEPT REQ Stage	2016 COMP MTGS Stage	2016 TENT BUD Stage	2016 PREL BUD Stage
ENERAL FUND								
pense								
DDE ENFORCEMENT								
ONTRACTUAL EXPENSE								
126,350.61	35,315.11	81,500.00	81,876.75	28,809.53	68,500.00	88,250.00	88,250.00	88,250.00
4 774 000 05	2 440 050 20	2 607 400 00	2 007 000 54	4 670 444 77	2 247 400 00	2 622 200 00	2 622 200 00	2.613.200.00
	Actual ENERAL FUND pense DDE ENFORCEMENT ONTRACTUAL EXPENSE	Actual Actual ENERAL FUND pense DDE ENFORCEMENT ONTRACTUAL EXPENSE 126,350.61 35,315.11	2013 2014 2015 Actual Actual Budget ENERAL FUND pense DDE ENFORCEMENT ONTRACTUAL EXPENSE 126,350.61 35,315.11 81,500.00	2013 2014 2015 2015 Actual Actual Budget Budget ENERAL FUND pense DDE ENFORCEMENT ONTRACTUAL EXPENSE 126,350.61 35,315.11 81,500.00 81,876.75	2013 2014 2015 2015 Actual Actual Budget Budget Per 1-9 ENERAL FUND pense DDE ENFORCEMENT DNTRACTUAL EXPENSE 126,350.61 35,315.11 81,500.00 81,876.75 28,809.53	2013 2014 2015 2015 Actual DEPT REQ Actual Actual Budget Budget Per 1-9 Stage ENERAL FUND pense DDE ENFORCEMENT ONTRACTUAL EXPENSE 126,350.61 35,315.11 81,500.00 81,876.75 28,809.53 68,500.00	2013 2014 2015 2015 Actual DEPT REQ COMP MTGS Budget Per 1-9 Stage Stage ENERAL FUND pense DDE ENFORCEMENT ONTRACTUAL EXPENSE 126,350.61 35,315.11 81,500.00 81,876.75 28,809.53 68,500.00 88,250.00	2013

Report Date: 10/14/2015

Account Table:
Alt. Sort Table:

TOWN OF ISLIP Budget Preparation Publication

BUD4050 1.0 Page 62 of 314

Prepared By: JLUDWIG

Account Description	2013 Actual	2014 Actual	Original 2015 Budget	Adjusted 2015 Budget	2015 Actual Per 1-9	2016 DEPT REQ Stage	2016 COMP MTGS Stage	2016 TENT BUD Stage	2016 PREL BUD Stage
Fund A	GENERAL FUND							_	
Type E	Expense								
Dept 3310	TRAFFIC SAFETY OFFICE								
Group 1	PERSONAL SERVICES								
A.3310.11019 PUBLIC WORKS PROJECT SU	PERVISOR 74,133.77	75,900.31	74,500.00	74,500.00	55,739.04	77,500.00	77,500.00	77,500.00	77,500.00
A.3310.11020 ADMINISTRATIVE AIDE	61,980.02	63,457.25	62,300.00	62,300.00	46,600.40	64,800.00	64,800.00	64,800.00	64,800.00
A.3310.11640 ENGINEERING AIDE	39,133.38	0.00	0.00	0.00	0.00	0.00	0.00	0.00	0.00
A.3310.11940 NEIGHBORHOOD AIDE	0.00	29,199.84	38,400.00	38,400.00	28,061.29	42,000.00	42,000.00	42,000.00	42,000.00
A.3310.13007 TRAFFIC ENGINEER III	0.00	46,914.26	57,600.00	57,600.00	43,077.32	62,900.00	62,900.00	62,900.00	62,900.00
A.3310.13021 TRAFFIC TECHNICIAN III	61,980.01	63,457.23	62,300.00	62,300.00	46,600.40	64,800.00	64,800.00	64,800.00	64,800.00
A.3310.15700 MAINTENANCE MECHANIC I	82,422.32	48,849.41	49,500.00	49,500.00	36,822.38	86,200.00	51,500.00	51,500.00	51,500.00
A.3310.15740 MAINTENANCE MECHANIC III	57,056.95	53,953.81	56,200.00	56,200.00	42,173.76	58,400.00	58,400.00	58,400.00	58,400.00
A.3310.15741 MAINT.MECHANIC IV	600.00	51,736.58	60,800.00	60,800.00	45,623.26	63,200.00	63,200.00	63,200.00	63,200.00
A.3310.15742 MAINT.MECHANIC IV COORD.	64,567.74	66,110.02	64,900.00	64,900.00	48,547.01	67,600.00	67,600.00	67,600.00	67,600.00
A.3310.19650 OVERTIME	23,934.05	27,982.90	27,750.00	27,750.00	23,836.73	37,500.00	37,500.00	37,500.00	37,500.00
A.3310.19655 OUT OF CLASSIFICATION	5,276.91	2,285.51	5,000.00	8,000.00	4,415.64	7,500.00	7,500.00	7,500.00	7,500.00
A.3310.19990 PART TIME REGULAR	5,813.00	16,232.00	25,000.00	22,000.00	10,050.00	30,000.00	30,000.00	30,000.00	30,000.00
A.3310.19991 PART TIME SUMMER	4,182.50	7,650.00	15,000.00	15,000.00	7,867.50	20,000.00	20,000.00	20,000.00	20,000.00
Total Group 1 PERSONAL SERVICES									
	481,080.65	553,729.12	599,250.00	599,250.00	439,414.73	682,400.00	647,700.00	647,700.00	647,700.00
Group 2	EQUIPMENT & CAPITAL OUTLA	ΛΥ							
A.3310.22550 SHOP EQUIPMENT	5,345.00	5,278.96	5,000.00	5,000.00	0.00	17,500.00	6,000.00	6,000.00	6,000.00
Total Group 2									

Report Date: 10/14/2015

Account Table:
Alt. Sort Table:

TOWN OF ISLIP Budget Preparation Publication

BUD4050 1.0 Page 63 of 314 Prepared By: JLUDWIG

Account Description		2013 Actual	2014 Actual	Original 2015 Budget	Adjusted 2015 Budget	2015 Actual Per 1-9	2016 DEPT REQ Stage	2016 COMP MTGS Stage	2016 TENT BUD Stage	2016 PREL BUD Stage
Fund A Type E Dept 3310	GENERAL FUND Expense TRAFFIC SAFETY OFF			-	-					
Group 2	EQUIPMENT & CAPITA	AL OUTL	AY							
EQUIPMENT & CAPITAL OUT	_AY 5,	345.00	5,278.96	5,000.00	5,000.00	0.00	17,500.00	6,000.00	6,000.00	6,000.00
Group 4	CONTRACTUAL EXPE	NSE								
A.3310.41000 OFFICE SUPPLIES		0.00	170.02	0.00	0.00	0.00	0.00	0.00	0.00	0.00
A.3310.41300 SMALL TOOLS & EQUIPMENT	2,	537.35	2,360.47	3,000.00	4,000.00	1,613.23	4,000.00	3,000.00	3,000.00	3,000.00
A.3310.41400 PAINT & SUPPLIES		339.81	3,824.70	20,000.00	15,000.00	249.95	25,000.00	15,000.00	15,000.00	15,000.00
A.3310.41790 SIGN POSTS		0.00	14,460.00	30,000.00	30,000.00	29,795.00	30,000.00	30,000.00	30,000.00	30,000.00
A.3310.41810 HARDWARE		820.44	1,609.16	8,000.00	7,000.00	360.34	8,000.00	5,000.00	5,000.00	5,000.00
A.3310.41940 SIGN MATERIAL	76,	601.76	81,072.40	85,000.00	86,845.00	37,435.46	85,000.00	85,000.00	85,000.00	85,000.00
A.3310.42000 ELECTRIC	366,	271.98	306,257.26	260,000.00	260,000.00	131,406.50	260,000.00	260,000.00	260,000.00	260,000.00
A.3310.44040 PRINTING & ADVERTISING		458.00	0.00	0.00	0.00	0.00	500.00	500.00	500.00	500.00
A.3310.44120 EQUIPMENT REPAIR		65.80	78.47	500.00	500.00	0.00	1,000.00	1,000.00	1,000.00	1,000.00
A.3310.44168 UNIFORMS		0.00	0.00	0.00	0.00	0.00	200.00	200.00	200.00	200.00
A.3310.44174 SAFETY & PROTECTIVE EQUI	PMENT	0.00	0.00	0.00	5,300.00	5,300.00	5,000.00	5,000.00	5,000.00	5,000.00
A.3310.44380 SIGNAL MAINTENANCE	454,	563.06	653,974.91	475,000.00	469,700.00	346,993.64	600,000.00	600,000.00	600,000.00	575,000.00
A.3310.45000 OUTSIDE PROFESSIONAL		0.00	23,087.50	50,000.00	50,030.00	27,008.64	50,000.00	50,000.00	50,000.00	50,000.00
A.3310.46900 MISCELLANEOUS & TRAVEL		964.74	709.97	500.00	5,500.00	2,207.65	1,500.00	1,000.00	1,000.00	1,000.00
Total Group 4 CONTRACTUAL EXPENSE										
	902,	622.94	1,087,604.86	932,000.00	933,875.00	582,370.41	1,070,200.00	1,055,700.00	1,055,700.00	1,030,700.00

Report Date: 10/14/2015

Account Table:

TOWN OF ISLIP
Budget Preparation Publication

BUD4050 1.0 Page 64 of 314 Prepared By: JLUDWIG

Alt. Sort Table:

Account Description	2013 Actual	2014 Actual	Original 2015 Budget	Adjusted 2015 Budget	2015 Actual Per 1-9	2016 DEPT REQ Stage	2016 COMP MTGS Stage	2016 TENT BUD Stage	2016 PREL BUD Stage
Fund A	GENERAL FUND	Actual	Duaget	Duaget	1611-5	Otage	Otage	Otage	Otage
Type E	Expense								
Dept 3310	TRAFFIC SAFETY OFFICE								
TRAFFIC SAFETY OFFICE	1,389,048.59	1,646,612.94	1,536,250.00	1,538,125.00	1,021,785.14	1,770,100.00	1,709,400.00	1,709,400.00	1,684,400.00

Report Date: 10/14/2015

Account Table: Alt. Sort Table:

TOWN OF ISLIP Budget Preparation Publication

Page 65 of 314

Prepared By: JLUDWIG

BUD4050 1.0

Account	2013	2014	Original 2015	Adjusted 2015	2015 Actual	2016 DEPT REQ	2016 COMP MTGS	2016 TENT BUD	2016 PREL BUD
Description	Actual	Actual	Budget	Budget	Per 1-9	Stage	Stage	Stage	Stage
Fund A	GENERAL FUND								
Type E	Expense								
Dept 3510	ANIMAL SHELTER								
Group 1	PERSONAL SERVICES								
A.3510.10820 ANIMAL SHELTER SUPERVISO	DR 53,488.61	57,000.00	57,000.00	57,000.00	41,215.23	57,000.00	57,000.00	57,000.00	57,000.00
A.3510.10821 ASSISTANT ANIMAL SHELTER SUPERVISOR	0.00	0.00	0.00	0.00	0.00	50,000.00	25,000.00	25,000.00	25,000.00
A.3510.11300 CLERK	36,564.67	36,456.90	35,800.00	35,800.00	26,774.64	37,300.00	37,300.00	37,300.00	37,300.00
A.3510.11360 CLERK TYPIST	79,557.19	47,437.16	52,800.00	52,800.00	40,538.94	57,800.00	57,800.00	57,800.00	57,800.00
A.3510.12640 SENIOR CLERK	44,022.09	515.43	0.00	0.00	0.00	0.00	0.00	0.00	0.00
A.3510.15360 ANIMAL CONTROL OFFICER I	177,269.88	206,827.13	210,800.00	210,800.00	158,802.85	219,200.00	219,200.00	219,200.00	219,200.00
A.3510.15640 KENNEL ATTENDANT I	254,005.66	242,832.41	246,100.00	252,787.49	176,520.08	259,400.00	236,050.00	236,050.00	236,050.00
A.3510.15700 MAINTENANCE MECHANIC I	0.00	49,843.79	49,500.00	49,500.00	37,020.38	51,500.00	51,500.00	51,500.00	51,500.00
A.3510.15740 MAINTENANCE MECHANIC III	57,305.48	654.03	0.00	0.00	0.00	0.00	0.00	0.00	0.00
A.3510.15880 SENIOR DOG WARDEN	600.00	0.00	0.00	0.00	0.00	0.00	0.00	0.00	0.00
A.3510.15885 VETERINARY TECHNICIAN	86,729.37	43,662.69	47,700.00	47,700.00	33,433.85	63,200.00	63,200.00	63,200.00	63,200.00
A.3510.19650 OVERTIME	20,090.16	20,272.45	25,000.00	25,000.00	12,194.03	25,000.00	25,000.00	25,000.00	25,000.00
A.3510.19655 OUT OF CLASSIFICATION	2,121.44	1,821.96	1,800.00	1,800.00	1,555.20	2,000.00	2,000.00	2,000.00	2,000.00
A.3510.19990 PART TIME REGULAR	17,840.00	12,312.00	20,000.00	20,000.00	1,664.00	20,000.00	20,000.00	20,000.00	20,000.00
A.3510.19991 PART TIME SUMMER	9,800.00	8,005.57	15,000.00	15,000.00	890.00	15,000.00	15,000.00	15,000.00	15,000.00
Total Group 1 PERSONAL SERVICES									
	839,394.55	727,641.52	761,500.00	768,187.49	530,609.20	857,400.00	809,050.00	809,050.00	809,050.00

Report Date: 10/14/2015

Account Table:
Alt. Sort Table:

TOWN OF ISLIP Budget Preparation Publication

BUD4050 1.0 Page 66 of 314 Prepared By: JLUDWIG

Account Description	2013 Actual	2014 Actual	Original 2015 Budget	Adjusted 2015 Budget	2015 Actual Per 1-9	2016 DEPT REQ Stage	2016 COMP MTGS Stage	2016 TENT BUD Stage	2016 PREL BUD Stage
Fund A Type E Dept 3510 Group 2	GENERAL FUND Expense ANIMAL SHELTER EQUIPMENT & CAPITAL OUTL	AY							
A.3510.22500 OTHER EQUIPMENT	3,965.00	4,410.62	8,000.00	8,975.00	0.00	8,000.00	8,000.00	8,000.00	8,000.00
Total Group 2 EQUIPMENT & CAPITAL OUT	LAY								
	3,965.00	4,410.62	8,000.00	8,975.00	0.00	8,000.00	8,000.00	8,000.00	8,000.00
Group 4	CONTRACTUAL EXPENSE								
A.3510.41000 OFFICE SUPPLIES	747.85	398.78	1,200.00	1,200.00	426.21	1,200.00	1,000.00	1,000.00	1,000.00
A.3510.41185 MEDICAL SUPPLIES	29,940.04	34,089.81	34,000.00	34,000.00	27,258.92	34,000.00	34,000.00	34,000.00	34,000.00
A.3510.41500 CUSTODIAL SUPPLIES	3,294.25	1,125.90	3,000.00	3,000.00	938.90	3,000.00	2,000.00	2,000.00	2,000.00
A.3510.41660 ANIMAL FOOD	0.00	0.00	6,000.00	3,800.00	770.37	6,000.00	6,000.00	6,000.00	6,000.00
A.3510.44040 PRINTING & ADVERTISING	10,043.90	1,568.25	4,000.00	4,000.00	1,887.00	4,000.00	3,000.00	3,000.00	3,000.00
A.3510.44110 PROPERTY REPAIR	4,307.88	6,883.21	10,000.00	7,400.00	3,010.64	7,500.00	7,500.00	7,500.00	7,500.00
A.3510.44120 EQUIPMENT REPAIR	1,378.43	3,009.61	2,500.00	7,300.00	2,457.11	5,000.00	5,000.00	5,000.00	5,000.00
A.3510.44167 UNIFORMS-ANIMAL SHELTER	2,433.79	2,637.33	3,750.00	3,750.00	1,477.80	3,750.00	3,750.00	3,750.00	3,750.00
A.3510.44260 DEAD ANIMAL REMOVAL	33,250.00	33,000.00	33,500.00	33,500.00	22,000.00	35,000.00	35,400.00	35,400.00	35,400.00
A.3510.45006 OUTSIDE PROFESSIONAL	3,023.30	8,203.25	25,000.00	24,025.00	7,308.00	25,000.00	25,000.00	25,000.00	25,000.00
A.3510.45150 VET FEES	27,997.24	34,206.90	25,000.00	25,000.00	5,695.40	25,000.00	25,000.00	25,000.00	25,000.00
A.3510.46900 MISCELLANEOUS & TRAVEL	2,604.12	2,032.56	2,750.00	2,750.00	2,296.27	2,750.00	2,750.00	2,750.00	2,750.00
Total Group 4 CONTRACTUAL EXPENSE									
	119,020.80	127,155.60	150,700.00	149,725.00	75,526.62	152,200.00	150,400.00	150,400.00	150,400.00

Report Date: 10/14/2015

Account Table:

TOWN OF ISLIP
Budget Preparation Publication

BUD4050 1.0 Page 67 of 314

Prepared By: JLUDWIG

Alt. Sort Table:

Account Description		2013 Actual	2014 Actual	Original 2015 Budget	Adjusted 2015 Budget	2015 Actual Per 1-9	2016 DEPT REQ Stage	2016 COMP MTGS Stage	2016 TENT BUD Stage	2016 PREL BUD Stage
Fund A	GENERAL FUND									
Type E	Expense									
Dept 3510	ANIMAL SHELTE	R								
Total										
ANIMAL SHELTER				_						
		962,380.35	859,207.74	920,200.00	926,887.49	606,135.82	1,017,600.00	967,450.00	967,450.00	967,450.00

Report Date: 10/14/2015

Account Table:

TOWN OF ISLIP Budget Preparation Publication

BUD4050 1.0 Page 68 of 314

Prepared By: JLUDWIG

Alt. Sort Table:	Fiscal Year: 2016 Period From: 1 To: 9	a
Ait. Soft Table.	riscal feat. 2010 Fellou Floili. 1 10. s	2

Account Description	2013 Actual	2014 Actual	Original 2015 Budget	Adjusted 2015 Budget	2015 Actual Per 1-9	2016 DEPT REQ Stage	2016 COMP MTGS Stage	2016 TENT BUD Stage	2016 PREL BUD Stage
Fund A	GENERAL FUND								
Type E	Expense								
Dept 3610	PLUMBERS EXAMINING BOARD								
Group 1	PERSONAL SERVICES								
A.3610.11005 ACCOUNT CLERK-TYPIST	0.00	0.00	0.00	0.00	0.00	0.00	16,650.00	16,650.00	16,650.00
A.3610.19930 BOARD CHAIRMAN	8,000.00	8,000.00	8,000.00	8,000.00	5,844.40	8,000.00	8,000.00	8,000.00	8,000.00
A.3610.19940 BOARD MEMBER	39,600.00	39,473.10	39,600.00	39,600.00	28,933.20	39,600.00	39,600.00	39,600.00	39,600.00
A.3610.19950 PART TIME BOARD SECRETAR	RY 900.00	975.00	1,000.00	1,000.00	525.00	1,000.00	0.00	0.00	0.00
Total Group 1 PERSONAL SERVICES									
	48,500.00	48,448.10	48,600.00	48,600.00	35,302.60	48,600.00	64,250.00	64,250.00	64,250.00
Group 4	CONTRACTUAL EXPENSE								
A.3610.41000									
OFFICE SUPPLIES	0.00	0.00	100.00	100.00	0.00	100.00	100.00	100.00	100.00
A.3610.44040 PRINTING & ADVERTISING	0.00	0.00	200.00	200.00	0.00	200.00	200.00	200.00	200.00
Total Group 4 CONTRACTUAL EXPENSE									
	0.00	0.00	300.00	300.00	0.00	300.00	300.00	300.00	300.00
Total Dept 3610 PLUMBERS EXAMINING BOAF	RD								
	48,500.00	48,448.10	48,900.00	48,900.00	35,302.60	48,900.00	64,550.00	64,550.00	64,550.00

Report Date: 10/14/2015

Account Table:
Alt. Sort Table:

TOWN OF ISLIP Budget Preparation Publication

BUD4050 1.0 Page 69 of 314 Prepared By: JLUDWIG

Account Description		2013 Actual	2014 Actual	Original 2015 Budget	Adjusted 2015 Budget	2015 Actual Per 1-9	2016 DEPT REQ Stage	2016 COMP MTGS Stage	2016 TENT BUD Stage	2016 PREL BUD Stage
Fund A Type E Dept 3640 Group 1	GENERAL FUND Expense EMERGENCY MAN PERSONAL SERVI									
A.3640.10079 EMERGENCY PREPAREDNES COORDINATOR	SS	0.00	0.00	60,000.00	47,950.00	0.00	60,000.00	30,000.00	30,000.00	30,000.00
A.3640.10710 SECRETARY TO COMMISSIO	NER	22,888.64	753.77	0.00	0.00	0.00	0.00	0.00	0.00	0.00
A.3640.11000 ACCOUNT CLERK		15,188.71	37,728.58	38,900.00	39,677.75	21,699.20	42,500.00	16,650.00	16,650.00	16,650.00
A.3640.11035 SENIOR ADMINISTRATIVE AS	SSISTANT	0.00	0.00	73,500.00	73,500.00	54,979.84	80,300.00	80,300.00	80,300.00	80,300.00
A.3640.12660 SENIOR CLERK TYPIST		32,963.58	45,072.34	44,300.00	44,300.00	33,099.00	46,100.00	46,100.00	46,100.00	46,100.00
A.3640.13003 TN EMER SAFETY TRAIN OFF	:	20,130.90	0.00	0.00	0.00	0.00	0.00	0.00	0.00	0.00
A.3640.19650 OVERTIME		71.65	642.48	5,000.00	17,050.00	14,246.73	15,000.00	2,500.00	2,500.00	2,500.00
A.3640.19990 PART TIME REGULAR		7,510.00	6,180.00	30,000.00	30,000.00	7,800.00	30,000.00	30,000.00	30,000.00	30,000.00
A.3640.19991 PART TIME SUMMER		1,950.00	5,160.00	6,000.00	6,000.00	4,650.00	6,000.00	6,000.00	6,000.00	6,000.00
Total Group 1 PERSONAL SERVICES										
	1	00,703.48	95,537.17	257,700.00	258,477.75	136,474.77	279,900.00	211,550.00	211,550.00	211,550.00
Group 2	EQUIPMENT & CAI	PITAL OUTLA	AY							
A.3640.22100 FURNITURE & FIXTURES		0.00	0.00	5,000.00	5,000.00	0.00	5,000.00	0.00	0.00	0.00
A.3640.22500 OTHER EQUIPMENT		0.00	0.00	2,000.00	2,000.00	0.00	2,000.00	3,000.00	3,000.00	3,000.00
Total Group 2 EQUIPMENT & CAPITAL OUT	LAY									
		0.00	0.00	7,000.00	7,000.00	0.00	7,000.00	3,000.00	3,000.00	3,000.00
Group 4	CONTRACTUAL EX	(PENSE								
A.3640.41000 OFFICE SUPPLIES A.3640.44000		1,843.07	1,555.18	2,000.00	2,500.00	2,024.46	2,500.00	2,000.00	2,000.00	2,000.00

Report Date: 10/14/2015

Account Table:
Alt. Sort Table:

TOWN OF ISLIP Budget Preparation Publication

BUD4050 1.0 Page 70 of 314 Prepared By: JLUDWIG

Account Description	2013 Actual	2014 Actual	Original 2015 Budget	Adjusted 2015 Budget	2015 Actual Per 1-9	2016 DEPT REQ Stage	2016 COMP MTGS Stage	2016 TENT BUD Stage	2016 PREL BUD Stage
Fund A	GENERAL FUND								
Type E	Expense								
Dept 3640	EMERGENCY MANAGEMENT								
Group 4	CONTRACTUAL EXPENSE								
A.3640.44000 PRINTING	35.00	305.00	1,000.00	1,000.00	255.00	1,000.00	1,000.00	1,000.00	1,000.00
A.3640.44050 WEATHER COMPUTER-LEASE	E 2,044.93	1,481.40	0.00	0.00	0.00	2,000.00	2,000.00	2,000.00	2,000.00
A.3640.44120 EQUIPMENT REPAIR	3,143.84	0.00	5,000.00	2,500.00	0.00	5,000.00	2,500.00	2,500.00	2,500.00
A.3640.44171 UNIFORMS & SAFETY EQUIPM	MENT 0.00	0.00	500.00	500.00	0.00	500.00	500.00	500.00	500.00
A.3640.45000 OUTSIDE PROFESSIONAL	70,593.78	0.00	0.00	0.00	0.00	0.00	0.00	0.00	0.00
A.3640.46900 MISCELLANEOUS & TRAVEL	600.00	6,849.08	3,000.00	5,000.00	3,641.90	10,000.00	6,000.00	6,000.00	6,000.00
A.3640.48800 HURRICANE COSTS	340,989.85	92,478.06	0.00	0.00	0.00	0.00	0.00	0.00	0.00
Total Group 4 CONTRACTUAL EXPENSE									
	419,250.47	102,668.72	11,500.00	11,500.00	5,921.36	21,000.00	14,000.00	14,000.00	14,000.00
Total Dept 3640									
EMERGENCY MANAGEMENT	519,953.95	198,205.89	276,200.00	276,977.75	142,396.13	307,900.00	228,550.00	228,550.00	228,550.00

Report Date: 10/14/2015

Account Table:
Alt. Sort Table:

TOWN OF ISLIP Budget Preparation Publication

BUD4050 1.0 Page 71 of 314 Prepared By: JLUDWIG

Total Group 1 PERSONAL SERVICES 29,564.54 33,885.90 30,000.00 30,000.00 53,548.94 75,000.00 65,0	Account Description	2013 Actual	2014 Actual	Original 2015 Budget	Adjusted 2015 Budget	2015 Actual Per 1-9	2016 DEPT REQ Stage	2016 COMP MTGS Stage	2016 TENT BUD Stage	2016 PREL BUD Stage
OVERTIME 29,564.54 33,885.90 30,000.00 30,000.00 53,548.94 75,000.00 65,000.00 65,000.00 67,000.00 67,000.00 65,000.00 65,000.00 67,000.00 67,000.00 65,000.00 67,000.00 67,000.00 65,000.00 65,000.00 67,000.00 <th< th=""><th>Type E Dept 3641</th><th>Expense HAZARDOUS MATERIAL CON</th><th>TROL</th><th></th><th></th><th></th><th></th><th></th><th></th><th></th></th<>	Type E Dept 3641	Expense HAZARDOUS MATERIAL CON	TROL							
Personal Services 2,564,54 33,885,96 30,000,00 30,000,00 53,548,94 75,000,00 65,000,00		29,564.54	33,885.90	30,000.00	30,000.00	53,548.94	75,000.00	65,000.00	65,000.00	65,000.00
A.3641.22500										
A3641.22500 OTHER EQUIPMENT 0.00 1,629.33 5,000.00 6,856.60 6,188.00 6,000.00 6,0		29,564.54	33,885.90	30,000.00	30,000.00	53,548.94	75,000.00	65,000.00	65,000.00	65,000.00
OTHER EQUIPMENT 0,00 1,629,33 5,000.00 6,856,60 6,188.00 6,000.00 6,000.00 6,000.00 A.3641.22510 PORTABLE EQUIPMENT 3,375.00 0.00 10,000.00 10,000.00 10,000.00 10,000.00 10,000.00 4,000.00 4,000.00 10,000.00 20,000.00	Group 2	EQUIPMENT & CAPITAL OUTL	AY							
RADIOS 3,375.00 0.00 10,000.00 10,000.00 0.00 10,000.00 4,000.00 4,000.00 A3641.22540 PORTABLE EQUIPMENT 8,248.00 0.00 10,000.00 8,158.40 1,615.50 10,000.00 10,00		0.00	1,629.33	5,000.00	6,856.60	6,188.00	6,000.00	6,000.00	6,000.00	6,000.00
PORTABLE EQUIPMENT. 8,248.00 0.00 10,000.00 8,158.40 1,615.50 10,000.00 10,0		3,375.00	0.00	10,000.00	10,000.00	0.00	10,000.00	4,000.00	4,000.00	4,000.00
TURNOUT GEAR 0.00 5,572.76 0.00 0.00 0.00 0.00 0.00 0.00 0.00 0		8,248.00	0.00	10,000.00	8,158.40	1,615.50	10,000.00	10,000.00	10,000.00	10,000.00
EQUIPMENT & CAPITAL OUTLAY 11,623.00 7,202.09 25,000.00 25,015.00 7,803.50 26,000.00 20,000.00		0.00	5,572.76	0.00	0.00	0.00	0.00	0.00	0.00	0.00
Group 4 CONTRACTUAL EXPENSE A.3641.41100 OFFICE SUPPLIES A.3641.41160 HAZMAT SUPPLIES B. 188.79 B. 4,398.56 B. 7,000.00 B. 6.22 B. 1,000.00 B. 6.22 B. 1,000.00 B. 6.22 B. 1,000.00 B. 6.22 B. 1,000.00 B. 6.23 B. 1,000.00 B. 1,00	•	AY								
A.3641.41000 OFFICE SUPPLIES		11,623.00	7,202.09	25,000.00	25,015.00	7,803.50	26,000.00	20,000.00	20,000.00	20,000.00
OFFICE SUPPLIES 397.55 0.00 1,000.00 1,000.00 86.22 1,000.00 400.00 400.00 A.3641.41160 HAZMAT SUPPLIES 188.79 4,398.56 7,000.00 7,000.00 3,628.15 10,000.00 10,000.00 10,000.00 10,000.00 10,000.00 10,000.00 10,000.00 0.00	Group 4	CONTRACTUAL EXPENSE								
HAZMAT SUPPLIES 188.79 4,398.56 7,000.00 7,000.00 3,628.15 10,000.00 10,000.00 10,000.00 A.3641.42103 CELL PHONE 2,399.52 2,399.52 2,800.00 2,800.00 0.00 0.00 0.00 0.00 0.00 0.00 0.		397.55	0.00	1,000.00	1,000.00	86.22	1,000.00	400.00	400.00	400.00
CELL PHONE 2,399.52 2,399.52 2,800.00 2,800.00 0.00 0.00 0.00 0.00 0.00 0.00 A.3641.44120 EQUIPMENT REPAIR 11,166.99 3,643.35 7,000.00 7,000.00 0.00 10,000.00 10,000.00 10,000.00 10,000.00 A.3641.44121 RADIO-REPAIR 77.26 0.00 1,500.00 45.00 1,500.00 1,500.00 1,500.00 A.3641.44170 HAZMAT UNIFORMS 702.07 325.07 0.00 0.00 0.00 0.00 0.00 0.00 0.00		188.79	4,398.56	7,000.00	7,000.00	3,628.15	10,000.00	10,000.00	10,000.00	8,000.00
EQUIPMENT REPAIR 11,166.99 3,643.35 7,000.00 7,000.00 0.00 10,000.00 10,000.00 10,000.00 10,000.00 A.3641.44121 RADIO-REPAIR 77.26 0.00 1,500.00 45.00 1,500.00 1,500.00 1,500.00 1,500.00 A.3641.44170 HAZMAT UNIFORMS 702.07 325.07 0.00 0.00 0.00 0.00 0.00 0.00 0.00		2,399.52	2,399.52	2,800.00	2,800.00	0.00	0.00	0.00	0.00	0.00
RADIO-REPAIR 77.26 0.00 1,500.00 1,500.00 45.00 1,500.0		11,166.99	3,643.35	7,000.00	7,000.00	0.00	10,000.00	10,000.00	10,000.00	8,000.00
HAZMAT UNIFORMS 702.07 325.07 0.00 0.00 0.00 0.00 0.00 0.00 0.00		77.26	0.00	1,500.00	1,500.00	45.00	1,500.00	1,500.00	1,500.00	1,500.00
		702.07	325.07	0.00	0.00	0.00	0.00	0.00	0.00	0.00
TORNOUT GEAR MAINT & SUPPLIES 951.90 0.00 7,000.00 7,000.00 0.00 7,000.00 7,000.00 7,000.00	A.3641.44177 TURNOUT GEAR MAINT & SUP	PLIES 951.90	0.00	7,000.00	7,000.00	0.00	7,000.00	7,000.00	7,000.00	7,000.00
A.3641.44244 HAZARDOUS DISPOSALS 0.00 0.00 5,000.00 5,000.00 0.00 10,000.00 10,000.00 10,000.00 1		0.00	0.00	5,000.00	5,000.00	0.00	10,000.00	10,000.00	10,000.00	10,000.00

Report Date: 10/14/2015

Account Table:

TOWN OF ISLIP
Budget Preparation Publication

BUD4050 1.0 Page 72 of 314

Prepared By: JLUDWIG

Alt. Sort Table: Fiscal Year: 2016 Period From: 1 To: 9

2013	2014	Original 2015	Adjusted 2015	2015 Actual	2016 DEPT REQ	2016 COMP MTGS	2016 TENT BUD	2016 PREL BUD
	Actuai	Buaget	Buaget	Per 1-9	Stage	Stage	Stage	Stage
GENERAL FUND								
Expense								
HAZARDOUS MATERIAL CONT	ROL							
CONTRACTUAL EXPENSE								
8,978.10	8,002.00	4,000.00	4,000.00	0.00	5,500.00	5,500.00	5,500.00	5,500.00
0.00	0.00	5,000.00	0.00	0.00	5,000.00	5,000.00	5,000.00	5,000.00
4,863.00	642.69	5,000.00	10,000.00	4,462.40	10,000.00	10,000.00	10,000.00	8,000.00
							<u>.</u>	
29,725.18	19,411.19	45,300.00	45,300.00	8,221.77	60,000.00	59,400.00	59,400.00	53,400.00
	60.499.18	100.300.00	100.315.00	69.574.21	161,000,00	144.400.00	144.400.00	138,400.00
	GENERAL FUND Expense HAZARDOUS MATERIAL CONT CONTRACTUAL EXPENSE 8,978.10 0.00 4,863.00	Actual Actual	2013 2014 2015 Budget	2013 2014 2015 Budget	2013 Actual 2015 Budget Budget Per 1-9	2013 Actual Budget Budget Budget Per 1-9 Stage	2013 Actual 2014 Budget Budget Per 1-9 DEPT REQ Stage COMP MTGS Stage	2013 2014 2015 2015 Budget Per 1-9 DEPT REQ COMP MTGS Stage Stage

Report Date: 10/14/2015

Alt. Sort Table:

Account Table:

TOWN OF ISLIP Budget Preparation Publication

Fiscal Year: 2016 Period From: 1 To: 9

BUD4050 1.0 Page 73 of 314

Prepared By: JLUDWIG

Account Description	2013 Actual	2014 Actual	Original 2015 Budget	Adjusted 2015 Budget	2015 Actual Per 1-9	2016 DEPT REQ Stage	2016 COMP MTGS Stage	2016 TENT BUD Stage	2016 PREL BUD Stage
Fund A	GENERAL FUND								
Type E Dept 4210 Group 1	Expense DIVISION OF DRUG & ALCOH PERSONAL SERVICES	IOL							
A.4210.11150 ASSISTANT INTERGOVERNM RELATIONS COORDINATOR	ENTAL 11,401.64	0.00	0.00	0.00	0.00	0.00	0.00	0.00	0.00
Total Group 1 PERSONAL SERVICES									
	11,401.64	0.00	0.00	0.00	0.00	0.00	0.00	0.00	0.00
Group 2	EQUIPMENT & CAPITAL OUT	LAY							
A.4210.22290 COMPUTER EQUIPMENT	1,300.00	0.00	0.00	0.00	0.00	0.00	0.00	0.00	0.00
Total Group 2 EQUIPMENT & CAPITAL OUT									
	1,300.00	0.00	0.00	0.00	0.00	0.00	0.00	0.00	0.00
Total Dept 4210 DIVISION OF DRUG & ALCOH	HOL								
	12,701.64	0.00	0.00	0.00	0.00	0.00	0.00	0.00	0.00

Report Date: 10/14/2015

Account Table:
Alt. Sort Table:

TOWN OF ISLIP
Budget Preparation Publication

BUD4050 1.0 Page 74 of 314 Prepared By: JLUDWIG

Account Description		2013 2014 ctual Actual	Original 2015 Budget			DEPT REQ	2016 COMP MTGS Stage	2016 TENT BUD Stage	2016 PREL BUD Stage
Fund A	GENERAL FUND								
Туре Е	Expense								
Dept 6271	TEEN AGE SERVICES A	СТ							
Group 2	EQUIPMENT & CAPITAL	. OUTLAY							
A.6271.22290 COMPUTER EQUIPMENT	1,90	0.00	0.00	0.00	0.00	0.00	0.00	0.00	0.00
Total Group 2 EQUIPMENT & CAPITAL OUT	ГLАҮ								
	1,90	0.00	0.00	0.00	0.00	0.00	0.00	0.00	0.00
Total Dept 6271 TEEN AGE SERVICES ACT									
	1,90	0.00	0.00	0.00	0.00	0.00	0.00	0.00	0.00

Report Date: 10/14/2015

Account Table:
Alt. Sort Table:

TOWN OF ISLIP
Budget Preparation Publication

BUD4050 1.0 Page 75 of 314 Prepared By: JLUDWIG

Account Description	2013 Actual	2014 Actual	Original 2015 Budget	Adjusted 2015 Budget	2015 Actual Per 1-9	2016 DEPT REQ Stage	2016 COMP MTGS Stage	2016 TENT BUD Stage	2016 PREL BUD Stage
Fund A Type E Dept 6310 Group 2	GENERAL FUND Expense HUMAN DEVELOPMENT EQUIPMENT & CAPITAL OUTLAY		-	-					-
A.6310.22290 COMPUTER EQUIPMENT	800.00	0.00	0.00	0.00	0.00	0.00	0.00	0.00	0.00
Total Group 2 EQUIPMENT & CAPITAL OUT									
	800.00	0.00	0.00	0.00	0.00	0.00	0.00	0.00	0.00
Total Dept 6310 HUMAN DEVELOPMENT									
	800.00	0.00	0.00	0.00	0.00	0.00	0.00	0.00	0.00

Report Date: 10/14/2015

Account Table:
Alt. Sort Table:

TOWN OF ISLIP Budget Preparation Publication

BUD4050 1.0 Page 76 of 314 Prepared By: JLUDWIG

Account Description	2013 Actual	2014 Actual	Original 2015 Budget	Adjusted 2015 Budget	2015 Actual Per 1-9	2016 DEPT REQ Stage	2016 COMP MTGS Stage	2016 TENT BUD Stage	2016 PREL BUD Stage
Fund A	GENERAL FUND								
Type E	Expense								
Dept 6410	ECONOMIC DEVELOPMENT								
Group 1	PERSONAL SERVICES								
A.6410.10330 TOWN DIRECTOR OF INDUST DEVELOPMENT	RIAL 101,388.44	101,388.44	101,000.00	101,000.00	72,642.00	121,200.00	101,000.00	101,000.00	101,000.00
A.6410.10332 ASST TOWN DIRECTOR OF E	CON DEV 0.00	73,692.35	80,000.00	80,000.00	57,538.02	96,000.00	80,000.00	80,000.00	80,000.00
A.6410.10335 COMMUNITY DEVELOPMENT SUPERVISOR	PROJECT 50,192.28	50,192.27	57,500.00	57,500.00	40,576.08	57,500.00	57,500.00	57,500.00	57,500.00
A.6410.11000 ACCOUNT CLERK	40,622.57	499.42	0.00	0.00	0.00	0.00	0.00	0.00	0.00
A.6410.12460 SENIOR ACCOUNT CLERK	0.00	47,552.21	47,300.00	47,300.00	37,089.56	54,200.00	54,200.00	54,200.00	54,200.00
A.6410.12640 SENIOR CLERK	10,291.17	0.00	0.00	0.00	0.00	0.00	0.00	0.00	0.00
A.6410.12660 SENIOR CLERK TYPIST	31,487.58	41,590.00	42,900.00	42,900.00	32,072.35	46,100.00	46,100.00	46,100.00	46,100.00
Total Group 1 PERSONAL SERVICES									
	233,982.04	314,914.69	328,700.00	328,700.00	239,918.01	375,000.00	338,800.00	338,800.00	338,800.00
Group 4	CONTRACTUAL EXPENSE								
A.6410.41000 OFFICE SUPPLIES	1,113.57	1,383.61	1,000.00	1,000.00	526.01	1,000.00	1,000.00	1,000.00	1,000.00
A.6410.41050 PROGRAM PRODUCTS	0.00	0.00	1,000.00	1,000.00	0.00	1,000.00	1,000.00	1,000.00	1,000.00
A.6410.44040 PRINTING & ADVERTISING	22,923.00	17,218.50	20,000.00	22,640.00	446.95	22,640.00	22,640.00	22,640.00	22,640.00
A.6410.44299 INDUSTRIAL COMMISSION	938.30	1,238.90	1,000.00	1,000.00	0.00	1,000.00	1,000.00	1,000.00	1,000.00
A.6410.45350 EDUCATION & SEMINARS	0.00	1,150.00	1,575.00	1,575.00	600.00	1,575.00	1,575.00	1,575.00	1,575.00
A.6410.46900 MISCELLANEOUS & TRAVEL	2,260.13	544.73	3,000.00	3,000.00	72.32	3,000.00	3,000.00	3,000.00	3,000.00
Total Group 4 CONTRACTUAL EXPENSE									
	27,235.00	21,535.74	27,575.00	30,215.00	1,645.28	30,215.00	30,215.00	30,215.00	30,215.00

Report Date: 10/14/2015

Account Table:

TOWN OF ISLIP
Budget Preparation Publication

BUD4050 1.0 Page 77 of 314 Prepared By: JLUDWIG

369,015.00

Alt. Sort Table: Fiscal Year: 2016 Period From: 1 To: 9

261,217.04

336,450.43

Account Description	2013 Actual	2014 Actual	Original 2015 Budget	Adjusted 2015 Budget	2015 Actual Per 1-9	2016 DEPT REQ Stage	2016 COMP MTGS Stage	2016 TENT BUD Stage	2016 PREL BUD Stage
Fund A	GENERAL FUND								
Type E	Expense								
Dept 6410	ECONOMIC DEVELOPMENT								
Total Dept 6410 ECONOMIC DEVELOPMENT									

358,915.00

241,563.29

405,215.00

369,015.00

369,015.00

356,275.00

Report Date: 10/14/2015

Account Table:
Alt. Sort Table:

TOWN OF ISLIP Budget Preparation Publication

BUD4050 1.0 Page 78 of 314 Prepared By: JLUDWIG

Account	2013	2014	Original 2015	Adjusted 2015	2015 Actual	2016 DEPT REQ	2016 COMP MTGS	2016 TENT BUD	2016 PREL BUD
Description	Actual	Actual	Budget	Budget	Per 1-9	Stage	Stage	Stage	Stage
	NERAL FUND pense								
,,	CREATION ADMINISTRATION								
	RSONAL SERVICES								
	TOOMAL OLIVIOLO								
A.7020.10700 COMMISSIONER PARKS/REC/CUL' AFFAIRS	ΓURAL 63,557.31	39,230.23	101,000.00	101,000.00	71,865.10	101,000.00	101,000.00	101,000.00	101,000.00
A.7020.10705 DEPUTY COMMISSIONER PARKS, RECREATION & CULTURAL AFFAII	90,583.03 RS	137,526.18	148,800.00	148,800.00	109,558.09	170,000.00	157,600.00	157,600.00	157,600.00
A.7020.10707 EXECUTIVE ASSISTANT TO COMMISSIONER	54,365.34	55,211.53	55,000.00	55,000.00	27,921.96	65,000.00	0.00	0.00	0.00
A.7020.10715 MANAGEMENT ANALYST	0.00	55,269.32	55,000.00	65,000.00	46,750.00	75,000.00	65,000.00	65,000.00	65,000.00
A.7020.10736 ASSISTANT TOWN PARKS MAINTE DIRECTOR	NANCE 68,261.49	68,607.60	68,000.00	73,000.00	52,502.11	80,000.00	73,000.00	73,000.00	73,000.00
A.7020.10739 TOWN MAINTENANCE CREW LEAR	DER 53,906.52	53,906.50	53,700.00	28,415.75	28,415.75	0.00	0.00	0.00	0.00
A.7020.11000 ACCOUNT CLERK	84,674.44	88,744.67	88,600.00	88,600.00	43,188.00	92,200.00	46,100.00	46,100.00	46,100.00
A.7020.11005 ACCOUNT CLERK TYPIST	77,471.95	89,517.76	118,800.00	89,800.00	69,285.65	90,700.00	90,700.00	90,700.00	90,700.00
A.7020.11360 CLERK TYPIST	27,571.46	26,793.78	26,400.00	55,400.00	37,361.23	62,300.00	62,300.00	62,300.00	62,300.00
A.7020.11940 NEIGHBORHOOD AIDE	158,515.56	170,052.54	175,900.00	178,016.37	114,192.66	183,500.00	183,500.00	183,500.00	183,500.00
A.7020.12120 PRINCIPAL CLERK	54,417.26	55,714.88	54,700.00	54,700.00	40,915.60	56,900.00	56,900.00	56,900.00	56,900.00
A.7020.12460 SENIOR ACCOUNT CLERK	54,417.30	55,714.86	54,700.00	54,700.00	65,472.60	56,900.00	56,900.00	56,900.00	56,900.00
A.7020.12660 SENIOR CLERK TYPIST	122,473.64	76,224.77	85,200.00	85,200.00	33,099.00	97,700.00	97,700.00	97,700.00	97,700.00
A.7020.19600 NIGHT DIFFERENTIAL	0.00	17.27	0.00	0.00	0.00	0.00	0.00	0.00	0.00
A.7020.19650 OVERTIME	2,760.30	6,763.18	6,000.00	6,000.00	8,232.41	10,000.00	10,000.00	10,000.00	10,000.00
A.7020.19990 PART TIME REGULAR	2,315.00	15,817.36	27,000.00	27,000.00	12,517.50	27,000.00	27,000.00	27,000.00	27,000.00
A.7020.19991									

Report Date: 10/14/2015

Account Table:
Alt. Sort Table:

TOWN OF ISLIP Budget Preparation Publication

BUD4050 1.0 Page 79 of 314 Prepared By: JLUDWIG

Fund A GENERAL FUND Type E Expense Dept 7020 RECREATION ADMINISTRATION Group 1 PERSONAL SERVICES A.7020.19991	25,000.00
A 7020 19991	25 000 00
PART TIME SUMMER 5,259.50 15,455.50 35,000.00 20,000.00 13,890.50 30,000.00 25,000.00 25,000.00	20,000.00
Total Group 1 PERSONAL SERVICES	
920,550.10 1,010,567.93 1,153,800.00 1,130,632.12 775,168.16 1,198,200.00 1,052,700.00 1,052,700.00	1,052,700.00
Group 2 EQUIPMENT & CAPITAL OUTLAY	
A.7020.22100 FURNITURE & FIXTURES 0.00 1,147.76 0.00 0.00 0.00 0.00 0.00 0.00 0.00	0.00
A.7020.22200 OFFICE EQUIPMENT 0.00 5,732.36 0.00 0.00 0.00 0.00 0.00 0.00 0.00	0.00
A.7020.22225 CASH REGISTERS 1,150.00 0.00 0.00 550.00 550.00 2,000.00 0.00 0.00	0.00
A.7020.22560 OTHER EQUIPMENT 1,406.19 600.00 1,000.00 450.00 0.00 1,000.00 1,000.00 1,000.00	1,000.00
Total Group 2 EQUIPMENT & CAPITAL OUTLAY	
2,556.19 7,480.12 1,000.00 1,000.00 550.00 3,000.00 1,000.00	1,000.00
Group 4 CONTRACTUAL EXPENSE	
A.7020.41000 OFFICE SUPPLIES 12,784.58 17,058.41 15,000.00 16,000.00 10,700.67 17,500.00 15,000.00 15,000.00	15,000.00
A.7020.44040 PRINTING & ADVERTISING 54,486.32 58,671.23 60,000.00 60,691.00 45,741.82 75,000.00 65,000.00 65,000.00	65,000.00
A.7020.44110 PROPERTY REPAIR 3,370.00 11,204.50 15,000.00 13,588.20 1,023.00 20,000.00 20,000.00 20,000.00	20,000.00
A.7020.44175 SAFETY TRAINING 0.00 4,775.00 8,500.00 9,741.00 5,437.00 15,000.00 10,000.00 10,000.00	10,000.00
A.7020.44900 IDENTIFICATION CARD 730.00 5,886.51 10,000.00 10,405.00 405.00 10,000.00 8,000.00 8,000.00	8,000.00
A.7020.45350 EDUCATION & SEMINARS 1,305.00 0.00 1,000.00 1,000.00 0.00 0.00 0.0	0.00
A.7020.46900 MISCELLANEOUS & TRAVEL 1,510.92 1,173.54 1,500.00 1,500.00 630.88 1,500.00 1,500.00 1,500.00	1,500.00
A.7020.46906 OTHER CONTRACTUAL 50,000.00 50,000.00 50,000.00 50,000.00 50,000.00 0.00	0.00

Report Date: 10/14/2015

Account Table:

Alt. Sort Table:

TOWN OF ISLIP Budget Preparation Publication

BUD4050 1.0 Page 80 of 314 Prepared By: JLUDWIG

Account Description		2013 Actual	2014 Actual	Original 2015 Budget	Adjusted 2015 Budget	2015 Actual Per 1-9	2016 DEPT REQ Stage	2016 COMP MTGS Stage	2016 TENT BUD Stage	2016 PREL BUD Stage
Fund A	GENERAL FUN	ND.								
Type E	Expense									
Dept 7020	RECREATION	ADMINISTRATIO	N							
Group 4	CONTRACTUA	L EXPENSE								
Total Group 4 CONTRACTUAL EXPENSE										
	_	124,186.82	148,769.19	161,000.00	162,925.20	113,938.37	139,000.00	119,500.00	119,500.00	119,500.00
Total Dept 7020 RECREATION ADMINISTRAT	TON									
	_	1,047,293.11	1,166,817.24	1,315,800.00	1,294,557.32	889,656.53	1,340,200.00	1,173,200.00	1,173,200.00	1,173,200.00

Report Date: 10/14/2015

Account Table:
Alt. Sort Table:

TOWN OF ISLIP Budget Preparation Publication

BUD4050 1.0 Page 81 of 314 Prepared By: JLUDWIG

Account Description		2013 Actual	2014 Actual	Original 2015 Budget	Adjusted 2015 Budget	2015 Actual Per 1-9	2016 DEPT REQ Stage	2016 COMP MTGS Stage	2016 TENT BUD Stage	2016 PREL BUD Stage
Type E	GENERAL FUN Expense	ID TS & AQUATICS								
•	PERSONAL SE									
A.7030.11200 ASST. RECREATION LEADER	. 1.100117.12.02	71,932.70	84,356.07	85,800.00	85,800.00	63,272.04	91,300.00	91,300.00	91,300.00	91,300.00
A.7030.12300 RECREATION AIDE		4,388.12	0.00	0.00	0.00	0.00	0.00	0.00	0.00	0.00
A.7030.12360 RECREATION SPECIALIST		41,920.39	42,917.89	42,200.00	42,200.00	31,516.98	43,900.00	43,900.00	43,900.00	43,900.00
A.7030.12380 RECREATION SUPERVISOR		47,164.66	26,558.29	43,500.00	63,500.00	46,600.40	64,800.00	64,800.00	64,800.00	64,800.00
A.7030.12390 RECREATION PROGRAM COOF	RDINATOR	102,427.06	53,602.54	65,400.00	65,400.00	45,813.10	66,900.00	66,900.00	66,900.00	66,900.00
A.7030.19650 OVERTIME		17.36	3,527.03	3,000.00	3,000.00	8,929.17	8,000.00	10,000.00	10,000.00	10,000.00
A.7030.19655 OUT OF CLASSIFICATION		6.30	0.00	0.00	0.00	112.70	0.00	0.00	0.00	0.00
A.7030.19990 PART TIME REGULAR		6,503.00	1,480.93	18,000.00	18,000.00	192.00	18,000.00	10,000.00	10,000.00	10,000.00
A.7030.19991 PART TIME SUMMER		23,987.50	22,931.88	30,000.00	30,000.00	26,921.54	30,000.00	30,000.00	30,000.00	30,000.00
Total Group 1 PERSONAL SERVICES	_									
		298,347.09	235,374.63	287,900.00	307,900.00	223,357.93	322,900.00	316,900.00	316,900.00	316,900.00
Group 4	CONTRACTUA	L EXPENSE								
A.7030.41570 TROPHIES		1,334.00	1,049.70	2,000.00	2,900.00	1,579.00	2,000.00	2,000.00	2,000.00	2,000.00
A.7030.41600 PROGRAM SUPPLIES		2,455.24	2,585.66	3,500.00	3,941.00	1,831.19	3,500.00	3,500.00	3,500.00	3,500.00
A.7030.41640 FIRST AID SUPPLIES		241.07	500.00	1,000.00	1,000.00	88.80	2,000.00	1,000.00	1,000.00	1,000.00
A.7030.44080 EQUIPMENT RENTAL		4,545.00	4,470.80	5,000.00	5,000.00	1,251.73	5,000.00	5,000.00	5,000.00	5,000.00
A.7030.45000 OUTSIDE PROFESSIONAL		2,000.00	2,000.00	1,000.00	2,000.00	2,000.00	5,000.00	2,500.00	2,500.00	2,500.00
A.7030.45850 SCHOOL DISTRICT FEES		12.00	0.00	2,000.00	2,000.00	0.00	2,000.00	2,000.00	2,000.00	2,000.00
A.7030.46900										

Report Date: 10/14/2015

Account Table:
Alt. Sort Table:

TOWN OF ISLIP
Budget Preparation Publication

BUD4050 1.0 Page 82 of 314 Prepared By: JLUDWIG

Account Description	2013 Actual	2014 Actual	Original 2015 Budget	Adjusted 2015 Budget	2015 Actual Per 1-9	2016 DEPT REQ Stage	2016 COMP MTGS Stage	2016 TENT BUD Stage	2016 PREL BUD Stage
Fund A Type E Dept 7030 Group 4	GENERAL FUND Expense DIV. OF SPORTS & AQUATICS CONTRACTUAL EXPENSE								
A.7030.46900 MISCELLANEOUS & TRAVEL	500.00	12.00	500.00	500.00	120.18	500.00	500.00	500.00	500.00
Total Group 4 CONTRACTUAL EXPENSE	11,087.31	10,618.16	15,000.00	17,341.00	6,870.90	20,000.00	16,500.00	16,500.00	16,500.00
Total Dept 7030 DIV. OF SPORTS & AQUATICS									333,400.00
DIV. OF SPORTS & AQUATICS	S	245,992.79	302,900.00	325,241.00	230,228.83	342,900.00	333,400.00	333,400.00	3:

Report Date: 10/14/2015

Account Table: Alt. Sort Table:

TOWN OF ISLIP Budget Preparation Publication

BUD4050 1.0 Page 83 of 314

Prepared By: JLUDWIG

		Fiscal Year:	2016	Period	From:	1	To:	9
--	--	--------------	------	--------	-------	---	-----	---

Account Description	2013 Actual	2014 Actual	Original 2015 Budget	Adjusted 2015 Budget	2015 Actual Per 1-9	2016 DEPT REQ Stage	2016 COMP MTGS Stage	2016 TENT BUD Stage	2016 PREL BUD Stage
Fund A Type E	GENERAL FUND Expense								
•	RECREATION CENTERS PERSONAL SERVICES								
A.7031.11200 ASSISTANT RECREATION LEAD	DER 69,115.69	48,890.42	48,000.00	52,985.13	27,449.12	50,000.00	50,000.00	50,000.00	50,000.00
A.7031.11940 NEIGHBORHOOD AIDE	49,213.89	50,009.38	50,400.00	50,400.00	37,647.06	52,500.00	52,500.00	52,500.00	52,500.00
A.7031.12320 RECREATION CENTER MANAGE	ER 207,358.78	237,202.62	246,900.00	246,900.00	164,373.65	256,300.00	256,300.00	256,300.00	256,300.00
A.7031.12360 RECREATION SPECIALIST	367,295.69	381,477.28	377,400.00	366,001.55	240,754.72	383,700.00	360,900.00	360,900.00	360,900.00
A.7031.12390 RECREATION PROGRAM COOF	,	72,251.81	71,000.00	71,000.00	53,087.40	73,900.00	73,900.00	73,900.00	73,900.00
A.7031.12660 SENIOR CLERK TYPIST	85,313.46	90,144.77	88,600.00	88,600.00	66,198.00	92,200.00	92,200.00	92,200.00	92,200.00
A.7031.19600 NIGHT DIFFERENTIAL	8,549.62	10,515.99	15,000.00	15,000.00	7,357.69	15,000.00	12,000.00	12,000.00	12,000.00
A.7031.19650 OVERTIME	5,184.49	4,529.67	10,000.00	10,000.00	6,189.45	10,000.00	10,000.00	10,000.00	10,000.00
A.7031.19655 OUT OF CLASSIFICATION	1,914.60	1,135.24	2,000.00	2,000.00	696.28	2,000.00	2,000.00	2,000.00	2,000.00
A.7031.19990 PART TIME REGULAR	123,915.97	104,121.65	145,000.00	145,000.00	54,546.05	160,000.00	140,000.00	140,000.00	140,000.00
A.7031.19991 PART TIME SUMMER	54,341.07	64,200.66	65,000.00	65,000.00	69,054.48	75,000.00	65,000.00	65,000.00	65,000.00
Total Group 1 PERSONAL SERVICES			·						·
	1,042,811.09	1,064,479.49	1,119,300.00	1,112,886.68	727,353.90	1,170,600.00	1,114,800.00	1,114,800.00	1,114,800.00
Group 2	EQUIPMENT & CAPITAL OUT	_AY							
A.7031.22100 FURNITURE & FIXTURES	1,500.00	532.92	0.00	1,100.00	0.00	5,000.00	1,000.00	1,000.00	1.000.00
A.7031.22200 OFFICE EQUIPMENT	0.00	2,043.57	0.00	1,362.38	1,362.36	1,000.00	1,000.00	1,000.00	1,000.00
Total Group 2 EQUIPMENT & CAPITAL OUTLA	ΛY								·
	1,500.00	2,576.49	0.00	2,462.38	1,362.36	6,000.00	2,000.00	2,000.00	2,000.00
Group 4	CONTRACTUAL EXPENSE								

Report Date: 10/14/2015

Account Table:
Alt. Sort Table:

TOWN OF ISLIP Budget Preparation Publication

BUD4050 1.0 Page 84 of 314 Prepared By: JLUDWIG

Account Description	2013 Actual	2014 Actual	Original 2015 Budget	Adjusted 2015 Budget	2015 Actual Per 1-9	2016 DEPT REQ Stage	2016 COMP MTGS Stage	2016 TENT BUD Stage	2016 PREL BUD Stage
Fund A	GENERAL FUND								
Type E	Expense								
Dept 7031	RECREATION CENTERS								
Group 4	CONTRACTUAL EXPENSE								
A.7031.41000 OFFICE SUPPLIES	6,138.82	5,468.09	6,000.00	5,637.62	3,240.39	6,500.00	6,500.00	6,500.00	6,500.00
A.7031.41610 RECREATION SUPPLIES	4,586.86	4,990.38	8,000.00	8,357.32	1,818.58	10,000.00	8,000.00	8,000.00	8,000.00
A.7031.44040 PRINTING & ADVERTISING	0.00	0.00	2,000.00	2,000.00	0.00	2,500.00	2,000.00	2,000.00	2,000.00
A.7031.44110 PROPERTY REPAIR	2,318.34	2,850.14	20,000.00	17,900.00	2,387.19	25,000.00	17,000.00	17,000.00	17,000.00
A.7031.45000 OUTSIDE PROFESSIONAL	0.00	0.00	0.00	30,000.00	3,809.70	30,000.00	0.00	0.00	0.00
A.7031.46900 MISCELLANEOUS & TRAVEL	3,546.96	1,749.98	2,000.00	2,000.00	637.68	2,000.00	2,000.00	2,000.00	2,000.00
Total Group 4 CONTRACTUAL EXPENSE									
	16,590.98	15,058.59	38,000.00	65,894.94	11,893.54	76,000.00	35,500.00	35,500.00	35,500.00
Total Dept 7031 RECREATION CENTERS									
	1,060,902.07	1,082,114.57	1,157,300.00	1,181,244.00	740,609.80	1,252,600.00	1,152,300.00	1,152,300.00	1,152,300.00

Report Date: 10/14/2015

Account Table:
Alt. Sort Table:

TOWN OF ISLIP Budget Preparation Publication

BUD4050 1.0 Page 85 of 314

Prepared By: JLUDWIG

Account Description	2013 Actual	2014 Actual	Original 2015 Budget	Adjusted 2015 Budget	2015 Actual Per 1-9	2016 DEPT REQ Stage	2016 COMP MTGS Stage	2016 TENT BUD Stage	2016 PREL BUD Stage
Fund A Type E Dept 7032 Group 1	GENERAL FUND Expense TOWN POOL OPERATIONS PERSONAL SERVICES								
A.7032.19990 PART TIME REGULAR	16,705.52	13,390.04	20,000.00	20,000.00	6,549.67	25,000.00	25,000.00	25,000.00	25,000.00
A.7032.19991 PART TIME SUMMER	288,007.32	319,840.88	305,000.00	305,000.00	372,920.04	500,000.00	330,000.00	330,000.00	330,000.00
A.7032.19994 PART TIME SEASONAL	30,300.00	15,132.00	15,000.00	15,000.00	9,960.00	20,000.00	20,000.00	20,000.00	20,000.00
Total Group 1 PERSONAL SERVICES									
	335,012.84	348,362.92	340,000.00	340,000.00	389,429.71	545,000.00	375,000.00	375,000.00	375,000.00
Group 4	CONTRACTUAL EXPENSE								
A.7032.41530 CHEMICALS	16,879.75	16,307.72	45,000.00	45,000.00	19,068.73	65,000.00	25,000.00	25,000.00	25,000.00
A.7032.41640 FIRST AID SUPPLIES	0.00	897.25	1,000.00	902.75	800.00	2,500.00	1,500.00	1,500.00	1,500.00
A.7032.41641 POOL SUPPLIES	3,783.99	3,432.44	7,500.00	7,991.00	4,845.90	12,500.00	12,500.00	12,500.00	12,500.00
A.7032.44110 PROPERTY REPAIR	19,017.17	25,920.83	35,000.00	35,038.64	28,766.25	200,000.00	40,000.00	40,000.00	40,000.00
A.7032.45000 OUTSIDE PROFESSIONAL	0.00	19,360.00	0.00	0.00	0.00	75,000.00	0.00	0.00	0.00
A.7032.46900 MISCELLANEOUS & TRAVEL	2,122.80	148.40	2,500.00	2,500.00	567.40	2,500.00	2,500.00	2,500.00	2,500.00
Total Group 4 CONTRACTUAL EXPENSE									
	41,803.71	66,066.64	91,000.00	91,432.39	54,048.28	357,500.00	81,500.00	81,500.00	81,500.00
Total Dept 7032 TOWN POOL OPERATIONS									
TOWN FOOL OFERATIONS	376,816.55	414,429.56	431,000.00	431,432.39	443,477.99	902,500.00	456,500.00	456,500.00	456,500.00

Report Date: 10/14/2015

Account Table:

TOWN OF ISLIP Budget Preparation Publication

BUD4050 1.0 Page 86 of 314

Prepared By: JLUDWIG

Alt. Sort Table: Fiscal Year: 2016 Period From: 1 To: 9

Account Description	20 ⁷ Actu		Original 2015 Budget	Adjusted 2015 Budget	2015 Actual Per 1-9	2016 DEPT REQ Stage	2016 COMP MTGS Stage	2016 TENT BUD Stage	2016 PREL BUD Stage
Fund A Type E Dept 7033 Group 1	GENERAL FUND Expense L E A P PERSONAL SERVICES								
A.7033.19990 PART TIME REGULAR	0.0	0 0.00	9,000.00	9,000.00	0.00	9,000.00	0.00	0.00	0.00
A.7033.19991 PART TIME SUMMER	0.0	0.00	5,000.00	5,000.00	0.00	5,000.00	0.00	0.00	0.00
Total Group 1 PERSONAL SERVICES									
	0.0	0.00	14,000.00	14,000.00	0.00	14,000.00	0.00	0.00	0.00
Group 2	EQUIPMENT & CAPITAL OL	JTLAY							
A.7033.22100 FURNITURE & FIXTURES	1,362.3	8 0.00	0.00	0.00	0.00	0.00	0.00	0.00	0.00
Total Group 2 EQUIPMENT & CAPITAL OUT	LAY								
	1,362.3	8 0.00	0.00	0.00	0.00	0.00	0.00	0.00	0.00
Group 4	CONTRACTUAL EXPENSE								
A.7033.41450 FOOD	1,454.9	0 1,291.04	2,000.00	2,000.00	660.76	2,000.00	2,000.00	2,000.00	2,000.00
A.7033.41571 SPECIAL EVENTS	1,000.0	0 977.86	1,000.00	1,000.00	48.00	1,000.00	1,000.00	1,000.00	1,000.00
A.7033.41610 RECREATION SUPPLIES	1,864.9	2 1,589.16	5,500.00	6,397.66	1,218.35	7,500.00	5,500.00	5,500.00	5,500.00
A.7033.44085 BUILDING RENTAL	7,706.0	0 8,047.00	9,000.00	9,000.00	8,145.00	12,000.00	10,000.00	10,000.00	10,000.00
Total Group 4 CONTRACTUAL EXPENSE									
	12,025.8	2 11,905.06	17,500.00	18,397.66	10,072.11	22,500.00	18,500.00	18,500.00	18,500.00
Total Dept 7033									
	13,388.2	0 11,905.06	31,500.00	32,397.66	10,072.11	36,500.00	18,500.00	18,500.00	18,500.00

Report Date: 10/14/2015

Account Table:
Alt. Sort Table:

TOWN OF ISLIP Budget Preparation Publication

BUD4050 1.0 Page 87 of 314 Prepared By: JLUDWIG

Account Description	2013 Actual	2014 Actual	Original 2015 Budget	Adjusted 2015 Budget	2015 Actual Per 1-9	2016 DEPT REQ Stage	2016 COMP MTGS Stage	2016 TENT BUD Stage	2016 PREL BUD Stage
Fund A Type E Dept 7034 Group 1	GENERAL FUND Expense SPECIAL EVENTS(A2034.1) PERSONAL SERVICES								
A.7034.12360 RECREATION SPECIALIST	17,492.79	3,057.96	0.00	0.00	0.00	0.00	0.00	0.00	0.00
A.7034.12380 RECREATION SUPERVISOR	19,712.62	43,926.41	50,300.00	50,300.00	37,598.16	54,900.00	54,900.00	54,900.00	54,900.00
A.7034.19650 OVERTIME	464.99	878.25	1,500.00	1,500.00	710.89	1,000.00	1,000.00	1,000.00	1,000.00
Total Group 1 PERSONAL SERVICES									
	37,670.40	47,862.62	51,800.00	51,800.00	38,309.05	55,900.00	55,900.00	55,900.00	55,900.00
Group 4	CONTRACTUAL EXPENSE								
A.7034.41050 PROGRAM PRODUCTS	137.59	231.36	750.00	750.00	109.49	1,000.00	750.00	750.00	750.00
A.7034.41610 ARTS & CRAFTS	196.05	963.33	1,000.00	1,000.00	0.00	1,000.00	1,000.00	1,000.00	1,000.00
A.7034.44040 PRINTING & ADVERTISING	545.00	1,202.50	1,500.00	1,500.00	750.00	2,500.00	2,500.00	2,500.00	2,500.00
A.7034.44450 SPECIAL EVENTS	147,084.18	139,663.34	150,000.00	150,000.00	52,476.71	150,000.00	145,000.00	145,000.00	145,000.00
Total Group 4 CONTRACTUAL EXPENSE									
	147,962.82	142,060.53	153,250.00	153,250.00	53,336.20	154,500.00	149,250.00	149,250.00	149,250.00
Total Dept 7034 SPECIAL EVENTS(A2034.1)									
	185,633.22	189,923.15	205,050.00	205,050.00	91,645.25	210,400.00	205,150.00	205,150.00	205,150.00

Report Date: 10/14/2015

Account Table:
Alt. Sort Table:

TOWN OF ISLIP Budget Preparation Publication

BUD4050 1.0 Page 88 of 314 Prepared By: JLUDWIG

Account Description	2013 Actual	2014 Actual	Original 2015 Budget	Adjusted 2015 Budget	2015 Actual Per 1-9	2016 DEPT REQ Stage	2016 COMP MTGS Stage	2016 TENT BUD Stage	2016 PREL BUD Stage
<u> </u>	GENERAL FUND								
Type E	Expense								
Dept 7035	OTHER SPECIAL PROG(A2035.1	1)							
Group 4	CONTRACTUAL EXPENSE								
A.7035.44910 BRENTWOOD REC	1,352.98	1,243.45	2,000.00	2,000.00	574.14	2,000.00	2,000.00	2,000.00	2,000.00
A.7035.44911 HIGBIE LANE REC	1,709.06	1,869.53	2,200.00	2,200.00	681.46	2,200.00	2,200.00	2,200.00	2,200.00
A.7035.44912 CENTRAL ISLIP REC	1,416.58	1,080.49	2,000.00	2,000.00	447.56	2,000.00	2,000.00	2,000.00	2,000.00
A.7035.44913 BOHEMIA REC	1,505.18	1,618.38	2,500.00	2,506.03	865.41	2,500.00	2,500.00	2,500.00	2,500.00
A.7035.44915 SAYVILLE COMM. CENTER REC	C 261.84	171.38	1,000.00	1,000.00	216.98	1,000.00	1,000.00	1,000.00	1,000.00
A.7035.44916 GREENBELT REC	2,185.86	2,449.18	3,000.00	3,000.00	1,568.59	3,000.00	3,000.00	3,000.00	3,000.00
A.7035.44918 CULTURAL PROGRAMS	32,292.55	40,906.87	40,000.00	40,000.00	26,247.73	40,000.00	40,000.00	40,000.00	40,000.00
A.7035.44920 SPORTS PROGRAM	4,631.10	1,430.28	10,000.00	10,720.70	1,745.32	10,000.00	7,500.00	7,500.00	7,500.00
A.7035.44922 GR. SO. BAY MARATHON	1,036.00	75.00	1,000.00	1,000.00	75.00	1,000.00	1,000.00	1,000.00	1,000.00
A.7035.44923 RONKONKOMA RECREATION C	CTR 931.51	1,248.02	2,500.00	2,500.00	602.26	2,500.00	2,500.00	2,500.00	2,500.00
A.7035.44924 BROOK.HALL REC CTR	2,269.54	2,361.81	3,000.00	3,000.00	1,066.46	3,000.00	3,000.00	3,000.00	3,000.00
A.7035.44927 CAMPS / GREENHOUSE	24,250.56	26,842.85	35,000.00	35,240.00	22,409.61	35,000.00	35,000.00	35,000.00	35,000.00
A.7035.45006 OUTSIDE PROFESSIONAL	125,169.32	164,907.65	175,000.00	175,000.00	160,987.95	175,000.00	175,000.00	175,000.00	175,000.00
Total Group 4 CONTRACTUAL EXPENSE									
	199,012.08	246,204.89	279,200.00	280,166.73	217,488.47	279,200.00	276,700.00	276,700.00	276,700.00
Total Dept 7035 OTHER SPECIAL PROG(A2035.	.1)								
	199,012.08	246,204.89	279,200.00	280,166.73	217,488.47	279,200.00	276,700.00	276,700.00	276,700.00

Report Date: 10/14/2015

Account Table:
Alt. Sort Table:

TOWN OF ISLIP Budget Preparation Publication

BUD4050 1.0 Page 89 of 314 Prepared By: JLUDWIG

Type E Dept 7110 Group 1 A.7110.19990 PART TIME REGULAR A.7110.19991			Budget	2015 Budget	Actual Per 1-9	DEPT REQ Stage	COMP MTGS Stage	TENT BUD Stage	PREL BUD Stage
Dept 7110 E Group 1 F A.7110.19990 PART TIME REGULAR A.7110.19991	SENERAL FUND								
A.7110.19990 PART TIME REGULAR A.7110.19991	xpense								
A.7110.19990 PART TIME REGULAR A.7110.19991	DIVISION OF PARKS								
PART TIME REGULAR A.7110.19991	PERSONAL SERVICES								
	7,812.50	2,575.00	0.00	0.00	0.00	0.00	0.00	0.00	0.00
PART TIME SUMMER	6,712.50	4,025.00	0.00	10,240.00	7,641.25	0.00	0.00	0.00	0.00
Total Group 1 PERSONAL SERVICES			_				_		
	14,525.00	6,600.00	0.00	10,240.00	7,641.25	0.00	0.00	0.00	0.00
Group 2	QUIPMENT & CAPITAL OUTL	AY							
A.7110.22100 FURNITURE & FIXTURES	0.00	956.36	0.00	0.00	0.00	0.00	0.00	0.00	0.00
Total Group 2 EQUIPMENT & CAPITAL OUTLA	Y								
	0.00	956.36	0.00	0.00	0.00	0.00	0.00	0.00	0.00
Group 4	CONTRACTUAL EXPENSE								
A.7110.41300 SMALL TOOLS & EQUIPMENT	3,818.00	3,911.50	4,500.00	7,704.00	0.00	10,000.00	7,500.00	7,500.00	7,500.00
A.7110.41515 LANDSCAPING TREES & SHRUE	3S 4,794.11	6,257.41	10,000.00	10,000.00	3,437.34	20,000.00	20,000.00	20,000.00	10,000.00
A.7110.44110 PROPERTY REPAIR	75,692.61	90,330.32	200,000.00	198,621.60	184,357.94	400,000.00	100,000.00	100,000.00	100,000.00
A.7110.44120 EQUIPMENT REPAIR	4,216.80	11,458.30	15,000.00	17,548.92	9,620.85	30,000.00	20,000.00	20,000.00	20,000.00
A.7110.44125 STREET LIGHT MAINTENANCE	63,675.42	54,099.33	65,000.00	65,000.00	55,320.01	100,000.00	100,000.00	100,000.00	100,000.00
A.7110.44165 UNIFORMS-RECREATION	22,981.91	27,106.13	30,000.00	27,487.48	25,469.57	40,000.00	30,000.00	30,000.00	30,000.00
A.7110.45000 OUTSIDE PROFESSIONAL	0.00	0.00	0.00	0.00	0.00	400,000.00	0.00	0.00	0.00
A.7110.46900 MISCELLANEOUS & TRAVEL	118.92	0.00	0.00	0.00	0.00	10,000.00	0.00	0.00	0.00
Total Group 4 CONTRACTUAL EXPENSE									
	175,297.77	193,162.99	324,500.00	326,362.00	278,205.71	1,010,000.00	277,500.00	277,500.00	267,500.00

Report Date: 10/14/2015

Account Table: Alt. Sort Table:

TOWN OF ISLIP Budget Preparation Publication

BUD4050 1.0 Page 90 of 314 Prepared By: JLUDWIG

Fiscal Year: 2016 Period From: 1 To: 9

				Original	Adjusted	2015	2016	2016	2016	2016
Α	account	2013	2014	2015	2015	Actual	DEPT REQ	COMP MTGS	TENT BUD	PREL BUD
D	Description Ac	tual	Actual	Budget	Budget	Per 1-9	Stage	Stage	Stage	Stage

Fund A **GENERAL FUND**

Type E Expense

Dept 7110 **DIVISION OF PARKS**

Total Dept 7110

DIVISION OF PARKS

189,822.77 200,719.35 324,500.00 336,602.00 285,846.96 1,010,000.00 277,500.00 277,500.00 267,500.00

Report Date: 10/14/2015

Account Table:
Alt. Sort Table:

TOWN OF ISLIP Budget Preparation Publication

Page 91 of 314

BUD4050 1.0

Prepared By: JLUDWIG

−iscal	Year:	2016	Period	From:	1 To: 9	

Account Description		2013 Actual	2014 Actual	Original 2015 Budget	Adjusted 2015 Budget	2015 Actual Per 1-9	2016 DEPT REQ Stage	2016 COMP MTGS Stage	2016 TENT BUD Stage	2016 PREL BUD Stage
Fund A	GENERAL FUN	ND								
Type E	Expense									
Dept 7111	GROUND MAIN									
Group 1	PERSONAL SE	ERVICES								
A.7111.15140 AUTOMOTIVE EQUIPMENT OF	PERATOR	982,685.12	1,007,337.65	1,076,100.00	1,065,100.00	722,599.23	1,089,700.00	1,071,800.00	1,071,800.00	1,071,800.00
A.7111.15280 CONSTRUCTION EQUIPMENT	OPERATOR	4,630.47	0.00	0.00	0.00	0.00	0.00	0.00	0.00	0.00
A.7111.15462 GROUNDSKEEPER III		117,715.43	123,758.39	121,600.00	121,600.00	90,882.05	126,400.00	126,400.00	126,400.00	126,400.00
A.7111.15464 GROUNDSKEEPER III COORD	INATOR	211,869.25	215,083.03	211,100.00	211,100.00	157,945.68	219,800.00	219,800.00	219,800.00	219,800.00
A.7111.15540 HEAVY EQUIPMENT OPERATO	OR	625,518.61	644,514.87	690,300.00	690,300.00	511,380.73	717,600.00	717,600.00	717,600.00	717,600.00
A.7111.15660 LABORER		10,283.60	71,583.81	27,700.00	27,700.00	42,098.81	70,400.00	32,600.00	32,600.00	32,600.00
A.7111.19650 OVERTIME		101,534.82	130,400.81	115,000.00	115,000.00	128,340.38	100,000.00	100,000.00	100,000.00	100,000.00
A.7111.19655 OUT OF CLASSIFICATION		30,446.75	29,910.67	25,000.00	25,000.00	8,926.88	15,000.00	15,000.00	15,000.00	15,000.00
A.7111.19990 PART TIME REGULAR		60,083.00	48,716.50	80,000.00	80,000.00	23,399.00	50,000.00	50,000.00	50,000.00	50,000.00
A.7111.19991 PART TIME SUMMER		126,157.56	116,575.35	160,000.00	160,000.00	121,179.00	175,000.00	165,000.00	165,000.00	165,000.00
A.7111.19994 PART TIME SEASONAL		55,260.50	49,616.00	60,000.00	60,000.00	43,321.50	60,000.00	60,000.00	60,000.00	60,000.00
Total Group 1 PERSONAL SERVICES										
		2,326,185.11	2,437,497.08	2,566,800.00	2,555,800.00	1,850,073.26	2,623,900.00	2,558,200.00	2,558,200.00	2,558,200.00
Group 2	EQUIPMENT &	CAPITAL OUTL	AY							
A.7111.22500 OTHER EQUIPMENT		780.00	1,750.38	1,500.00	3,901.00	3,831.00	7,500.00	7,500.00	7,500.00	7,500.00
Total Group 2 EQUIPMENT & CAPITAL OUTI	LAY									
	_	780.00	1,750.38	1,500.00	3,901.00	3,831.00	7,500.00	7,500.00	7,500.00	7,500.00
Group 4	CONTRACTUA	AL EXPENSE								
A.7111.41300 SMALL TOOLS & EQUIPMENT		10,250.56	30,755.54	13,500.00	12,222.15	2,118.45	17,500.00	17,500.00	17,500.00	17,500.00

Report Date: 10/14/2015

Account Table:
Alt. Sort Table:

TOWN OF ISLIP Budget Preparation Publication

BUD4050 1.0 Page 92 of 314 Prepared By: JLUDWIG

Account Description	2013 Actual	2014 Actual	Original 2015 Budget	Adjusted 2015 Budget	2015 Actual Per 1-9	2016 DEPT REQ Stage	2016 COMP MTGS Stage	2016 TENT BUD Stage	2016 PREL BUD Stage
Fund A Type E Dept 7111 Group 4	GENERAL FUND Expense GROUND MAINTENANCE CONTRACTUAL EXPENSE								
A.7111.41540 FERTILIZER/SEED/SOD	0.00	1,885.80	5,000.00	6,272.85	6,254.85	20,000.00	12,000.00	12,000.00	5,000.00
A.7111.44080 EQUIPMENT RENTAL	3,170.00	1,806.15	5,000.00	7,208.34	4,251.45	1,000.00	5,000.00	5,000.00	5,000.00
A.7111.44174 SAFETY & PROTECTIVE EQUI	PMENT 0.00	0.00	0.00	30.00	28.45	1,000.00	1,000.00	1,000.00	1,000.00
A.7111.44215 WASTE RECEPTACLES	10,780.00	20,755.00	20,000.00	20,000.00	4,950.00	25,000.00	20,000.00	20,000.00	20,000.00
A.7111.46900 MISCELLANEOUS & TRAVEL	889.49	1,260.00	0.00	0.00	0.00	0.00	0.00	0.00	0.00
Total Group 4 CONTRACTUAL EXPENSE									
	25,090.05	56,462.49	43,500.00	45,733.34	17,603.20	64,500.00	55,500.00	55,500.00	48,500.00
Total Dept 7111 GROUND MAINTENANCE									
	2,352,055.16	2,495,709.95	2,611,800.00	2,605,434.34	1,871,507.46	2,695,900.00	2,621,200.00	2,621,200.00	2,614,200.00

Report Date: 10/14/2015

Account Table:
Alt. Sort Table:

TOWN OF ISLIP Budget Preparation Publication

BUD4050 1.0 Page 93 of 314 Prepared By: JLUDWIG

Account Description		2013 Actual	2014 Actual	Original 2015 Budget	Adjusted 2015 Budget	2015 Actual Per 1-9	2016 DEPT REQ Stage	2016 COMP MTGS Stage	2016 TENT BUD Stage	2016 PREL BUD Stage
Fund A	GENERAL FU	ND							_	
Туре Е	Expense									
Dept 7114	PARK MAINTE	ENANCE								
Group 1	PERSONAL S	ERVICES								
A.7114.10710 SECRETARY COMMISSIONER REC, CULT	PARKS,	61,961.10	30,575.21	75,000.00	44,907.68	13,941.83	75,000.00	55,000.00	55,000.00	55,000.00
A.7114.10739 TOWN MAINTENANCE CREW	LDR	0.00	0.00	0.00	57,684.25	24,229.80	130,000.00	120,000.00	120,000.00	120,000.00
A.7114.15660 LABORER		0.00	0.00	0.00	0.00	5,473.05	28,900.00	28,900.00	28,900.00	28,900.00
A.7114.15700 MAINTENANCE MECHANIC I		39,945.22	14,988.66	0.00	0.00	0.00	0.00	17,350.00	17,350.00	17,350.00
A.7114.15720 MAINTENANCE MECHANIC II		105,958.19	144,964.73	105,400.00	105,400.00	98,172.17	109,600.00	109,600.00	109,600.00	109,600.00
A.7114.15740 MAINTENANCE MECHANIC III		112,861.80	114,384.04	165,100.00	165,100.00	83,996.53	116,800.00	116,800.00	116,800.00	116,800.00
A.7114.15741 MAINTENANCE MECHANIC IV		121,842.91	105,356.45	121,600.00	125,123.50	48,964.52	126,400.00	63,200.00	63,200.00	63,200.00
A.7114.15743 MAINTENANCE MECHANIC IV	- ZONE	73,350.67	74,486.38	73,100.00	73,100.00	54,699.33	76,100.00	76,100.00	76,100.00	76,100.00
A.7114.16175 WAREHOUSE WORKER II		52,988.52	53,637.69	52,700.00	52,700.00	39,389.68	54,800.00	54,800.00	54,800.00	54,800.00
A.7114.16176 WAREHOUSE WORKER III		54,658.39	61,879.24	60,800.00	60,800.00	45,441.11	63,200.00	63,200.00	63,200.00	63,200.00
A.7114.19650 OVERTIME		18,693.82	24,447.76	35,000.00	35,000.00	24,374.87	30,000.00	30,000.00	30,000.00	30,000.00
A.7114.19655 OUT OF CLASSIFICATION		10,138.67	9,345.33	15,000.00	15,000.00	3,349.09	5,000.00	5,000.00	5,000.00	5,000.00
Total Group 1 PERSONAL SERVICES										
	=	652,399.29	634,065.49	703,700.00	734,815.43	442,031.98	815,800.00	739,950.00	739,950.00	739,950.00
Group 2	EQUIPMENT 8	& CAPITAL OUTLA	Υ							
A.7114.22500 OTHER EQUIPMENT		0.00	574.38	1,500.00	1,500.00	0.00	5,000.00	2,000.00	2,000.00	2,000.00
Total Group 2 EQUIPMENT & CAPITAL OUTL	_AY									
	_	0.00	574.38	1,500.00	1,500.00	0.00	5,000.00	2,000.00	2,000.00	2,000.00

Report Date: 10/14/2015

Account Table:

TOWN OF ISLIP Budget Preparation Publication

BUD4050 1.0 Page 94 of 314 Prepared By: JLUDWIG

Alt. Sort Table:

Account Description	2013 Actual	2014 Actual	Original 2015 Budget	Adjusted 2015 Budget	2015 Actual Per 1-9	2016 DEPT REQ Stage	2016 COMP MTGS Stage	2016 TENT BUD Stage	2016 PREL BUD Stage
Fund A Type E Dept 7114 Group 4	GENERAL FUND Expense PARK MAINTENANCE CONTRACTUAL EXPENSE								
A.7114.41300 SMALL TOOLS & EQUIPMENT	1,181.89	1,629.71	3,000.00	3,000.00	725.75	7,500.00	4,000.00	4,000.00	4,000.00
A.7114.41400 PAINT & SUPPLIES	1,677.78	3,105.36	7,000.00	7,000.00	1,119.59	5,000.00	5,000.00	5,000.00	5,000.00
A.7114.41800 LUMBER	5,467.78	7,059.26	8,000.00	8,000.00	5,911.49	15,000.00	14,000.00	14,000.00	14,000.00
A.7114.41810 HARDWARE	2,246.90	4,317.48	5,000.00	5,000.00	1,829.65	10,000.00	9,000.00	9,000.00	9,000.00
A.7114.41830 CEMENT & SUPPLIES	1,043.20	1,635.53	3,500.00	3,500.00	227.80	2,000.00	2,000.00	2,000.00	2,000.00
Total Group 4 CONTRACTUAL EXPENSE									
	11,617.55	17,747.34	26,500.00	26,500.00	9,814.28	39,500.00	34,000.00	34,000.00	34,000.00
Total Dept 7114 PARK MAINTENANCE									
	664,016.84	652,387.21	731,700.00	762,815.43	451,846.26	860,300.00	775,950.00	775,950.00	775,950.00

Report Date: 10/14/2015

Account Table:

TOWN OF ISLIP Budget Preparation Publication

BUD4050 1.0 Page 95 of 314 Prepared By: JLUDWIG

Alt. Sort Table:

Account Description		2013 Actual	2014 Actual	Original 2015 Budget	Adjusted 2015 Budget	2015 Actual Per 1-9	2016 DEPT REQ Stage	2016 COMP MTGS Stage	2016 TENT BUD Stage	2016 PREL BUD Stage
Fund A	GENERAL FUND									
Type E	Expense									
Dept 7115	BRENTWOOD COUNT									
Group 1	PERSONAL SERVICES	i								
A.7115.15140 AUTOMOTIVE EQUIPMENT OF	PERATOR 86,5	596.58	99,272.96	99,000.00	99,000.00	74,040.70	103,000.00	103,000.00	103,000.00	103,000.00
A.7115.15462 GROUNDSKEEPER III	6	600.00	38,748.54	60,800.00	60,800.00	45,433.43	63,200.00	0.00	0.00	0.00
A.7115.15464 GROUNDSKEEPER III COORD	64,5	567.78	24,696.45	0.00	0.00	0.00	0.00	67,600.00	67,600.00	67,600.00
A.7115.15540 HEAVY EQUIPMENT OPERATO	OR 106,6	608.93	108,053.21	106,200.00	76,300.00	50,730.14	110,400.00	110,400.00	110,400.00	110,400.00
A.7115.15660 LABORER		0.00	0.00	0.00	29,900.00	19,621.79	0.00	0.00	0.00	0.00
A.7115.19650 OVERTIME	65,8	353.13	52,358.86	60,000.00	60,000.00	39,723.39	65,000.00	65,000.00	65,000.00	65,000.00
A.7115.19655 OUT OF CLASSIFICATION	Ę	572.00	3,926.31	4,000.00	4,000.00	4,116.33	5,000.00	2,000.00	2,000.00	2,000.00
A.7115.19990 PART TIME REGULAR	1,7	745.85	788.00	10,000.00	10,000.00	2,211.25	10,000.00	10,000.00	10,000.00	10,000.00
A.7115.19991 PART TIME SUMMER	4,0	044.00	928.00	5,000.00	5,000.00	7,156.75	10,000.00	10,000.00	10,000.00	10,000.00
A.7115.19994 PART TIME SEASONAL	57,8	356.56	52,894.78	80,000.00	80,000.00	32,748.11	90,000.00	70,000.00	70,000.00	70,000.00
Total Group 1 PERSONAL SERVICES										
	388,4	144.83	381,667.11	425,000.00	425,000.00	275,781.89	456,600.00	438,000.00	438,000.00	438,000.00
Group 4	CONTRACTUAL EXPE	NSE								
A.7115.41200 GAS & OIL	11,1	137.32	12,317.10	15,000.00	21,182.90	7,817.16	15,000.00	15,000.00	15,000.00	15,000.00
A.7115.41300 SMALL TOOLS & EQUIPMENT	ξ	968.84	2,135.11	2,000.00	2,200.00	192.53	10,000.00	5,000.00	5,000.00	5,000.00
A.7115.41510 GOLF COURSE SUPPLIES	1,9	944.45	2,400.00	3,500.00	3,500.00	3,419.07	10,000.00	7,500.00	7,500.00	7,500.00
A.7115.41530 CHEMICALS	15,6	623.11	23,757.71	30,000.00	29,500.00	15,683.16	30,000.00	30,000.00	30,000.00	30,000.00
A.7115.41540 FERTILIZER/SEED/SOD	15,1	101.12	18,275.86	40,000.00	40,000.00	17,457.50	40,000.00	40,000.00	40,000.00	40,000.00
A.7115.41740										

Report Date: 10/14/2015

Account Table:
Alt. Sort Table:

TOWN OF ISLIP Budget Preparation Publication

BUD4050 1.0 Page 96 of 314 Prepared By: JLUDWIG

Account Description	2013 Actual	2014 Actual	Original 2015 Budget	Adjusted 2015 Budget	2015 Actual Per 1-9	2016 DEPT REQ Stage	2016 COMP MTGS Stage	2016 TENT BUD Stage	2016 PREL BUD Stage
Fund A Type E Dept 7115 Group 4	GENERAL FUND Expense BRENTWOOD COUNTRY CLUB CONTRACTUAL EXPENSE								
A.7115.41740 SPRINKLER/IRRIGATION	14,187.02	16,070.14	5,000.00	14,300.00	9,719.50	5,000.00	5,000.00	5,000.00	5,000.00
A.7115.44043 MEDIA/PUBLICATION/PRODU	CTION 0.00	0.00	1,500.00	2,000.00	2,000.00	10,000.00	5,000.00	5,000.00	5,000.00
A.7115.44081 GOLF CART RENTAL	48,300.00	38,491.74	47,000.00	47,000.00	38,052.20	55,000.00	55,000.00	55,000.00	55,000.00
A.7115.44084 GOLF CART REPAIRS	552.01	470.41	1,000.00	1,000.00	53.84	1,500.00	1,500.00	1,500.00	1,500.00
A.7115.44110 PROPERTY REPAIR	11,370.47	14,971.54	25,000.00	21,700.00	10,733.55	75,000.00	5,000.00	5,000.00	5,000.00
A.7115.44120 EQUIPMENT REPAIR	23,956.76	24,387.07	35,000.00	30,125.87	13,781.76	35,000.00	30,000.00	30,000.00	30,000.00
A.7115.44174 SAFETY & PROTECTIVE EQUI	PMENT 0.00	0.00	1,000.00	1,000.00	0.00	1,000.00	1,000.00	1,000.00	1,000.00
A.7115.45000 OUTSIDE PROFESSIONAL	57,369.00	57,369.00	57,369.00	57,369.00	43,026.75	57,369.00	57,369.00	57,369.00	57,369.00
A.7115.45074 GOLF PRO FEE/OUTING	65,494.75	62,703.59	65,000.00	67,296.41	47,752.66	65,000.00	65,000.00	65,000.00	65,000.00
A.7115.46900 MISCELLANEOUS & TRAVEL	714.97	1,140.00	1,000.00	1,000.00	200.00	1,000.00	1,000.00	1,000.00	1,000.00
Total Group 4 CONTRACTUAL EXPENSE									
	266,719.82	274,489.27	329,369.00	339,174.18	209,889.68	410,869.00	323,369.00	323,369.00	323,369.00
Total Dept 7115 BRENTWOOD COUNTRY CLU	IB								
	655,164.65	656,156.38	754,369.00	764,174.18	485,671.57	867,469.00	761,369.00	761,369.00	761,369.00

Report Date: 10/14/2015

Account Table:
Alt. Sort Table:

TOWN OF ISLIP Budget Preparation Publication

BUD4050 1.0 Page 97 of 314 Prepared By: JLUDWIG

Account Description		2013 Actual	2014 Actual	Original 2015 Budget	Adjusted 2015 Budget	2015 Actual Per 1-9	2016 DEPT REQ Stage	2016 COMP MTGS Stage	2016 TENT BUD Stage	2016 PREL BUD Stage
Fund A	GENERAL FUND									
Type E	Expense									
Dept 7116	GULL HAVEN GOLF									
Group 1	PERSONAL SERVIC	ES								
A.7116.15140 AUTOMOTIVE EQUIPMENT OF	PERATOR 5	50,419.56	50,344.73	49,500.00	49,500.00	37,014.11	51,500.00	51,500.00	51,500.00	51,500.00
A.7116.15462 GROUNDSKEEPER III	6	61,030.94	23,115.77	0.00	0.00	0.00	0.00	63,200.00	63,200.00	63,200.00
A.7116.15464 GROUNDSKEEPER III COORD)	0.00	41,413.61	64,900.00	64,900.00	48,530.77	67,600.00	0.00	0.00	0.00
A.7116.15540 HEAVY EQUIPMENT OPERAT	OR 5	53,394.53	54,046.08	53,100.00	53,100.00	39,672.80	55,200.00	55,200.00	55,200.00	55,200.00
A.7116.19650 OVERTIME	4	13,283.63	36,285.02	40,000.00	40,000.00	24,569.44	40,000.00	40,000.00	40,000.00	40,000.00
A.7116.19655 OUT OF CLASSIFICATION		2,586.40	1,189.17	5,000.00	5,000.00	88.40	5,000.00	5,000.00	5,000.00	5,000.00
A.7116.19990 PART TIME REGULAR		3,010.00	0.00	10,000.00	10,000.00	0.00	10,000.00	10,000.00	10,000.00	10,000.00
A.7116.19991 PART TIME SUMMER		7,064.00	2,112.00	5,000.00	5,000.00	624.00	5,000.00	5,000.00	5,000.00	5,000.00
A.7116.19994 PART TIME SEASONAL	7	72,640.03	69,056.77	90,000.00	86,000.00	48,242.32	90,000.00	75,000.00	75,000.00	75,000.00
Total Group 1 PERSONAL SERVICES										
	29	3,429.09	277,563.15	317,500.00	313,500.00	198,741.84	324,300.00	304,900.00	304,900.00	304,900.00
Group 2	EQUIPMENT & CAP	ITAL OUTLA	AY							
A.7116.22500 OTHER EQUIPMENT		0.00	17,327.00	0.00	0.00	0.00	0.00	0.00	0.00	0.00
Total Group 2 EQUIPMENT & CAPITAL OUT	LAY									
		0.00	17,327.00	0.00	0.00	0.00	0.00	0.00	0.00	0.00
Group 4	CONTRACTUAL EXI	PENSE								
A.7116.41200 GAS & OIL		4,612.12	3,623.06	4,000.00	4,376.94	1,718.33	4,000.00	4,000.00	4,000.00	4,000.00
A.7116.41300 SMALL TOOLS & EQUIPMENT		1,282.00	1,259.61	1,500.00	1,700.00	179.62	2,500.00	2,000.00	2,000.00	2,000.00
A.7116.41510 GOLF COURSE SUPPLIES		1,720.13	1,396.50	2,500.00	2,500.00	1,929.84	3,500.00	3,500.00	3,500.00	3,500.00

Report Date: 10/14/2015

Account Table:

TOWN OF ISLIP Budget Preparation Publication

BUD4050 1.0 Page 98 of 314

Prepared By: JLUDWIG

NA Cont Table.	Fig. 1 V 0040 Baried France 4 To 0
Alt. Sort Table:	Fiscal Year: 2016 Period From: 1 To: 9

Account Description	2013 Actual	2014 Actual	Original 2015 Budget	Adjusted 2015 Budget	2015 Actual Per 1-9	2016 DEPT REQ Stage	2016 COMP MTGS Stage	2016 TENT BUD Stage	2016 PREL BUD Stage
Fund A Type E Dept 7116 Group 4	GENERAL FUND Expense GULL HAVEN GOLF COURSE CONTRACTUAL EXPENSE								
A.7116.41530 CHEMICALS A.7116.41540	12,146.62	10,310.56	17,500.00	17,500.00	8,380.84	20,000.00	20,000.00	20,000.00	20,000.00
FERTILIZER/SEED/SOD	7,328.50	7,420.58	10,000.00	10,312.00	6,004.00	12,000.00	12,000.00	12,000.00	12,000.00
A.7116.41740 SPRINKLER/IRRIGATION	4,860.23	5,336.00	7,500.00	6,500.00	3,294.65	7,500.00	7,500.00	7,500.00	7,500.00
A.7116.44043 MEDIA/PUBLICATION/PRODUC	OTION 0.00	0.00	1,000.00	2,000.00	2,000.00	6,000.00	3,000.00	3,000.00	3,000.00
A.7116.44081 GOLF CART RENTAL	17,250.00	13,747.00	20,000.00	20,000.00	13,590.00	25,000.00	25,000.00	25,000.00	25,000.00
A.7116.44084 GOLF CART REPAIRS	0.00	60.88	1,500.00	1,500.00	0.00	1,500.00	1,500.00	1,500.00	1,500.00
A.7116.44110 PROPERTY REPAIR	5,518.86	7,446.84	20,000.00	20,000.00	12,043.33	50,000.00	10,000.00	10,000.00	10,000.00
A.7116.44120 EQUIPMENT REPAIR	14,829.17	16,230.10	20,000.00	21,150.40	6,620.30	20,000.00	20,000.00	20,000.00	20,000.00
A.7116.44174 SAFETY & PROTECTIVE EQUI	PMENT 0.00	0.00	1,000.00	1,000.00	0.00	1,000.00	1,000.00	1,000.00	1,000.00
A.7116.45000 OUTSIDE PROFESSIONAL	50,479.96	50,480.00	52,000.00	52,000.00	37,859.98	50,479.00	50,479.00	50,479.00	50,479.00
A.7116.45074 GOLF PRO FEE/OUTING	7,023.97	7,114.27	10,000.00	12,885.73	5,698.79	12,000.00	12,000.00	12,000.00	12,000.00
A.7116.46900 MISCELLANEOUS & TRAVEL	400.00	1,738.45	1,000.00	1,000.00	435.23	1,000.00	1,000.00	1,000.00	1,000.00
Total Group 4 CONTRACTUAL EXPENSE									
	127,451.56	126,163.85	169,500.00	174,425.07	99,754.91	216,479.00	172,979.00	172,979.00	172,979.00
Total Dept 7116 GULL HAVEN GOLF COURSE	_								
	420,880.65	421,054.00	487,000.00	487,925.07	298,496.75	540,779.00	477,879.00	477,879.00	477,879.00

Report Date: 10/14/2015

Account Table:
Alt. Sort Table:

TOWN OF ISLIP Budget Preparation Publication

BUD4050 1.0 Page 99 of 314 Prepared By: JLUDWIG

Account Description		2013 Actual	2014 Actual	Original 2015 Budget	Adjusted 2015 Budget	2015 Actual Per 1-9	2016 DEPT REQ Stage	2016 COMP MTGS Stage	2016 TENT BUD Stage	2016 PREL BUD Stage
Fund A	GENERAL FUND									
Type E	Expense HOLBROOK COL	INTRY CLUB								
Dept 7117 Group 1	PERSONAL SER									
A.7117.15140 AUTOMOTIVE EQUIPMENT OF	PERATOR	144,643.42	132,875.49	148,500.00	156,535.81	81,847.56	137,700.00	120,350.00	120,350.00	120,350.00
A.7117.15190 AUTOMOTIVE MECHANIC II		600.00	0.00	0.00	0.00	0.00	0.00	0.00	0.00	0.00
A.7117.15192 AUTOMOTIVE MECHANIC III		55,836.69	19,184.72	0.00	0.00	0.00	0.00	0.00	0.00	0.00
A.7117.15193 AUTOMOTIVE MECHANIC IV		0.00	43,925.73	64,900.00	64,900.00	48,498.34	67,600.00	67,600.00	67,600.00	67,600.00
A.7117.15464 GROUNDSKEEPER III COORD	INATOR	62,602.05	60,145.07	64,900.00	101,399.49	39,614.81	67,600.00	33,800.00	33,800.00	33,800.00
A.7117.15743 MAINTENANCE MECHANIC IV	- ZONE	600.00	0.00	0.00	0.00	0.00	0.00	0.00	0.00	0.00
A.7117.19650 OVERTIME		57,265.34	40,133.75	45,000.00	45,000.00	12,271.89	55,000.00	55,000.00	55,000.00	55,000.00
A.7117.19655 OUT OF CLASSIFICATION		1,041.52	253.10	1,500.00	1,500.00	0.00	1,500.00	1,500.00	1,500.00	1,500.00
A.7117.19990 PART TIME REGULAR		21,262.00	18,398.00	20,000.00	20,000.00	12,780.00	20,000.00	20,000.00	20,000.00	20,000.00
A.7117.19991 PART TIME SUMMER		17,430.00	8,385.00	15,000.00	15,000.00	13,341.50	15,000.00	15,000.00	15,000.00	15,000.00
A.7117.19994 PART TIME SEASONAL		61,226.72	57,301.38	90,000.00	86,000.00	43,520.14	90,000.00	70,000.00	70,000.00	70,000.00
Total Group 1 PERSONAL SERVICES										
		422,507.74	380,602.24	449,800.00	490,335.30	251,874.24	454,400.00	383,250.00	383,250.00	383,250.00
Group 2	EQUIPMENT & C	APITAL OUTLA	·Υ							
A.7117.22540 PORTABLE EQUIPMENT		3,915.00	3,247.14	0.00	0.00	0.00	0.00	0.00	0.00	0.00
Total Group 2 EQUIPMENT & CAPITAL OUTI	LAY									
		3,915.00	3,247.14	0.00	0.00	0.00	0.00	0.00	0.00	0.00
Group 4	CONTRACTUAL	EXPENSE								
A.7117.41200 GAS & OIL		14,824.53	18,472.70	22,000.00	26,799.41	9,194.96	22,000.00	20,000.00	20,000.00	20,000.00

Report Date: 10/14/2015

Account Table:
Alt. Sort Table:

TOWN OF ISLIP Budget Preparation Publication

BUD4050 1.0 Page 100 of 314 Prepared By: JLUDWIG

Account	2013	2014	Original 2015	Adjusted 2015	2015 Actual	2016 DEPT REQ	2016 COMP MTGS	2016 TENT BUD	2016 PREL BUD
Description	Actual	Actual	Budget	Budget	Per 1-9	Stage	Stage	Stage	Stage
Fund A	GENERAL FUND								
Type E	Expense								
Dept 7117	HOLBROOK COUNTRY CLUB								
Group 4	CONTRACTUAL EXPENSE								
A.7117.41300 SMALL TOOLS & EQUIPMENT	1,800.87	4,022.06	4,000.00	4,200.00	833.96	5,000.00	5,000.00	5,000.00	5,000.00
A.7117.41510 GOLF COURSE SUPPLIES	2,979.42	4,068.97	6,000.00	6,000.00	2,611.50	8,000.00	8,000.00	8,000.00	8,000.00
A.7117.41530 CHEMICALS	17,934.22	21,815.02	27,500.00	27,000.00	16,111.50	30,000.00	30,000.00	30,000.00	30,000.00
A.7117.41540 FERTILIZER/SEED/SOD	17,242.63	17,483.56	21,000.00	22,400.00	15,474.50	21,000.00	21,000.00	21,000.00	21,000.00
A.7117.41740 SPRINKLER/IRRIGATION	36,240.80	24,517.37	40,000.00	25,500.00	3,469.79	40,000.00	40,000.00	40,000.00	40,000.00
A.7117.44043 MEDIA/PUBLICATION/PRODUC	CTION 0.00	0.00	1,500.00	2,000.00	2,000.00	8,000.00	4,000.00	4,000.00	4,000.00
A.7117.44081 GOLF CART RENTAL	51,741.72	41,239.64	50,000.00	50,000.00	40,770.00	57,500.00	57,500.00	57,500.00	57,500.00
A.7117.44084 GOLF CART REPAIRS	703.31	642.52	2,500.00	2,500.00	1,707.65	2,500.00	2,500.00	2,500.00	2,500.00
A.7117.44110 PROPERTY REPAIR	17,221.99	29,744.32	20,000.00	38,500.00	24,953.19	30,000.00	30,000.00	30,000.00	30,000.00
A.7117.44120 EQUIPMENT REPAIR	29,857.35	19,760.67	30,000.00	27,390.36	10,385.27	40,000.00	35,000.00	35,000.00	35,000.00
A.7117.45000 OUTSIDE PROFESSIONAL	59,686.00	59,686.00	62,000.00	62,000.00	44,764.51	59,686.00	59,686.00	59,686.00	59,686.00
A.7117.45074 GOLF PRO FEE/OUTING	54,188.80	51,978.68	65,000.00	73,021.32	36,509.44	70,000.00	70,000.00	70,000.00	70,000.00
A.7117.46900 MISCELLANEOUS & TRAVEL	800.00	1,400.82	1,500.00	1,500.00	400.00	1,500.00	1,500.00	1,500.00	1,500.00
Total Group 4 CONTRACTUAL EXPENSE									
	305,221.64	294,832.33	353,000.00	368,811.09	209,186.27	395,186.00	384,186.00	384,186.00	384,186.00
Total Dept 7117 HOLBROOK COUNTRY CLUB									
	731,644.38	678,681.71	802,800.00	859,146.39	461,060.51	849,586.00	767,436.00	767,436.00	767,436.00

Report Date: 10/14/2015

Account Table:
Alt. Sort Table:

TOWN OF ISLIP Budget Preparation Publication

Fiscal Year: 2016 Period From: 1 To: 9

BUD4050 1.0 Page 101 of 314 Prepared By: JLUDWIG

Account Description	2013 Actual	2014 Actual	Original 2015 Budget	Adjusted 2015 Budget	2015 Actual Per 1-9	2016 DEPT REQ Stage	2016 COMP MTGS Stage	2016 TENT BUD Stage	2016 PREL BUD Stage
Fund A Type E Dept 7180 Group 1	GENERAL FUND Expense BEACHES PERSONAL SERVICES								
A.7180.19990 PART TIME REGULAR	18.174.48	34,822.02	30,000.00	30,000.00	8,796.64	50,000.00	50,000.00	50,000.00	50,000.00
A.7180.19991 PART TIME SUMMER	483,330.23	504,407.89	520,000.00	520,000.00	557,702.10	550,000.00	550,000.00	550,000.00	550,000.00
Total Group 1 PERSONAL SERVICES									
	501,504.71	539,229.91	550,000.00	550,000.00	566,498.74	600,000.00	600,000.00	600,000.00	600,000.00
Group 2	EQUIPMENT & CAPITAL OUTLA	AY							
A.7180.22660 BEACH EQUIPMENT	1,197.75	978.00	2,500.00	3,840.00	1,340.00	4,500.00	4,500.00	4,500.00	4,500.00
Total Group 2 EQUIPMENT & CAPITAL OUT	LAY								
	1,197.75	978.00	2,500.00	3,840.00	1,340.00	4,500.00	4,500.00	4,500.00	4,500.00
Group 4	CONTRACTUAL EXPENSE								
A.7180.41640 FIRST AID SUPPLIES	2,584.44	2,621.46	4,500.00	5,275.16	3,614.67	6,000.00	4,500.00	4,500.00	4,500.00
A.7180.41642 BEACH SUPPLIES	3,209.22	1,493.24	4,000.00	4,000.00	2,652.80	4,500.00	4,500.00	4,500.00	4,500.00
A.7180.44080 EQUIPMENT RENTAL	0.00	0.00	0.00	300.00	0.00	0.00	0.00	0.00	0.00
A.7180.44110 PROPERTY REPAIR	4,624.52	7,088.35	10,000.00	5,787.46	3,073.09	20,000.00	10,000.00	10,000.00	10,000.00
A.7180.44120 EQUIPMENT REPAIR	1,460.61	144.90	2,500.00	2,500.00	0.00	2,500.00	2,500.00	2,500.00	2,500.00
A.7180.44320 FERRY TRANSPORTATION	10,995.60	11,781.00	20,000.00	20,000.00	19,687.28	25,000.00	25,000.00	25,000.00	25,000.00
A.7180.46900 MISCELLANEOUS & TRAVEL	653.65	604.75	1,000.00	1,000.00	385.12	1,000.00	1,000.00	1,000.00	1,000.00
Total Group 4 CONTRACTUAL EXPENSE									
	23,528.04	23,733.70	42,000.00	38,862.62	29,412.96	59,000.00	47,500.00	47,500.00	47,500.00

Report Date: 10/14/2015

Account Table:

TOWN OF ISLIP
Budget Preparation Publication

BUD4050 1.0 Page 102 of 314 Prepared By: JLUDWIG

Alt. Sort Table: Fiscal Year: 2016 Period From: 1 To: 9

Account Description		2013 Actual	2014 Actual	Original 2015 Budget	Adjusted 2015 Budget	2015 Actual Per 1-9	2016 DEPT REQ Stage	2016 COMP MTGS Stage	2016 TENT BUD Stage	2016 PREL BUD Stage
Fund A	GENERAL FUN		7101001	Daagot	Daagot		- Ciago	- Ciago		otago
Type E	Expense	15								
Dept 7180	BEACHES									
BEACHES	_	526.230.50	563.941.61	594.500.00	592.702.62	597.251.70	663.500.00	652.000.00	652.000.00	652.000.00

Report Date: 10/14/2015

Account Table:

TOWN OF ISLIP Budget Preparation Publication

BUD4050 1.0 Page 103 of 314 Prepared By: JLUDWIG

Alt. Sort Table:

Account Description	2013 Actual	2014 Actual	Original 2015 Budget	Adjusted 2015 Budget	2015 Actual Per 1-9	2016 DEPT REQ Stage	2016 COMP MTGS Stage	2016 TENT BUD Stage	2016 PREL BUD Stage
Fund A	GENERAL FUND								
Type E	Expense								
Dept 7181	AQUATIC PROGRAM								
Group 1	PERSONAL SERVICES								
A.7181.19990 PART TIME REGULAR	0.00	80.00	0.00	0.00	0.00	0.00	0.00	0.00	0.00
A.7181.19991 PART TIME SUMMER	56,947.85	53,588.30	62,000.00	62,000.00	52,860.92	75,000.00	70,000.00	70,000.00	70,000.00
Total Group 1 PERSONAL SERVICES									
	56,947.85	53,668.30	62,000.00	62,000.00	52,860.92	75,000.00	70,000.00	70,000.00	70,000.00
Group 4	CONTRACTUAL EXPENSE								
A.7181.41570 TROPHIES	0.00	0.00	500.00	500.00	0.00	500.00	0.00	0.00	0.00
A.7181.44120 EQUIPMENT REPAIR	882.00	0.00	1,000.00	1,000.00	239.96	1,000.00	1,000.00	1,000.00	1,000.00
A.7181.46900 MISCELLANEOUS & TRAVEL	292.10	217.54	500.00	500.00	0.00	500.00	500.00	500.00	500.00
Total Group 4 CONTRACTUAL EXPENSE									
	1,174.10	217.54	2,000.00	2,000.00	239.96	2,000.00	1,500.00	1,500.00	1,500.00
Total Dept 7181									
AQUATIC PROGRAM									
	58,121.95	53,885.84	64,000.00	64,000.00	53,100.88	77,000.00	71,500.00	71,500.00	71,500.00

Report Date: 10/14/2015

Account Table:
Alt. Sort Table:

TOWN OF ISLIP Budget Preparation Publication

BUD4050 1.0 Page 104 of 314 Prepared By: JLUDWIG

Account Description	2013 Actual	2014 Actual	Original 2015 Budget	Adjusted 2015 Budget	2015 Actual Per 1-9	2016 DEPT REQ Stage	2016 COMP MTGS Stage	2016 TENT BUD Stage	2016 PREL BUD Stage
Fund A Type E Dept 7182 Group 1	GENERAL FUND Expense ATLANTIQUE BEACH MARINA PERSONAL SERVICES								
A.7182.19990 PART TIME REGULAR A.7182.19991 PART TIME SUMMER	15,749.97 87,579.11	10,893.77 79,278.15	20,000.00	20,000.00	2,531.80 108,342.50	15,000.00 125,000.00	15,000.00 110,000.00	15,000.00 110,000.00	15,000.00 110,000.00
Total Group 1 PERSONAL SERVICES	103,329.08	90,171.92	130,000.00	130,000.00	110,874.30	140,000.00	125,000.00	125,000.00	125,000.00
Group 4	CONTRACTUAL EXPENSE								
A.7182.44110 PROPERTY REPAIR	6,266.85	9,427.80	35,000.00	34,450.00	9,641.30	40,000.00	40,000.00	40,000.00	40,000.00
A.7182.44120 EQUIPMENT REPAIR	918.36	375.93	1,500.00	1,500.00	182.90	1,500.00	1,500.00	1,500.00	1,500.00
A.7182.45021 FIRE PROTECTION (VOB)	23,703.00	24,888.00	26,135.00	26,135.00	26,132.00	30,000.00	28,000.00	28,000.00	28,000.00
Total Group 4 CONTRACTUAL EXPENSE									
	30,888.21	34,691.73	62,635.00	62,085.00	35,956.20	71,500.00	69,500.00	69,500.00	69,500.00
Total Dept 7182 ATLANTIQUE BEACH MARIN	A								
	134,217.29	124,863.65	192,635.00	192,085.00	146,830.50	211,500.00	194,500.00	194,500.00	194,500.00

Report Date: 10/14/2015

Account Table:
Alt. Sort Table:

TOWN OF ISLIP Budget Preparation Publication

BUD4050 1.0 Page 105 of 314 Prepared By: JLUDWIG

Account Description	2013 Actual	2014 Actual	Original 2015 Budget	Adjusted 2015 Budget	2015 Actual Per 1-9	2016 DEPT REQ Stage	2016 COMP MTGS Stage	2016 TENT BUD Stage	2016 PREL BUD Stage
Fund A Type E Dept 7230 Group 4	GENERAL FUND Expense MARINA AND DOCKS CONTRACTUAL EXPENSE								
A.7230.44000 PRINTING	0.00	0.00	0.00	0.00	0.00	0.00	10,000.00	10,000.00	10,000.00
A.7230.44040 PRINTING & ADVERTISING	6,087.00	7,175.00	10,000.00	9,727.60	1,193.00	15,000.00	0.00	0.00	0.00
A.7230.44080 EQUIPMENT RENTAL	32,780.85	42,609.20	30,000.00	27,150.00	17,833.45	45,000.00	45,000.00	45,000.00	45,000.00
A.7230.46900 MISCELLANEOUS & TRAVEL	0.00	136.20	0.00	272.40	181.60	0.00	0.00	0.00	0.00
Total Group 4 CONTRACTUAL EXPENSE									
	38,867.85	49,920.40	40,000.00	37,150.00	19,208.05	60,000.00	55,000.00	55,000.00	55,000.00
Total Dept 7230 MARINA AND DOCKS			_				_		
	38,867.85	49,920.40	40,000.00	37,150.00	19,208.05	60,000.00	55,000.00	55,000.00	55,000.00

Report Date: 10/14/2015

Account Table:
Alt. Sort Table:

TOWN OF ISLIP Budget Preparation Publication

BUD4050 1.0 Page 106 of 314 Prepared By: JLUDWIG

Account Description		2013 Actual	2014 Actual	Original 2015 Budget	Adjusted 2015 Budget	2015 Actual Per 1-9	2016 DEPT REQ Stage	2016 COMP MTGS Stage	2016 TENT BUD Stage	2016 PREL BUD Stage
	GENERAL FUND									
Type E	Expense		_							
•	BAY BOTTOM LEA		И							
•	PERSONAL SERVIO	JES								
A.7231.11220 ASSISTANT WATERWAYS MAN SUPERVISOR	IAGEMENT	73,380.37	0.00	0.00	0.00	0.00	0.00	0.00	0.00	0.00
A.7231.11236 BAY MANAGEMENT SPECIALIS	ST II	14,305.99	0.00	0.00	0.00	0.00	0.00	0.00	0.00	0.00
A.7231.11626 ENVIRONMENTAL TECHNICIAN	I	24,314.15	0.00	0.00	0.00	0.00	0.00	0.00	0.00	0.00
A.7231.19650 OVERTIME		24.09	0.00	0.00	0.00	0.00	0.00	0.00	0.00	0.00
Total Group 1 PERSONAL SERVICES										
	1	12,024.60	0.00	0.00	0.00	0.00	0.00	0.00	0.00	0.00
Group 4	CONTRACTUAL EX	PENSE								
A.7231.41200 GAS & OIL		0.00	0.00	0.00	2,000.00	0.00	2,000.00	2,000.00	2,000.00	2,000.00
A.7231.41300 SMALL TOOLS & EQUIPMENT		0.00	0.00	0.00	12,300.00	1,821.80	12,000.00	12,000.00	12,000.00	12,000.00
A.7231.44120 EQUIPMENT REPAIR		1,235.97	0.00	0.00	5,500.00	0.00	5,000.00	5,000.00	5,000.00	5,000.00
A.7231.44174 SAFETY & PROTECTIVE EQUIP	PMENT	0.00	0.00	0.00	3,000.00	0.00	3,000.00	3,000.00	3,000.00	3,000.00
A.7231.46900 MISCELLANEOUS & TRAVEL		255.99	0.00	0.00	0.00	0.00	1,000.00	1,000.00	1,000.00	1,000.00
Total Group 4 CONTRACTUAL EXPENSE										
		1,491.96	0.00	0.00	22,800.00	1,821.80	23,000.00	23,000.00	23,000.00	23,000.00
Total Dept 7231 BAY BOTTOM LEASING PROG	RAM									
	1	13,516.56	0.00	0.00	22,800.00	1,821.80	23,000.00	23,000.00	23,000.00	23,000.00

Report Date: 10/14/2015

Account Table:
Alt. Sort Table:

TOWN OF ISLIP Budget Preparation Publication

BUD4050 1.0 Page 107 of 314 Prepared By: JLUDWIG

Account Description	2013 Actual	2014 Actual	Original 2015 Budget	Adjusted 2015 Budget	2015 Actual Per 1-9	2016 DEPT REQ Stage	2016 COMP MTGS Stage	2016 TENT BUD Stage	2016 PREL BUD Stage
Type E Dept 7232	GENERAL FUND Expense MARINE LAW ENFORCEMENT PERSONAL SERVICES								
A.7232.11230 BAY CONSTABLES	59,451.73	0.00	0.00	0.00	0.00	0.00	0.00	0.00	0.00
A.7232.15502 HARBOR MASTER (CHIEF) IV	600.00	0.00	44,400.00	44,400.00	0.00	44,400.00	22,200.00	22,200.00	22,200.00
A.7232.15504 SENIOR HARBORMASTER	38,750.34	0.00	0.00	0.00	0.00	0.00	0.00	0.00	0.00
A.7232.19600 NIGHT DIFFERENTIAL	397.53	0.00	0.00	0.00	0.00	0.00	0.00	0.00	0.00
A.7232.19650 OVERTIME	104.62	0.00	5,000.00	5,000.00	0.00	0.00	0.00	0.00	0.00
A.7232.19990 PART TIME REGULAR	0.00	70,862.00	75,000.00	75,000.00	62,405.00	75,000.00	120,000.00	120,000.00	120,000.00
A.7232.19991 PART TIME SUMMER	0.00	101,226.00	108,900.00	108,900.00	85,085.00	108,900.00	115,000.00	115,000.00	115,000.00
Total Group 1 PERSONAL SERVICES									
	99,304.22	172,088.00	233,300.00	233,300.00	147,490.00	228,300.00	257,200.00	257,200.00	257,200.00
Group 4	CONTRACTUAL EXPENSE								
A.7232.41200 GAS & OIL	0.00	5,824.02	20,000.00	18,000.00	11,719.48	15,000.00	15,000.00	15,000.00	15,000.00
A.7232.41300 SMALL TOOLS & EQUIPMENT	0.00	0.00	0.00	500.00	276.15	0.00	600.00	600.00	600.00
A.7232.44000 PRINTING	0.00	217.50	250.00	250.00	0.00	250.00	250.00	250.00	250.00
A.7232.44120 EQUIPMENT REPAIR	180.47	12,885.32	7,000.00	8,500.00	5,659.84	17,000.00	7,000.00	7,000.00	7,000.00
A.7232.44171 UNIFORMS & SAFETY EQUIPME	ENT 0.00	1,665.86	12,000.00	15,318.82	13,293.69	17,000.00	17,000.00	17,000.00	17,000.00
A.7232.46900 MISCELLANEOUS & TRAVEL	0.00	360.00	500.00	1,475.00	1,039.67	500.00	500.00	500.00	500.00
Total Group 4 CONTRACTUAL EXPENSE									
	180.47	20,952.70	39,750.00	44,043.82	31,988.83	49,750.00	40,350.00	40,350.00	40,350.00

Report Date: 10/14/2015

Account Table:

TOWN OF ISLIP

BUD4050 1.0 Page 108 of 314 Prepared By: JLUDWIG

Budget Preparation Publication

Alt. Sort Table:

Account Description	2013 Actual	2014 Actual	Original 2015 Budget	Adjusted 2015 Budget	2015 Actual Per 1-9	2016 DEPT REQ Stage	2016 COMP MTGS Stage	2016 TENT BUD Stage	2016 PREL BUD Stage
Fund A	GENERAL FUND								
Type E	Expense								
Dept 7232	MARINE LAW ENFORCEMENT								
Total									
MARINE LAW ENFORCEMEN	т								
	99,484.69	193,040.70	273,050.00	277,343.82	179,478.83	278,050.00	297,550.00	297,550.00	297,550.00

Report Date: 10/14/2015

Account Table:

TOWN OF ISLIP Budget Preparation Publication

BUD4050 1.0 Page 109 of 314 Prepared By: JLUDWIG

Alt. Sort Table:

Account Description	2013 Actual	2014 Actual	Original 2015 Budget	Adjusted 2015 Budget	2015 Actual Per 1-9	2016 DEPT REQ Stage	2016 COMP MTGS Stage	2016 TENT BUD Stage	2016 PREL BUD Stage
Fund A Type E Dept 7275 Group 1	GENERAL FUND Expense RIFLE RANGE PERSONAL SERVICES								
A.7275.19990 PART TIME REGULAR A.7275.19991 PART TIME SUMMER	22,659.75 9,390.75	25,422.00 14,601.00	45,000.00 30,000.00	45,000.00 30,000.00	15,268.50 13,336.50	45,000.00 30,000.00	30,000.00	30,000.00	30,000.00
Total Group 1 PERSONAL SERVICES	32,050.50	40,023.00	75,000.00	75,000.00	28,605.00	75,000.00	50,000.00	50,000.00	50,000.00
Group 4	CONTRACTUAL EXPENSE								
A.7275.41615 PROGRAM SUPPLIES	1,860.22	872.03	3,000.00	3,000.00	942.22	3,000.00	3,000.00	3,000.00	3,000.00
A.7275.45000 OUTSIDE PROFESSIONAL	0.00	0.00	0.00	0.00	0.00	100,000.00	0.00	0.00	10,000.00
A.7275.46900 MISCELLANEOUS & TRAVEL	0.00	499.00	500.00	500.00	0.00	500.00	500.00	500.00	500.00
Total Group 4 CONTRACTUAL EXPENSE									
	1,860.22	1,371.03	3,500.00	3,500.00	942.22	103,500.00	3,500.00	3,500.00	13,500.00
Total Dept 7275 RIFLE RANGE									
	33,910.72	41,394.03	78,500.00	78,500.00	29,547.22	178,500.00	53,500.00	53,500.00	63,500.00

Report Date: 10/14/2015

Account Table:

TOWN OF ISLIP Budget Preparation Publication

BUD4050 1.0 Page 110 of 314 Prepared By: JLUDWIG

Alt. Sort Table:

Account Description	2013 Actual	2014 Actual	Original 2015 Budget	Adjusted 2015 Budget	2015 Actual Per 1-9	2016 DEPT REQ Stage	2016 COMP MTGS Stage	2016 TENT BUD Stage	2016 PREL BUD Stage
Fund A Type E Dept 7310 Group 1	GENERAL FUND Expense SUMMER YOUTH PROGRAMS PERSONAL SERVICES								
A.7310.19990 PART TIME REGULAR	48.00	1,741.06	250.00	250.00	455.00	2,000.00	2,000.00	2,000.00	2,000.00
A.7310.19991 PART TIME SUMMER	196,982.79	198,334.56	235,000.00	235,000.00	200,758.75	260,000.00	235,000.00	235,000.00	235,000.00
Total Group 1 PERSONAL SERVICES									
	197,030.79	200,075.62	235,250.00	235,250.00	201,213.75	262,000.00	237,000.00	237,000.00	237,000.00
Group 4	CONTRACTUAL EXPENSE								
A.7310.41570 TROPHIES	443.36	388.25	500.00	500.00	340.06	500.00	500.00	500.00	500.00
A.7310.41600 PROGRAM SUPPLIES	11,666.99	11,937.92	12,000.00	12,000.00	10,575.70	15,000.00	15,000.00	15,000.00	15,000.00
A.7310.41610 ARTS & CRAFTS	18,244.62	16,925.54	20,000.00	21,640.71	16,905.61	25,000.00	25,000.00	25,000.00	25,000.00
A.7310.41640 FIRST AID SUPPLIES	2,112.96	1,428.93	4,000.00	4,262.04	1,265.20	5,000.00	5,000.00	5,000.00	5,000.00
A.7310.44450 SPECIAL EVENTS	44,200.00	40,250.98	60,000.00	60,000.00	32,547.60	60,000.00	60,000.00	60,000.00	60,000.00
A.7310.46900 MISCELLANEOUS & TRAVEL	880.88	353.92	1,000.00	1,000.00	607.34	1,000.00	1,000.00	1,000.00	1,000.00
Total Group 4 CONTRACTUAL EXPENSE									
	77,548.81	71,285.54	97,500.00	99,402.75	62,241.51	106,500.00	106,500.00	106,500.00	106,500.00
Total Dept 7310 SUMMER YOUTH PROGRAMS	S								
	274,579.60	271,361.16	332,750.00	334,652.75	263,455.26	368,500.00	343,500.00	343,500.00	343,500.00

Report Date: 10/14/2015

Account Table:
Alt. Sort Table:

TOWN OF ISLIP Budget Preparation Publication

BUD4050 1.0 Page 111 of 314 Prepared By: JLUDWIG

Account Description	2013 Actual	2014 Actual	Original 2015 Budget	Adjusted 2015 Budget	2015 Actual Per 1-9	2016 DEPT REQ Stage	2016 COMP MTGS Stage	2016 TENT BUD Stage	2016 PREL BUD Stage
•	IERAL FUND								
Type E Expe	ense								
Dept 7311 YOU	JTH BUREAU								
Group 1 PER	SONAL SERVICES								
A.7311.10660 DIRECTOR YOUTH BUREAU	77,699.56	41,310.22	55,000.00	55,000.00	39,556.09	55,000.00	55,000.00	55,000.00	55,000.00
A.7311.10661 ASSISTANT DIRECTOR	0.00	31,054.10	60,000.00	0.00	0.00	0.00	0.00	0.00	0.00
A.7311.11251 BUDGET ASSISTANT	54,417.30	55,714.88	54,700.00	54,700.00	40,915.59	56,900.00	56,900.00	56,900.00	56,900.00
A.7311.12640 SENIOR CLERK	25,656.47	0.00	0.00	0.00	0.00	0.00	0.00	0.00	0.00
A.7311.13040 YOUTH SERVICES COORDINATOR	24,459.32	0.00	0.00	0.00	0.00	0.00	0.00	0.00	0.00
A.7311.13041 PLANNER - YOUTH SERVICES	17,861.71	3,855.94	0.00	45,200.00	29,773.71	47,500.00	47,500.00	47,500.00	47,500.00
A.7311.19990 PART TIME REGULAR	0.00	20,114.25	15,000.00	19,800.00	16,242.00	13,650.00	13,650.00	13,650.00	13,650.00
Total Group 1 PERSONAL SERVICES									
	200,094.36	152,049.39	184,700.00	174,700.00	126,487.39	173,050.00	173,050.00	173,050.00	173,050.00
Group 4 CON	ITRACTUAL EXPENSE								
A.7311.41000 OFFICE SUPPLIES	640.44	1,267.59	1,300.00	1,332.41	560.46	1,300.00	1,300.00	1,300.00	1,300.00
A.7311.41988 YDC W/COMP PREMIUMS	9,687.09	6,921.41	15,000.00	23,078.59	0.00	15,000.00	15,000.00	15,000.00	15,000.00
A.7311.43900 INSURANCE	22,823.04	25,300.36	24,530.00	24,995.00	24,631.98	24,530.00	26,500.00	26,500.00	26,500.00
A.7311.44040 PRINTING & ADVERTISING	430.50	211.40	600.00	988.60	68.00	600.00	600.00	600.00	600.00
A.7311.44110 PROPERTY REPAIR	3,716.20	1,396.50	700.00	700.00	0.00	700.00	700.00	700.00	700.00
A.7311.44355 SPECIAL YOUTH SANCTUARY PRO	J 43,098.51	57,562.96	45,249.00	53,756.09	24,951.59	44,889.00	44,889.00	44,889.00	44,889.00
A.7311.44381 DANCE PROGRAM(A3818.8)	8,959.34	8,695.83	9,520.00	10,344.17	5,533.71	9,520.00	9,520.00	9,520.00	9,520.00
A.7311.44450 SPECIAL EVENTS	0.00	0.00	700.00	700.00	0.00	700.00	700.00	700.00	700.00
A.7311.44905									

Report Date: 10/14/2015

Account Table:
Alt. Sort Table:

TOWN OF ISLIP Budget Preparation Publication

BUD4050 1.0 Page 112 of 314 Prepared By: JLUDWIG

Account Description	2013 Actual	2014 Actual	Original 2015 Budget	Adjusted 2015 Budget	2015 Actual Per 1-9	2016 DEPT REQ Stage	2016 COMP MTGS Stage	2016 TENT BUD Stage	2016 PREL BUD Stage
Fund A Type E Dept 7311 Group 4	GENERAL FUND Expense YOUTH BUREAU CONTRACTUAL EXPENSE								
A.7311.44905 WEST ISLIP YES/ CONTRACTS	S 1,089,681.11	927,032.12	750,000.00	1,098,714.45	712,665.61	750,000.00	750,000.00	750,000.00	750,000.00
A.7311.44921 BRENTWOOD YDC	154,160.71	144,201.93	155,068.00	160,313.98	122,995.21	155,068.00	155,068.00	155,068.00	155,068.00
A.7311.44940 WEST ISLIP Y.E.S / TOWN	179,192.32	176,003.64	173,309.00	173,309.00	87,862.56	169,231.00	169,231.00	169,231.00	169,231.00
A.7311.44990 SOUTH SHORE COMMUNITY (ORIG 135,692.80	134,994.43	140,175.00	140,175.00	94,670.52	140,175.00	140,175.00	140,175.00	140,175.00
A.7311.45000 OUTSIDE PROFESSIONAL	5,117.75	3,884.92	5,000.00	7,632.32	1,933.32	5,000.00	5,000.00	5,000.00	5,000.00
A.7311.45350 EDUCATION & SEMINARS	100.00	70.00	500.00	500.00	50.00	500.00	500.00	500.00	500.00
A.7311.46900 MISCELLANEOUS & TRAVEL	217.00	541.75	700.00	700.00	258.58	700.00	700.00	700.00	700.00
A.7311.46905 VOLUNTEER AWARDS	577.50	17.66	600.00	600.00	0.00	600.00	600.00	600.00	600.00
Total Group 4 CONTRACTUAL EXPENSE									
	1,654,094.31	1,488,102.50	1,322,951.00	1,697,839.61	1,076,181.54	1,318,513.00	1,320,483.00	1,320,483.00	1,320,483.00
Total Dept 7311 YOUTH BUREAU									
	1,854,188.67	1,640,151.89	1,507,651.00	1,872,539.61	1,202,668.93	1,491,563.00	1,493,533.00	1,493,533.00	1,493,533.00

Report Date: 10/14/2015

Account Table:
Alt. Sort Table:

TOWN OF ISLIP Budget Preparation Publication

BUD4050 1.0 Page 113 of 314 Prepared By: JLUDWIG

Account Description		2013 Actual	2014 Actual	Original 2015 Budget	Adjusted 2015 Budget	2015 Actual Per 1-9	2016 DEPT REQ Stage	2016 COMP MTGS Stage	2016 TENT BUD Stage	2016 PREL BUD Stage
Fund A Type E Dept 7330 Group 1	GENERAL FUND Expense SOUTH SHORE N PERSONAL SERV		R							
A.7330.11994 PARK INTERPRETIVE SPECIA A.7330.19991	LIST	9,351.25	0.00	0.00	0.00	0.00	0.00	0.00	0.00	0.00
PART TIME SUMMER Total Group 1 PERSONAL SERVICES		0.00	3,000.00	0.00	0.00	2,913.12	0.00	0.00	0.00	0.00
Total Dept 7330 SOUTH SHORE NATURE CEN	ITER	9,351.25	3,000.00	0.00	0.00	2,913.12	0.00	0.00	0.00	0.00
		9,351.25	3,000.00	0.00	0.00	2,913.12	0.00	0.00	0.00	0.00

Report Date: 10/14/2015

Account Table:
Alt. Sort Table:

TOWN OF ISLIP Budget Preparation Publication

BUD4050 1.0 Page 114 of 314 Prepared By: JLUDWIG

Account Description		2013 Actual	2014 Actual	Original 2015 Budget	Adjusted 2015 Budget	2015 Actual Per 1-9	2016 DEPT REQ Stage	2016 COMP MTGS Stage	2016 TENT BUD Stage	2016 PREL BUD Stage
Fund A	GENERAL FUND									
Type E	Expense									
Dept 7420	CULTURAL AFFAIR	RS								
Group 1	PERSONAL SERVIO	CES								
A.7420.11200 ASST. RECREATION LEADER	₹	13,443.75	36,662.53	37,800.00	37,800.00	28,268.77	41,300.00	41,300.00	41,300.00	41,300.00
A.7420.12330 CULTURAL AFFAIRS SUPER\	/ISOR	0.00	0.00	0.00	0.00	0.00	50,000.00	0.00	0.00	0.00
A.7420.12360 RECREATION SPECIALIST		65,172.50	70,062.77	72,200.00	72,200.00	54,001.28	109,900.00	79,000.00	79,000.00	79,000.00
A.7420.19600 NIGHT DIFFERENTIAL		0.00	22.79	0.00	0.00	0.00	0.00	0.00	0.00	0.00
A.7420.19650 OVERTIME		2,549.28	3,208.00	3,000.00	3,000.00	3,258.43	3,500.00	3,500.00	3,500.00	3,500.00
A.7420.19655 OUT OF CLASSIFICATION		8,512.63	734.79	0.00	0.00	1,333.01	10,000.00	10,000.00	10,000.00	10,000.00
A.7420.19990 PART TIME REGULAR		5,529.02	5,608.82	10,000.00	10,000.00	1,846.25	12,000.00	12,000.00	12,000.00	12,000.00
A.7420.19991 PART TIME SUMMER		23,851.82	28,276.05	25,000.00	25,000.00	23,019.06	25,000.00	25,000.00	25,000.00	25,000.00
Total Group 1 PERSONAL SERVICES										
	1	19,059.00	144,575.75	148,000.00	148,000.00	111,726.80	251,700.00	170,800.00	170,800.00	170,800.00
Group 2	EQUIPMENT & CAP	PITAL OUTLA	AY							
A.7420.22540 PORTABLE EQUIPMENT		685.99	0.00	0.00	0.00	0.00	0.00	0.00	0.00	0.00
Total Group 2 EQUIPMENT & CAPITAL OUT	LAY									
		685.99	0.00	0.00	0.00	0.00	0.00	0.00	0.00	0.00
Group 4	CONTRACTUAL EX	PENSE								
A.7420.41040 ART SUPPLIES		191.07	158.05	250.00	250.00	113.74	500.00	500.00	500.00	500.00
A.7420.41480 THEATRE SUPPLIES		0.00	500.00	500.00	500.00	382.00	500.00	500.00	500.00	500.00
A.7420.44000 PRINTING		440.00	85.00	500.00	1,503.00	398.00	1,000.00	1,000.00	1,000.00	1,000.00
A.7420.44080 EQUIPMENT RENTAL		1,432.00	938.00	4,000.00	4,000.00	120.00	4,000.00	2,500.00	2,500.00	2,500.00

Report Date: 10/14/2015

Account Table:
Alt. Sort Table:

TOWN OF ISLIP Budget Preparation Publication

BUD4050 1.0 Page 115 of 314 Prepared By: JLUDWIG

Account Description	2013 Actual	2014 Actual	Original 2015 Budget	Adjusted 2015 Budget	2015 Actual Per 1-9	2016 DEPT REQ Stage	2016 COMP MTGS Stage	2016 TENT BUD Stage	2016 PREL BUD Stage
Fund A	GENERAL FUND								
Туре Е	Expense								
Dept 7420	CULTURAL AFFAIRS								
Group 4	CONTRACTUAL EXPENSE								
A.7420.44450 SPECIAL EVENTS	2,916.26	1,729.66	4,000.00	6,476.85	3,931.32	4,500.00	4,000.00	4,000.00	4,000.00
A.7420.45000 OUTSIDE PROFESSIONAL	2,084.00	7,939.00	10,000.00	44,613.00	8,575.00	45,000.00	10,000.00	10,000.00	10,000.00
A.7420.46900 MISCELLANEOUS & TRAVEL	908.04	1,978.51	2,000.00	1,997.00	894.65	2,000.00	2,000.00	2,000.00	2,000.00
Total Group 4 CONTRACTUAL EXPENSE									
	7,971.37	13,328.22	21,250.00	59,339.85	14,414.71	57,500.00	20,500.00	20,500.00	20,500.00
Total Dept 7420 CULTURAL AFFAIRS	427 746 26	157 003 07	160 250 00	207 220 95	126 141 54	300 200 00	101 200 00	101 200 00	191,300.00
	127,716.36	157,903.97	169,250.00	207,339.85	126,141.51	309,200.00	191,300.00	191,300.00	191,3

Report Date: 10/14/2015

Account Table:

TOWN OF ISLIP Budget Preparation Publication

BUD4050 1.0 Page 116 of 314 Prepared By: JLUDWIG

Alt. Sort Table:

Account Description	2013 Actual	2014 Actual	Original 2015 Budget	Adjusted 2015 Budget	2015 Actual Per 1-9	2016 DEPT REQ Stage	2016 COMP MTGS Stage	2016 TENT BUD Stage	2016 PREL BUD Stage
Fund A	GENERAL FUND								
Type E	Expense								
Dept 7621	SENIOR CITIZENS								
Group 1	PERSONAL SERVICES								
A.7621.11300 CLERK	22,822.57	0.00	0.00	0.00	0.00	0.00	0.00	0.00	0.00
A.7621.11360 CLERK TYPIST	30,342.08	32,674.57	33,700.00	33,700.00	25,200.12	37,300.00	37,300.00	37,300.00	37,300.00
A.7621.11940 NEIGHBORHOOD AIDE	260,663.05	299,459.70	302,400.00	307,303.91	217,282.70	302,500.00	302,500.00	302,500.00	302,500.00
A.7621.12600 SENIOR CITIZENS PROGRAM SUPERVISOR	95,411.39	62,386.42	114,700.00	100,500.00	48,101.92	122,800.00	96,550.00	96,550.00	96,550.00
A.7621.19600 NIGHT DIFFERENTIAL	0.00	12.58	0.00	0.00	0.00	0.00	0.00	0.00	0.00
A.7621.19650 OVERTIME	207.62	134.80	1,000.00	1,000.00	851.78	1,000.00	1,000.00	1,000.00	1,000.00
A.7621.19655 OUT OF CLASSIFICATION	26.56	0.00	0.00	0.00	0.00	0.00	0.00	0.00	0.00
A.7621.19990 PART TIME REGULAR	8,364.75	6,632.95	15,000.00	15,000.00	4,647.85	15,000.00	10,000.00	10,000.00	10,000.00
A.7621.19991 PART TIME SUMMER	3,723.75	3,819.59	15,000.00	15,000.00	3,826.43	15,000.00	9,000.00	9,000.00	9,000.00
Total Group 1 PERSONAL SERVICES									
	421,561.77	405,120.61	481,800.00	472,503.91	299,910.80	493,600.00	456,350.00	456,350.00	456,350.00
Group 2	EQUIPMENT & CAPITAL OUTLA	AY							
A.7621.22100 FURNITURE & FIXTURES	0.00	0.00	0.00	4,200.00	4,188.00	12,500.00	0.00	0.00	0.00
Total Group 2 EQUIPMENT & CAPITAL OUT	LAY								
	0.00	0.00	0.00	4,200.00	4,188.00	12,500.00	0.00	0.00	0.00
Group 4	CONTRACTUAL EXPENSE								
A.7621.41000 OFFICE SUPPLIES	2,997.80	3,482.81	3,500.00	3,500.00	2,856.28	3,500.00	3,500.00	3,500.00	3,500.00
A.7621.41070 CENTER SUPPLIES	12,297.74	10,281.64	10,000.00	12,000.00	7,636.93	15,000.00	15,000.00	15,000.00	15,000.00
A.7621.44040									

Report Date: 10/14/2015

Account Table:

TOWN OF ISLIP Budget Preparation Publication

BUD4050 1.0 Page 117 of 314 Prepared By: JLUDWIG

Alt. Sort Table:

Account Description	2013 Actual	2014 Actual	Original 2015 Budget	Adjusted 2015 Budget	2015 Actual Per 1-9	2016 DEPT REQ Stage	2016 COMP MTGS Stage	2016 TENT BUD Stage	2016 PREL BUD Stage
Fund A Type E Dept 7621 Group 4	GENERAL FUND Expense SENIOR CITIZENS CONTRACTUAL EXPENSE								
A.7621.44040 PRINTING & ADVERTISING	657.50	1,820.00	1,500.00	900.00	421.35	1,000.00	1,000.00	1,000.00	1,000.00
A.7621.44110 PROPERTY REPAIR	0.00	3,117.12	2,000.00	12,000.00	5,968.88	15,000.00	15,000.00	15,000.00	15,000.00
A.7621.44120 EQUIPMENT REPAIR	1,900.11	1,990.00	2,750.00	1,760.00	1,108.75	2,000.00	2,000.00	2,000.00	2,000.00
A.7621.44250 TRANSPORTATION	1,684.44	475.00	2,500.00	2,975.00	0.00	2,000.00	2,000.00	2,000.00	2,000.00
A.7621.44450 SPECIAL EVENTS	1,067.21	797.95	3,000.00	3,000.00	424.42	2,500.00	2,500.00	2,500.00	2,500.00
A.7621.45006 OUTSIDE PROFESSIONAL	2,000.00	1,728.00	1,000.00	3,000.00	1,881.00	2,000.00	2,000.00	2,000.00	2,000.00
A.7621.46900 MISCELLANEOUS & TRAVEL	628.66	824.84	1,000.00	1,600.00	263.86	1,000.00	1,000.00	1,000.00	1,000.00
Total Group 4 CONTRACTUAL EXPENSE			·						·
	23,233.46	24,517.36	27,250.00	40,735.00	20,561.47	44,000.00	44,000.00	44,000.00	44,000.00
Total Dept 7621 SENIOR CITIZENS									
	444,795.23	429,637.97	509,050.00	517,438.91	324,660.27	550,100.00	500,350.00	500,350.00	500,350.00

Report Date: 10/14/2015

Account Table:
Alt. Sort Table:

TOWN OF ISLIP Budget Preparation Publication

BUD4050 1.0 Page 118 of 314 Prepared By: JLUDWIG

Account Description	2013 Actual	2014 Actual	Original 2015 Budget	Adjusted 2015 Budget	2015 Actual Per 1-9	2016 DEPT REQ Stage	2016 COMP MTGS Stage	2016 TENT BUD Stage	2016 PREL BUD Stage
Fund A	GENERAL FUND								
Туре Е	Expense								
Dept 7622	NUTRITIONAL PROG. FOR ELD	ERS							
Group 1	PERSONAL SERVICES								
A.7622.11940 NEIGHBORHOOD AIDE	232,526.38	272,946.13	279,800.00	279,800.00	209,156.72	301,000.00	301,000.00	301,000.00	301,000.00
A.7622.15340 DISPATCHER	28,275.52	37,295.26	40,200.00	40,200.00	30,034.05	51,500.00	51,500.00	51,500.00	51,500.00
A.7622.15749 SENIOR CITIZEN BUS SERVICE SUPERVISOR	3,564.60	0.00	0.00	0.00	0.00	0.00	0.00	0.00	0.00
A.7622.15750 MINIBUS DRIVER	338,779.47	270,277.62	297,000.00	297,000.00	222,122.31	309,000.00	309,000.00	309,000.00	309,000.00
A.7622.19650 OVERTIME	943.77	524.39	2,500.00	2,500.00	248.24	3,000.00	2,500.00	2,500.00	2,500.00
A.7622.19655 OUT OF CLASSIFICATION	703.98	0.00	0.00	0.00	0.00	0.00	0.00	0.00	0.00
A.7622.19990 PART TIME REGULAR	10,961.76	33,794.79	65,000.00	50,000.00	18,412.98	62,500.00	50,000.00	50,000.00	50,000.00
A.7622.19991 PART TIME SUMMER	6,123.76	17,117.00	35,000.00	20,000.00	17,118.01	32,500.00	25,000.00	25,000.00	25,000.00
Total Group 1 PERSONAL SERVICES									
	621,879.24	631,955.19	719,500.00	689,500.00	497,092.31	759,500.00	739,000.00	739,000.00	739,000.00
Group 2	EQUIPMENT & CAPITAL OUTLA	AY							
A.7622.22100 FURNITURE & FIXTURES	0.00	0.00	0.00	15,000.00	14,585.00	5,000.00	5,000.00	5,000.00	5,000.00
Total Group 2 EQUIPMENT & CAPITAL OUTL	AY								
	0.00	0.00	0.00	15,000.00	14,585.00	5,000.00	5,000.00	5,000.00	5,000.00
Group 4	CONTRACTUAL EXPENSE								
A.7622.43900 INSURANCE	49,449.96	52,117.00	65,000.00	50,000.00	49,264.02	75,000.00	57,500.00	57,500.00	57,500.00
A.7622.44360 FOOD PREPARATION	323,721.50	340,370.50	400,000.00	401,529.50	262,012.10	484,000.00	400,000.00	400,000.00	400,000.00
A.7622.46900 MISCELLANEOUS & TRAVEL	380.00	170.00	250.00	250.00	200.00	500.00	500.00	500.00	500.00
Total Group 4									

Report Date: 10/14/2015

Report Date. 10/14/2015

Account Table:
Alt. Sort Table:

TOWN OF ISLIP Budget Preparation Publication

BUD4050 1.0 Page 119 of 314 Prepared By: JLUDWIG

Account Description	2013 Actual	2014 Actual	Original 2015 Budget	Adjusted 2015 Budget	2015 Actual Per 1-9	2016 DEPT REQ Stage	2016 COMP MTGS Stage	2016 TENT BUD Stage	2016 PREL BUD Stage
Fund A	GENERAL FUND								
Type E	Expense								
Dept 7622	NUTRITIONAL PROG. FOR EL	DERS							
Group 4	CONTRACTUAL EXPENSE								
CONTRACTUAL EXPENSE	373,551.46	392,657.50	465,250.00	451,779.50	311,476.12	559,500.00	458,000.00	458,000.00	458,000.00
Total Dept 7622									
NUTRITIONAL PROG. FOR E	LDERS								
	995,430.70	1,024,612.69	1,184,750.00	1,156,279.50	823,153.43	1,324,000.00	1,202,000.00	1,202,000.00	1,202,000.00

Report Date: 10/14/2015

Account Table:
Alt. Sort Table:

TOWN OF ISLIP
Budget Preparation Publication

BUD4050 1.0 Page 120 of 314 Prepared By: JLUDWIG

Account Description	2013 Actual	2014 Actual	Original 2015 Budget	Adjusted 2015 Budget	2015 Actual Per 1-9	DEPT REQ	2016 COMP MTGS Stage	2016 TENT BUD Stage	2016 PREL BUD Stage
Fund A	GENERAL FUND								
Type E Dept 7623 Group 1	Expense ADULT DAY CARE PERSONAL SERVICES								
A.7623.11940 NEIGHBORHOOD AIDE	22,402.74	0.00	0.00	0.00	0.00	0.00	0.00	0.00	0.00
Total Group 1 PERSONAL SERVICES	22,402.74	0.00	0.00	0.00	0.00	0.00	0.00	0.00	0.00
Total Dept 7623 ADULT DAY CARE	22,402.74	0.00	0.00	0.00	0.00	0.00	0.00	0.00	0.00

Report Date: 10/14/2015

Account Table:

TOWN OF ISLIP
Budget Preparation Publication

BUD4050 1.0 Page 121 of 314 Prepared By: JLUDWIG

Alt. Sort Table:

Account Description	2013 Actual	2014 Actual	Original 2015 Budget	Adjusted 2015 Budget	2015 Actual Per 1-9	2016 DEPT REQ Stage	2016 COMP MTGS Stage	2016 TENT BUD Stage	2016 PREL BUD Stage
Fund A	GENERAL FUND								
Type E	Expense								
Dept 7624	RESIDENTIAL REPAIR PROGRA	M							
Group 1	PERSONAL SERVICES								
A.7624.19990 PART TIME REGULAR	16,003.13	16,786.05	20,000.00	20,000.00	7,095.27	20,000.00	20,000.00	20,000.00	20,000.00
A.7624.19991 PART TIME SUMMER	7,104.48	8,556.81	12,000.00	12,000.00	8,501.04	15,000.00	12,000.00	12,000.00	12,000.00
Total Group 1 PERSONAL SERVICES									
	23,107.61	25,342.86	32,000.00	32,000.00	15,596.31	35,000.00	32,000.00	32,000.00	32,000.00
Group 4	CONTRACTUAL EXPENSE								
A.7624.41050 PROGRAM PRODUCTS	466.59	472.37	1,000.00	1,027.63	594.05	1,000.00	1,000.00	1,000.00	1,000.00
Total Group 4 CONTRACTUAL EXPENSE									
	466.59	472.37	1,000.00	1,027.63	594.05	1,000.00	1,000.00	1,000.00	1,000.00
Total Dept 7624 RESIDENTIAL REPAIR PROC	GRAM								
	23,574.20	25,815.23	33,000.00	33,027.63	16,190.36	36,000.00	33,000.00	33,000.00	33,000.00

Report Date: 10/14/2015

Account Table:
Alt. Sort Table:

TOWN OF ISLIP Budget Preparation Publication

BUD4050 1.0 Page 122 of 314 Prepared By: JLUDWIG

Account Description	201: Actua		Original 2015 Budget	Adjusted 2015 Budget	2015 Actual Per 1-9	2016 DEPT REQ Stage	2016 COMP MTGS Stage	2016 TENT BUD Stage	2016 PREL BUD Stage
Fund A Type E	GENERAL FUND Expense								
Dept 7633 Group 4	E.I.S.E.P. CONTRACTUAL EXPENSE								
A.7633.45000 OUTSIDE PROFESSIONAL	71,074.32	57,594.71	93,000.00	111,107.80	37,330.68	75,000.00	75,000.00	75,000.00	75,000.00
A.7633.46900 MISCELLANEOUS & TRAVEL	3,049.75	0.00	0.00	0.00	0.00	0.00	0.00	0.00	0.00
Total Group 4 CONTRACTUAL EXPENSE									
	74,124.07	57,594.71	93,000.00	111,107.80	37,330.68	75,000.00	75,000.00	75,000.00	75,000.00
Total Dept 7633 E.I.S.E.P.									
	74,124.07	57,594.71	93,000.00	111,107.80	37,330.68	75,000.00	75,000.00	75,000.00	75,000.00

Report Date: 10/14/2015

Account Table:
Alt. Sort Table:

TOWN OF ISLIP Budget Preparation Publication

BUD4050 1.0 Page 123 of 314 Prepared By: JLUDWIG

Account Description	2013 Actual	2014 Actual	Original 2015 Budget	Adjusted 2015 Budget	2015 Actual Per 1-9	2016 DEPT REQ Stage	2016 COMP MTGS Stage	2016 TENT BUD Stage	2016 PREL BUD Stage
Fund A Type E Dept 8006 Group 4	GENERAL FUND Expense LAND MANAGEMENT CONTRACTUAL EXPENSE								,
A.8006.46612 LEASES Total Group 4 CONTRACTUAL EXPENSE	27,150.00	0.00	0.00	0.00	0.00	0.00	0.00	0.00	0.00
	27,150.00	0.00	0.00	0.00	0.00	0.00	0.00	0.00	0.00
Total Dept 8006 LAND MANAGEMENT									
	27,150.00	0.00	0.00	0.00	0.00	0.00	0.00	0.00	0.00

Report Date: 10/14/2015

Account Table:
Alt. Sort Table:

TOWN OF ISLIP Budget Preparation Publication

BUD4050 1.0 Page 124 of 314 Prepared By: JLUDWIG

Account Description		013 2014 cual Actual	Original 2015 Budget	Adjusted 2015 Budget	2015 Actual Per 1-9	2016 DEPT REQ Stage	2016 COMP MTGS Stage	2016 TENT BUD Stage	2016 PREL BUD Stage
	ENERAL FUND								
Type E Ex	pense								
Dept 8045 HU	JMAN SERVICE-ADMINI	STRATION							
Group 1 PE	RSONAL SERVICES								
A.8045.10605 DEPUTY TOWN COMMISSIONER SERVICES	HUMAN 1,212.	28 0.00	0.00	0.00	0.00	0.00	0.00	0.00	0.00
A.8045.11250 BUDGET TECHNICIAN	21,991.	37 0.00	0.00	0.00	0.00	0.00	0.00	0.00	0.00
Total Group 1 PERSONAL SERVICES							_		
	23,203.	65 0.00	0.00	0.00	0.00	0.00	0.00	0.00	0.00
Total Dept 8045 HUMAN SERVICE-ADMINISTRATI	ON								
	23,203.	.65 0.00	0.00	0.00	0.00	0.00	0.00	0.00	0.00

Report Date: 10/14/2015

Account Table:
Alt. Sort Table:

TOWN OF ISLIP Budget Preparation Publication

BUD4050 1.0 Page 125 of 314 Prepared By: JLUDWIG

Account Description	A	2013 20 Actual Actu	Origina 114 2015 ual Budge	2015	Actual	2016 DEPT REQ Stage	2016 COMP MTGS Stage	2016 TENT BUD Stage	2016 PREL BUD Stage
Fund A Type E Dept 8090 Group 1	GENERAL FUND Expense I/TOWN ENVIRON COUR PERSONAL SERVICES	NCIL(ITEC)							
A.8090.19950 PART TIME BOARD SECRETA	RY 60	00.00 525.0	900.00	900.00	300.00	900.00	900.00	900.00	900.00
A.8090.19990 PART TIME REGULAR	1,19	90.00 1,837.	50 0.00	0.00	0.00	0.00	0.00	0.00	0.00
A.8090.19991 PART TIME SUMMER		0.00	00 4,000.00	4,000.00	0.00	4,000.00	4,000.00	4,000.00	4,000.00
Total Group 1 PERSONAL SERVICES									
	1,79	90.00 2,362.	50 4,900.00	4,900.00	300.00	4,900.00	4,900.00	4,900.00	4,900.00
Group 4	CONTRACTUAL EXPEN	SE							
A.8090.44040 PRINTING & ADVERTISING	59	96.00 0.0	0.00	0.00	0.00	0.00	0.00	0.00	0.00
A.8090.45350 EDUCATION & SEMINARS		0.00 0.0	00 1,750.00	1,750.00	500.00	1,750.00	1,750.00	1,750.00	1,750.00
A.8090.46450 MEMBERSHIPS	1,22	20.00 1,160.0	2,000.00	2,000.00	780.00	2,000.00	2,000.00	2,000.00	2,000.00
A.8090.46900 MISCELLANEOUS & TRAVEL	30	05.16 0.0	00 500.00	500.00	0.00	500.00	500.00	500.00	500.00
Total Group 4 CONTRACTUAL EXPENSE									
	2,12	21.16 1,160.0	4,250.00	4,250.00	1,280.00	4,250.00	4,250.00	4,250.00	4,250.00
Total Dept 8090	TEC)								
,	·	11.16 3,522.	9,150.00	9,150.00	1,580.00	9,150.00	9,150.00	9,150.00	9,150.00

Report Date: 10/14/2015

Account Table:
Alt. Sort Table:

TOWN OF ISLIP Budget Preparation Publication

BUD4050 1.0 Page 126 of 314 Prepared By: JLUDWIG

Account Description	2013 Actual	2014 Actual	Original 2015 Budget	Adjusted 2015 Budget	2015 Actual Per 1-9	2016 DEPT REQ Stage	2016 COMP MTGS Stage	2016 TENT BUD Stage	2016 PREL BUD Stage
Fund A	GENERAL FUND								
Type E	Expense								
Dept 8160	D E C ADMINISTRATION								
Group 1	PERSONAL SERVICES								
A.8160.10800 COMMISSIONER FOR ENVIRON CONTROL	NMENTAL 101,388.41	101,388.45	101,000.00	101,000.00	72,642.02	101,000.00	101,000.00	101,000.00	101,000.00
A.8160.10805 DEPUTY COMMISSIONER ENVIRONMENTAL CONTROL	75,288.43	76,692.41	80,000.00	80,000.00	57,538.00	80,000.00	80,000.00	80,000.00	80,000.00
A.8160.11005 ACCOUNT CLERK-TYPIST	35,094.03	37,728.49	38,900.00	38,900.00	29,087.80	42,500.00	42,500.00	42,500.00	42,500.00
A.8160.11040 ADMINISTRATIVE ASSISTANT	70,607.72	72,291.48	71,000.00	71,000.00	53,087.39	73,900.00	73,900.00	73,900.00	73,900.00
A.8160.11360 CLERK TYPIST	31,917.82	34,311.63	35,800.00	35,800.00	26,774.62	37,300.00	37,300.00	37,300.00	37,300.00
A.8160.12640 SENIOR CLERK	0.00	44,538.32	44,300.00	44,300.00	33,099.00	46,100.00	46,100.00	46,100.00	46,100.00
A.8160.19650 OVERTIME	1,210.60	2,121.27	2,200.00	2,330.00	2,329.98	2,200.00	2,200.00	2,200.00	2,200.00
A.8160.19990 PART TIME REGULAR	18,837.50	17,762.50	20,000.00	19,870.00	14,937.50	30,000.00	30,000.00	30,000.00	30,000.00
A.8160.19991 PART TIME SUMMER	11,162.50	12,237.50	15,000.00	15,000.00	11,475.00	20,000.00	20,000.00	20,000.00	20,000.00
Total Group 1 PERSONAL SERVICES									
	345,507.01	399,072.05	408,200.00	408,200.00	300,971.31	433,000.00	433,000.00	433,000.00	433,000.00
Group 2	EQUIPMENT & CAPITAL OUTL	.AY							
A.8160.22200 OFFICE EQUIPMENT	712.00	0.00	0.00	0.00	0.00	0.00	0.00	0.00	0.00
Total Group 2 EQUIPMENT & CAPITAL OUTLA	AY								
	712.00	0.00	0.00	0.00	0.00	0.00	0.00	0.00	0.00
Group 4	CONTRACTUAL EXPENSE								
A.8160.41000 OFFICE SUPPLIES	2,042.43	1,444.45	2,250.00	2,250.00	519.87	2,250.00	2,250.00	2,250.00	2,250.00
A.8160.44000 PRINTING	616.00	178.00	1,000.00	1,000.00	210.00	1,000.00	1,000.00	1,000.00	1,000.00

Report Date: 10/14/2015

Account Table:

TOWN OF ISLIP
Budget Preparation Publication

BUD4050 1.0 Page 127 of 314 Prepared By: JLUDWIG

Alt. Sort Table:

Account Description	2013 Actual	2014 Actual	Original 2015 Budget	Adjusted 2015 Budget	2015 Actual Per 1-9	2016 DEPT REQ Stage	2016 COMP MTGS Stage	2016 TENT BUD Stage	2016 PREL BUD Stage
Fund A	GENERAL FUND								
Type E Dept 8160 Group 4	Expense D E C ADMINISTRATION CONTRACTUAL EXPENSE								
A.8160.44213 GARB. COLLECT. ATLANTIQUE	Ξ 26,900.00	26,900.00	29,000.00	29,000.00	19,585.70	30,000.00	30,000.00	30,000.00	30,000.00
A.8160.46900 MISCELLANEOUS & TRAVEL	445.04	2,513.99	1,500.00	1,500.00	705.99	1,500.00	1,500.00	1,500.00	1,500.00
Total Group 4 CONTRACTUAL EXPENSE									
	30,003.47	31,036.44	33,750.00	33,750.00	21,021.56	34,750.00	34,750.00	34,750.00	34,750.00
Total Dept 8160 D E C ADMINISTRATION									
	376,222.48	430,108.49	441,950.00	441,950.00	321,992.87	467,750.00	467,750.00	467,750.00	467,750.00

Report Date: 10/14/2015

Account Table:

TOWN OF ISLIP Budget Preparation Publication

BUD4050 1.0 Page 128 of 314 Prepared By: JLUDWIG

Alt. Sort Table:

Account Description		2013 Actual	2014 Actual	Original 2015 Budget	Adjusted 2015 Budget	2015 Actual Per 1-9	2016 DEPT REQ Stage	2016 COMP MTGS Stage	2016 TENT BUD Stage	2016 PREL BUD Stage
Fund A	GENERAL FU	ND								
Type E	Expense									
Dept 8162	HAUPPAUGE	WASTE DISPOSAL	L							
Group 1	PERSONAL S	ERVICES								
A.8162.15192 AUTOMOTIVE MECHANIC III		17,351.63	0.00	0.00	0.00	0.00	0.00	0.00	0.00	0.00
A.8162.15280 CONSTRUCTION EQUIPMENT	T OPERATOR	112,907.24	114,384.03	112,400.00	112,400.00	83,547.43	116,800.00	116,800.00	116,800.00	116,800.00
A.8162.15660 LABORER		73,838.84	74,019.16	72,800.00	72,800.00	53,204.61	75,600.00	75,600.00	75,600.00	75,600.00
A.8162.15680 LABOR CREW LEADER		42,898.21	61,879.19	60,800.00	60,800.00	45,441.02	63,200.00	63,200.00	63,200.00	63,200.00
A.8162.15720 MAINTENANCE MECHANIC II		105,977.05	102,074.28	105,400.00	105,400.00	53,734.26	109,600.00	109,600.00	109,600.00	109,600.00
A.8162.15780 SANITATION SITE CREW LEA	ADER	64,560.08	66,110.12	64,900.00	64,900.00	48,547.05	67,600.00	67,600.00	67,600.00	67,600.00
A.8162.16265 SCALE OPERATOR		93,406.51	87,706.02	89,700.00	89,700.00	67,054.40	103,000.00	103,000.00	103,000.00	103,000.00
A.8162.19600 NIGHT DIFFERENTIAL		3,293.82	3,702.00	2,500.00	3,800.00	2,762.09	4,000.00	4,000.00	4,000.00	4,000.00
A.8162.19650 OVERTIME		19,127.02	29,444.57	24,000.00	42,700.00	24,488.37	25,000.00	25,000.00	25,000.00	25,000.00
A.8162.19655 OUT OF CLASSIFICATION		2,258.36	350.14	2,500.00	2,500.00	352.77	2,500.00	2,500.00	2,500.00	2,500.00
A.8162.19991 PART TIME SUMMER		0.00	0.00	5,000.00	0.00	0.00	5,000.00	2,500.00	2,500.00	2,500.00
Total Group 1 PERSONAL SERVICES	_									
		535,618.76	539,669.51	540,000.00	555,000.00	379,132.00	572,300.00	569,800.00	569,800.00	569,800.00
Group 2	EQUIPMENT 8	& CAPITAL OUTLA	Υ							
A.8162.22200 OFFICE EQUIPMENT		722.64	4,000.00	5,000.00	0.00	0.00	0.00	0.00	0.00	0.00
A.8162.22500 OTHER EQUIPMENT		3,993.68	0.00	500.00	7,550.08	6,886.98	7,550.00	7,550.00	7,550.00	7,550.00
A.8162.22501 OTHER EQUIP-SAFETY		0.00	617.84	850.00	310.00	0.00	850.00	850.00	850.00	850.00
Total Group 2 EQUIPMENT & CAPITAL OUT	LAY									
	_	4,716.32	4,617.84	6,350.00	7,860.08	6,886.98	8,400.00	8,400.00	8,400.00	8,400.00

Report Date: 10/14/2015

Account Table:
Alt. Sort Table:

TOWN OF ISLIP Budget Preparation Publication

BUD4050 1.0 Page 129 of 314 Prepared By: JLUDWIG

Account Description	2013 Actual	2014 Actual	Original 2015 Budget	Adjusted 2015 Budget	2015 Actual Per 1-9	2016 DEPT REQ Stage	2016 COMP MTGS Stage	2016 TENT BUD Stage	2016 PREL BUD Stage
Fund A Type E Dept 8162 Group 2	GENERAL FUND Expense HAUPPAUGE WASTE DISPOSAL EQUIPMENT & CAPITAL OUTLAY	,							
Group 4	CONTRACTUAL EXPENSE								
A.8162.41000 OFFICE SUPPLIES	773.62	938.29	500.00	500.00	111.83	500.00	500.00	500.00	500.00
A.8162.41200 GAS & OIL	89,979.00	84,697.55	115,000.00	100,000.00	41,955.79	125,000.00	110,000.00	110,000.00	110,000.00
A.8162.41220 MOTOR VEHICLE SUPPLIES	503.48	507.40	1,100.00	1,100.00	611.60	1,000.00	1,000.00	1,000.00	1,000.00
A.8162.41300 SMALL TOOLS & EQUIPMENT	883.77	500.00	550.00	550.00	326.18	0.00	0.00	0.00	0.00
A.8162.41530 CHEMICALS	0.00	2,444.28	750.00	750.00	609.81	750.00	1,500.00	1,500.00	1,500.00
A.8162.44000 PRINTING	160.00	157.00	100.00	100.00	92.00	100.00	100.00	100.00	100.00
A.8162.44080 EQUIPMENT RENTAL	25,045.00	0.00	5,000.00	5,000.00	0.00	5,000.00	5,000.00	5,000.00	5,000.00
A.8162.44110 PROPERTY REPAIR	10,804.58	11,982.57	30,000.00	28,806.42	12,133.92	33,000.00	33,000.00	33,000.00	33,000.00
A.8162.44114 SCALE MAINTENANCE	1,110.75	337.75	5,000.00	5,000.00	1,178.00	5,000.00	5,000.00	5,000.00	5,000.00
A.8162.44115 METHANE EQUIP.REPAIR	22,687.67	27,383.30	30,000.00	44,240.00	21,617.72	33,000.00	33,000.00	33,000.00	33,000.00
A.8162.44120 EQUIPMENT REPAIR	92,846.69	53,910.10	100,000.00	147,745.61	39,989.15	110,000.00	110,000.00	110,000.00	110,000.00
A.8162.44126 LEACHATE EQUIPMENT REPA	IR 31,034.47	34,521.62	72,000.00	72,000.00	8,298.74	72,000.00	72,000.00	72,000.00	72,000.00
A.8162.44171 UNIFORMS & SAFETY EQUIPM	IENT 0.00	708.00	500.00	808.79	0.00	500.00	500.00	500.00	500.00
A.8162.44174 SAFETY & PROTECTIVE EQUIF	PMENT 0.00	0.00	0.00	209.50	209.50	250.00	250.00	250.00	250.00
A.8162.46900 MISCELLANEOUS & TRAVEL	156.41	335.69	500.00	191.21	96.51	500.00	500.00	500.00	500.00
Total Group 4 CONTRACTUAL EXPENSE									
	275,985.44	218,423.55	361,000.00	407,001.53	127,230.75	386,600.00	372,350.00	372,350.00	372,350.00

HAUPPAUGE WASTE DISPOSAL

816,320.52

762,710.90

Report Date: 10/14/2015

Account Table:

Total Dept 8162

TOWN OF ISLIP
Budget Preparation Publication

950,550.00

Page 130 of 314
Prepared By: JLUDWIG

BUD4050 1.0

950,550.00

Account Table:
Alt. Sort Table:

Fiscal Year: 2016 Period From: 1 To: 9

Account Description	2013 Actual	2014 Actual	Original 2015 Budget	Adjusted 2015 Budget	2015 Actual Per 1-9	2016 DEPT REQ Stage	2016 COMP MTGS Stage	2016 TENT BUD Stage	2016 PREL BUD Stage
Fund A	GENERAL FUND								
Type E	Expense								
Dept 8162	HAUPPAUGE WASTE DISPOSAL								

969,861.61

513,249.73

967,300.00

950,550.00

907,350.00

Report Date: 10/14/2015

Account Table:
Alt. Sort Table:

TOWN OF ISLIP Budget Preparation Publication

BUD4050 1.0 Page 131 of 314 Prepared By: JLUDWIG

Account Description		2013 Actual	2014 Actual	Original 2015 Budget	Adjusted 2015 Budget	2015 Actual Per 1-9	2016 DEPT REQ Stage	2016 COMP MTGS Stage	2016 TENT BUD Stage	2016 PREL BUD Stage
Fund A	GENERAL FU	ND								
Type E	Expense									
Dept 8169	SONIA ROAD	LANDFILL								
Group 4	CONTRACTUA	AL EXPENSE								
A.8169.44049 AERIAL PHOTOGRAPHY / MAI	PPING	2,420.00	0.00	9,000.00	16,000.00	0.00	5,400.00	5,400.00	5,400.00	5,400.00
A.8169.44110 PROPERTY REPAIR		6,720.00	18,015.00	20,000.00	20,000.00	1,200.00	20,000.00	30,000.00	30,000.00	30,000.00
A.8169.44271 OUTSIDE PROFESSIONAL - S.	AMPLING	19,979.70	8,108.00	46,600.00	58,600.00	22,091.49	50,000.00	40,000.00	40,000.00	40,000.00
A.8169.44272 LEACHATE CONDENSATE RE	MOVAL	0.00	127.80	500.00	500.00	300.89	500.00	500.00	500.00	500.00
A.8169.44300 SERVICE CONTRACTS		6,120.61	4,984.57	5,000.00	5,084.70	3,743.75	5,200.00	5,200.00	5,200.00	5,200.00
Total Group 4 CONTRACTUAL EXPENSE										
		35,240.31	31,235.37	81,100.00	100,184.70	27,336.13	81,100.00	81,100.00	81,100.00	81,100.00
Total Dept 8169 SONIA ROAD LANDFILL	_									
		35,240.31	31,235.37	81,100.00	100,184.70	27,336.13	81,100.00	81,100.00	81,100.00	81,100.00

Report Date: 10/14/2015

Account Table:

TOWN OF ISLIP Budget Preparation Publication

BUD4050 1.0 Page 132 of 314

Prepared By: JLUDWIG

Alt. Sort Table: Fiscal Year: 2016 Period From: 1 To: 9

Account Description		2013 Actual	2014 Actual	Original 2015 Budget	Adjusted 2015 Budget	2015 Actual Per 1-9	2016 DEPT REQ Stage	2016 COMP MTGS Stage	2016 TENT BUD Stage	2016 PREL BUD Stage
Fund A	GENERAL FUND									
Type E	Expense									
Dept 8170 Group 1	MAC ARTHUR COM PERSONAL SERVICE									
	T ENGOTIAL GENTIO)LO								
A.8170.15140 AUTOMOTIVE EQUIPMENT OP	ERATOR 13	35,846.97	150,898.85	148,500.00	148,500.00	109,489.60	154,500.00	154,500.00	154,500.00	154,500.00
A.8170.15192 AUTOMOTIVE MECHANIC III	11	12,913.75	112,904.57	112,400.00	112,400.00	73,676.05	116,800.00	116,800.00	116,800.00	116,800.00
A.8170.15280 CONSTRUCTION EQUIPMENT	OPERATOR 23	30,403.04	227,568.90	224,800.00	224,800.00	164,766.14	233,600.00	233,600.00	233,600.00	233,600.00
A.8170.15540 HEAVY EQUIPMENT OPERATO	R g	92,619.85	106,726.10	106,200.00	106,200.00	79,385.31	110,400.00	110,400.00	110,400.00	110,400.00
A.8170.15660 LABORER		0.00	0.00	0.00	0.00	0.00	25,900.00	12,950.00	12,950.00	12,950.00
A.8170.15680 LABOR CREW LEADER	2	42,305.38	61,879.19	60,800.00	60,800.00	45,441.00	63,200.00	63,200.00	63,200.00	63,200.00
A.8170.15780 SANITATION SITE CREW LEAD	ER	600.00	0.00	0.00	0.00	0.00	0.00	0.00	0.00	0.00
A.8170.15782 SANITATION SITE CREW LDR -	ZONE	72,750.71	74,486.39	73,100.00	73,100.00	54,699.34	76,100.00	76,100.00	76,100.00	76,100.00
A.8170.16265 SCALE OPERATOR	Ş	96,761.45	84,245.56	99,000.00	99,000.00	70,477.19	103,000.00	103,000.00	103,000.00	103,000.00
A.8170.19650 OVERTIME	12	27,136.34	150,801.30	150,000.00	149,000.00	65,367.04	150,000.00	150,000.00	150,000.00	150,000.00
A.8170.19655 OUT OF CLASSIFICATION		2,411.39	102.60	0.00	1,000.00	36.96	1,000.00	1,000.00	1,000.00	1,000.00
Total Group 1 PERSONAL SERVICES										
	91	13,748.88	969,613.46	974,800.00	974,800.00	663,338.63	1,034,500.00	1,021,550.00	1,021,550.00	1,021,550.00
Group 2	EQUIPMENT & CAP	ITAL OUTL	AY							
A.8170.22200 OFFICE EQUIPMENT		722.64	4,000.00	0.00	0.00	0.00	0.00	0.00	0.00	0.00
A.8170.22500 OTHER EQUIPMENT		0.00	0.00	0.00	0.00	0.00	750.00	750.00	750.00	750.00
A.8170.22506 COMMUNICATION EQUIPMENT	· 	0.00	0.00	1,000.00	438.95	0.00	500.00	500.00	500.00	500.00
Total Group 2 EQUIPMENT & CAPITAL OUTL	AY									
		722.64	4,000.00	1,000.00	438.95	0.00	1,250.00	1,250.00	1,250.00	1,250.00

Report Date: 10/14/2015

Account Table:
Alt. Sort Table:

TOWN OF ISLIP Budget Preparation Publication

BUD4050 1.0 Page 133 of 314 Prepared By: JLUDWIG

Account Description	2013 Actual	2014 Actual	Original 2015 Budget	Adjusted 2015 Budget	2015 Actual Per 1-9	2016 DEPT REQ Stage	2016 COMP MTGS Stage	2016 TENT BUD Stage	2016 PREL BUD Stage
Type E I Dept 8170	GENERAL FUND Expense MAC ARTHUR COMPOSTING EQUIPMENT & CAPITAL OUTLA	Y							
Group 4	CONTRACTUAL EXPENSE								
A.8170.41000 OFFICE SUPPLIES	1,775.97	1,053.11	1,250.00	1,250.00	0.00	1,250.00	1,250.00	1,250.00	1,250.00
A.8170.41200 GAS & OIL	194,302.54	191,699.82	205,000.00	205,000.00	67,426.90	210,000.00	210,000.00	210,000.00	210,000.00
A.8170.41300 SMALL TOOLS & EQUIPMENT	0.00	1,510.82	1,000.00	1,000.00	0.00	1,000.00	1,000.00	1,000.00	1,000.00
A.8170.41530 CHEMICALS	17,980.00	10,608.75	30,000.00	30,000.00	18,459.19	30,000.00	30,000.00	30,000.00	30,000.00
A.8170.42500 EQUIPMENT RENTAL	24,360.00	0.00	2,500.00	2,500.00	0.00	2,500.00	2,500.00	2,500.00	2,500.00
A.8170.44000 PRINTING	460.00	270.00	1,850.00	1,850.00	361.50	1,250.00	1,250.00	1,250.00	1,250.00
A.8170.44110 PROPERTY REPAIR	5,758.61	21,029.10	10,000.00	17,614.51	14,814.51	20,000.00	15,000.00	15,000.00	15,000.00
A.8170.44114 SCALE MAINTENANCE	1,080.25	7,339.75	5,000.00	5,000.00	1,178.00	5,000.00	5,000.00	5,000.00	5,000.00
A.8170.44120 EQUIPMENT REPAIR	264,959.69	293,793.41	270,000.00	268,819.20	132,488.07	275,000.00	275,000.00	275,000.00	275,000.00
A.8170.44171 UNIFORMS & SAFETY EQUIPME	ENT 842.70	619.00	1,000.00	1,000.00	566.10	1,000.00	1,000.00	1,000.00	1,000.00
A.8170.44300 SERVICE CONTRACTS	4.845.00	6,764.62	10,000.00	5,185.49	3,626.62	10,000.00	7,500.00	7,500.00	7,500.00
A.8170.45160 LABORATORY SERVICES	2,132.64	1,530.00	5,000.00	2,200.00	300.00	5,000.00	5,000.00	5,000.00	5,000.00
A.8170.46900 MISCELLANEOUS & TRAVEL	706.26	600.58	1,200.00	1,200.00	422.36	1,200.00	1,200.00	1,200.00	1,200.00
Total Group 4 CONTRACTUAL EXPENSE		3.2.2.3	,=====	,	3	,	,	,	,,
CONTINUIONE ENFERICE	519,203.66	536,818.96	543,800.00	542,619.20	239,643.25	563,200.00	555,700.00	555,700.00	555,700.00
Total Dept 8170 MAC ARTHUR COMPOSTING									
	1,433,675.18	1,510,432.42	1,519,600.00	1,517,858.15	902,981.88	1,598,950.00	1,578,500.00	1,578,500.00	1,578,500.00

Report Date: 10/14/2015

Account Table:

TOWN OF ISLIP
Budget Preparation Publication

BUD4050 1.0 Page 134 of 314 Prepared By: JLUDWIG

Alt. Sort Table: Fiscal Year: 2016 Period From: 1 To: 9

Account		2013	2014	Original 2015	Adjusted 2015	2015 Actual	2016 DEPT REQ	2016 COMP MTGS	2016 TENT BUD	2016 PREL BUD
Description		Actual	Actual	Budget	Budget	Per 1-9	Stage	Stage	Stage	Stage
Fund A	GENERAL FUND									
Type E	Expense	_								
Dept 8172	SAYVILLE - W R A									
Group 1	PERSONAL SERVIO	CES								
A.8172.15192 AUTOMOTIVE MECHANIC III		45,864.61	57,192.02	56,200.00	56,200.00	41,998.30	58,400.00	58,400.00	58,400.00	58,400.00
A.8172.15280 CONSTRUCTION EQUIPMENT	OPERATOR 2	288,880.90	257,824.82	266,300.00	266,300.00	198,201.06	281,000.00	281,000.00	281,000.00	281,000.00
A.8172.15660 LABORER	3	336,588.20	329,709.65	355,300.00	363,100.55	258,120.65	389,100.00	380,200.00	380,200.00	380,200.00
A.8172.15680 LABOR CREW LEADER	1	37,015.38	168,012.66	169,300.00	169,300.00	126,544.81	189,600.00	189,600.00	189,600.00	189,600.00
A.8172.15700 MAINTENANCE MECHANIC I	1	34,484.62	101,398.03	132,300.00	160,244.65	88,999.88	89,600.00	89,600.00	89,600.00	89,600.00
A.8172.15720 MAINTENANCE MECHANIC II		52,988.55	53,637.70	52,700.00	52,700.00	39,389.69	54,800.00	54,800.00	54,800.00	54,800.00
A.8172.15740 MAINTENANCE MECHANIC III		600.00	56,538.03	56,200.00	56,200.00	41,998.30	58,400.00	58,400.00	58,400.00	58,400.00
A.8172.15741 MAINTENANCE MECHANIC IV		600.00	0.00	0.00	0.00	0.00	0.00	0.00	0.00	0.00
A.8172.15742 MAINT.MECHANIC IV COORD.		44,245.02	0.00	0.00	0.00	0.00	0.00	0.00	0.00	0.00
A.8172.15780 SANITATION SITE CREW LEAD	DER 1	04,568.78	66,110.09	64,900.00	64,900.00	48,547.02	67,600.00	67,600.00	67,600.00	67,600.00
A.8172.16265 SCALE OPERATOR		86,867.31	76,292.46	99,000.00	99,000.00	74,040.78	103,000.00	103,000.00	103,000.00	103,000.00
A.8172.19650 OVERTIME		39,869.74	36,367.49	40,000.00	40,000.00	28,580.75	41,000.00	41,000.00	41,000.00	41,000.00
A.8172.19655 OUT OF CLASSIFICATION		5,341.20	8,544.02	5,000.00	5,000.00	5,524.68	7,500.00	7,500.00	7,500.00	7,500.00
A.8172.19990 PART TIME REGULAR		4,675.00	1,200.00	0.00	0.00	0.00	0.00	0.00	0.00	0.00
A.8172.19991 PART TIME SUMMER		2,125.00	0.00	2,000.00	2,000.00	0.00	2,000.00	0.00	0.00	0.00
Total Group 1 PERSONAL SERVICES										
	1,2	284,714.31	1,212,826.97	1,299,200.00	1,334,945.20	951,945.92	1,342,000.00	1,331,100.00	1,331,100.00	1,331,100.00

Report Date: 10/14/2015

Account Table:
Alt. Sort Table:

TOWN OF ISLIP Budget Preparation Publication

BUD4050 1.0 Page 135 of 314 Prepared By: JLUDWIG

Account Description	2013 Actual	2014 Actual	Original 2015 Budget	Adjusted 2015 Budget	2015 Actual Per 1-9	2016 DEPT REQ Stage	2016 COMP MTGS Stage	2016 TENT BUD Stage	2016 PREL BUD Stage
Fund A	GENERAL FUND								
Type E	Expense								
Dept 8172	SAYVILLE - W R A P								
Group 2	EQUIPMENT & CAPITAL OUTLA	Υ							
A.8172.22200 OFFICE EQUIPMENT	722.64	4,000.00	0.00	0.00	0.00	0.00	0.00	0.00	0.00
A.8172.22500 OTHER EQUIPMENT	3,567.66	8,401.57	4,800.00	4,800.00	2,035.94	5,000.00	5,000.00	5,000.00	5,000.00
A.8172.22501 OTHER EQUIP-SAFETY	789.00	0.00	5,000.00	5,000.00	0.00	5,000.00	5,000.00	5,000.00	5,000.00
Total Group 2 EQUIPMENT & CAPITAL OUTLA	ΛY								
	5,079.30	12,401.57	9,800.00	9,800.00	2,035.94	10,000.00	10,000.00	10,000.00	10,000.00
Group 4	CONTRACTUAL EXPENSE								
A.8172.41000 OFFICE SUPPLIES	1,913.30	685.22	750.00	750.00	70.26	750.00	750.00	750.00	750.00
A.8172.41200 GAS & OIL	0.00	1,650.70	1,500.00	1,500.00	396.00	1,500.00	1,500.00	1,500.00	1,500.00
A.8172.41220 MOTOR VEHICLE SUPPLIES	13,655.95	7,076.86	10,000.00	5,412.87	412.87	10,000.00	10,000.00	10,000.00	10,000.00
A.8172.41300 SMALL TOOLS & EQUIPMENT	1,418.05	1,974.25	1,000.00	1,000.00	777.02	1,000.00	1,000.00	1,000.00	1,000.00
A.8172.44000 PRINTING	1,108.00	0.00	1,300.00	1,300.00	91.50	1,300.00	1,300.00	1,300.00	1,300.00
A.8172.44110 PROPERTY REPAIR	14,836.36	41,962.73	50,000.00	42,179.73	13,895.27	50,000.00	50,000.00	50,000.00	50,000.00
A.8172.44114 SCALE MAINTENANCE	1,589.50	2,258.50	5,000.00	5,000.00	3,671.50	5,000.00	5,000.00	5,000.00	5,000.00
A.8172.44120 EQUIPMENT REPAIR	136,506.42	126,299.57	135,000.00	156,833.69	109,627.15	145,000.00	145,000.00	145,000.00	145,000.00
A.8172.44127 WASTE OIL REMOVAL	185.00	185.00	1,000.00	1,000.00	0.00	1,000.00	500.00	500.00	500.00
A.8172.44171 UNIFORMS & SAFETY EQUIPME	ENT 604.35	5,675.55	7,800.00	7,800.00	2,649.54	7,000.00	7,000.00	7,000.00	7,000.00
A.8172.44175 SAFETY TRAINING	0.00	0.00	5,000.00	3,850.00	3,850.00	5,000.00	5,000.00	5,000.00	5,000.00
A.8172.46900 MISCELLANEOUS & TRAVEL	186.91	505.20	2,000.00	2,000.00	1,929.41	2,000.00	2,000.00	2,000.00	2,000.00
Total Group 4									

Report Date: 10/14/2015

Account Table:

TOWN OF ISLIP
Budget Preparation Publication

BUD4050 1.0 Page 136 of 314 Prepared By: JLUDWIG

Alt. Sort Table: Fiscal Year: 2016 Period From: 1 To: 9

Account Description	2013 Actual	2014 Actual	Original 2015 Budget	Adjusted 2015 Budget	2015 Actual Per 1-9	2016 DEPT REQ Stage	2016 COMP MTGS Stage	2016 TENT BUD Stage	2016 PREL BUD Stage
Fund A	GENERAL FUND								,
Type E	Expense								
Dept 8172	SAYVILLE - W R A P								
Group 4	CONTRACTUAL EXPENSE								
CONTRACTUAL EXPENSE	172,003.84	188,273.58	220,350.00	228,626.29	137,370.52	229,550.00	229,050.00	229,050.00	229,050.00
Total Dept 8172									
SAYVILLE - W R A P									
	1,461,797.45	1,413,502.12	1,529,350.00	1,573,371.49	1,091,352.38	1,581,550.00	1,570,150.00	1,570,150.00	1,570,150.00

Report Date: 10/14/2015

Account Table:
Alt. Sort Table:

TOWN OF ISLIP Budget Preparation Publication

BUD4050 1.0 Page 137 of 314 Prepared By: JLUDWIG

Account Description	2013 Actual	2014 Actual	Original 2015 Budget	Adjusted 2015 Budget	2015 Actual Per 1-9	2016 DEPT REQ Stage	2016 COMP MTGS Stage	2016 TENT BUD Stage	2016 PREL BUD Stage
Fund A Type E Dept 8200 Group 1	GENERAL FUND Expense CLEAN WATER VESSEL PERSONAL SERVICES								
A.8200.19990 PART TIME REGULAR	0.00	135.00	0.00	0.00	189.00	200.00	200.00	200.00	200.00
A.8200.19991 PART TIME SUMMER	3,858.00	2,823.00	6,750.00	6,750.00	3,977.50	6,750.00	7,500.00	7,500.00	12,000.00
Total Group 1 PERSONAL SERVICES									
	3,858.00	2,958.00	6,750.00	6,750.00	4,166.50	6,950.00	7,700.00	7,700.00	12,200.00
Group 4	CONTRACTUAL EXPENSE								
A.8200.41200 GAS & OIL	2,292.50	2,237.65	6,000.00	6,000.00	2,218.78	6,000.00	6,000.00	6,000.00	8,250.00
A.8200.44000 PRINTING	0.00	0.00	250.00	250.00	0.00	250.00	0.00	0.00	0.00
A.8200.44040 PRINTING & ADVERTISING	0.00	0.00	0.00	0.00	0.00	0.00	0.00	0.00	750.00
A.8200.44109 PUMP OUT BOAT MAINT	2,787.10	9,571.35	5,500.00	6,217.90	1,625.37	5,500.00	5,500.00	5,500.00	7,000.00
A.8200.44120 EQUIPMENT REPAIR	1,541.98	841.14	1,500.00	1,500.00	0.00	1,500.00	1,500.00	1,500.00	1,500.00
A.8200.45000 OUTSIDE PROFESSIONAL	0.00	0.00	1,000.00	1,000.00	0.00	1,000.00	1,000.00	1,000.00	1,000.00
A.8200.46900 MISCELLANEOUS & TRAVEL	0.00	2,825.00	200.00	1,179.45	1,004.09	1,000.00	0.00	0.00	0.00
Total Group 4 CONTRACTUAL EXPENSE									
	6,621.58	15,475.14	14,450.00	16,147.35	4,848.24	15,250.00	14,000.00	14,000.00	18,500.00
Total Dept 8200 CLEAN WATER VESSEL									
OLLAN WATER VESSEL	10,479.58	18,433.14	21,200.00	22,897.35	9,014.74	22,200.00	21,700.00	21,700.00	30,700.00

Report Date: 10/14/2015

Account Table:
Alt. Sort Table:

TOWN OF ISLIP Budget Preparation Publication

BUD4050 1.0 Page 138 of 314 Prepared By: JLUDWIG

Account Description	2013 Actual	2014 Actual	Original 2015 Budget	Adjusted 2015 Budget	2015 Actual Per 1-9	2016 DEPT REQ Stage	2016 COMP MTGS Stage	2016 TENT BUD Stage	2016 PREL BUD Stage
Fund A Type E Dept 9010 Group 8	GENERAL FUND Expense EMPLOYEE BENEFITS EMPLOYEE BENEFITS								
A.9010.80010 STATE RETIREMENT A.9010.80020 SOCIAL SEC TAX	3,975,086.52 2,244,493.79	4,160,799.35 2,321,788.03	5,126,722.00 2,708,044.00	5,126,722.00 2,708,044.00	1,015,917.91	5,250,000.00	5,550,000.00 2,765,000.00	5,550,000.00	5,550,000.00 2,765,000.00
A.9010.80030 UNIFORM ALLOWANCE A.9010.80040	13,875.00	14,175.00	23,400.00	23,400.00	8,436.00	0.00	0.00	0.00	0.00
HOSP & MEDICAL INSURANCE A.9010.80050 WELFARE PAYMENTS	13,483,593.16 211,907.83	13,731,835.69 320,589.98	16,045,000.00 333,350.00	16,045,000.00 333,350.00	10,530,928.28 231,556.95	15,200,000.00 342,000.00	15,672,000.00 342,000.00	15,672,000.00 342,000.00	15,672,000.00 342,000.00
A.9010.80060 UNEMPLOYMENT INSURANCE Total Group 8	495,068.42	159,468.85	500,000.00	500,000.00	68,624.94	500,000.00	500,000.00	500,000.00	500,000.00
EMPLOYEE BENEFITS	20,424,024.72	20,708,656.90	24,736,516.00	24,736,516.00	13,643,116.44	24,252,000.00	24,829,000.00	24,829,000.00	24,829,000.00
Total Dept 9010 EMPLOYEE BENEFITS	20,424,024.72	20,708,656.90	24,736,516.00	24,736,516.00	13,643,116.44	24,252,000.00	24,829,000.00	24,829,000.00	24,829,000.00

Report Date: 10/14/2015

Account Table:

TOWN OF ISLIP
Budget Preparation Publication

BUD4050 1.0 Page 139 of 314 Prepared By: JLUDWIG

Alt. Sort Table:

Account Description	2013 Actual	2014 Actual	Original 2015 Budget	Adjusted 2015 Budget	2015 Actual Per 1-9	2016 DEPT REQ Stage	2016 COMP MTGS Stage	2016 TENT BUD Stage	2016 PREL BUD Stage
Fund A Type E Dept 9089 Group 1	GENERAL FUND Expense OTHER EMPLOYEE BENEFITS PERSONAL SERVICES								
A.9089.19001 OTHER EMPLOYEE BENEFITS Total Group 1	0.00	0.00	650,000.00	457,965.03	0.00	750,000.00	750,000.00	750,000.00	750,000.00
PERSONAL SERVICES	0.00	0.00	650,000.00	457,965.03	0.00	750,000.00	750,000.00	750,000.00	750,000.00
Total Dept 9089 OTHER EMPLOYEE BENEFITS		0.00	650,000.00	457,965.03	0.00	750,000.00	750,000.00	750,000.00	750,000.00

Report Date: 10/14/2015

Account Table:

TOWN OF ISLIP
Budget Preparation Publication

Page 140 of 314

BUD4050 1.0

Prepared By: JLUDWIG

Alt. Sort Table:	Fiscal Year: 2016 Period From: 1 To: 9
7 11.1 0011 1 11.0101	1 10001 1001. 2010 1 01100 1 10111. 1 10. 0

Account Description	2013 Actual	2014 Actual	Original 2015 Budget	Adjusted 2015 Budget	2015 Actual Per 1-9	2016 DEPT REQ Stage	2016 COMP MTGS Stage	2016 TENT BUD Stage	2016 PREL BUD Stage
Fund A Type E Dept 9510 Group 9	GENERAL FUND Expense INTERFUND TRANSFERS TRANSFERS								
A.9510.90013 TRANSFER TO HIGHWAY	18,824.80	0.00	0.00	0.00	0.00	0.00	0.00	0.00	0.00
A.9510.90015 TRANSFER TO CAPITAL	278,848.00	315,446.26	0.00	0.00	0.00	0.00	0.00	0.00	0.00
A.9510.90100 TRANS TO WORK/COMP - CS	02 1,590,687.75	1,345,849.20	2,408,283.00	2,408,283.00	1,204,141.50	2,109,495.00	2,109,495.00	2,109,495.00	2,109,495.00
A.9510.90150 TRANS TO SELF INS CS01	526,607.00	1,532,382.00	1,694,636.00	1,694,636.00	847,318.00	1,567,482.00	1,567,482.00	1,567,482.00	1,567,482.00
Total Group 9 TRANSFERS									
	2,414,967.55	3,193,677.46	4,102,919.00	4,102,919.00	2,051,459.50	3,676,977.00	3,676,977.00	3,676,977.00	3,676,977.00
Total Dept 9510 INTERFUND TRANSFERS									
	2,414,967.55	3,193,677.46	4,102,919.00	4,102,919.00	2,051,459.50	3,676,977.00	3,676,977.00	3,676,977.00	3,676,977.00

Report Date: 10/14/2015

Account Table:

TOWN OF ISLIP Budget Preparation Publication

BUD4050 1.0 Page 141 of 314 Prepared By: JLUDWIG

Alt. Sort Table:

Account Description	2013 Actual	2014 Actual	Original 2015 Budget	Adjusted 2015 Budget	2015 Actual Per 1-9	2016 DEPT REQ Stage	2016 COMP MTGS Stage	2016 TENT BUD Stage	2016 PREL BUD Stage
Fund A Type E Dept 9730 Group 6	GENERAL FUND Expense DEBT SERVICE PRINCIPAL ON INDEBTEDNE	ss							
A.9730.60010 SERIAL BONDS - PRINCIPAL	7,524,357.64	8,650,219.66	9,566,865.00	9,566,865.00	8,034,008.69	9,563,913.00	9,981,913.00	9,981,913.00	9,981,913.00
Total Group 6 PRINCIPAL ON INDEBTEDNES	ss								
	7,524,357.64	8,650,219.66	9,566,865.00	9,566,865.00	8,034,008.69	9,563,913.00	9,981,913.00	9,981,913.00	9,981,913.00
Group 7	INTEREST ON INDEBTEDNES	s							
A.9730.70010 SERIAL BONDS INTEREST	2,369,130.67	2,352,262.04	2,305,950.00	2,305,950.00	1,477,166.51	1,874,791.00	2,050,000.00	2,050,000.00	2,050,000.00
A.9730.70030 BAN INTEREST	5,505.00	5,516.67	60,000.00	60,000.00	0.00	50,000.00	50,000.00	50,000.00	50,000.00
Total Group 7 INTEREST ON INDEBTEDNES	s								
	2,374,635.67	2,357,778.71	2,365,950.00	2,365,950.00	1,477,166.51	1,924,791.00	2,100,000.00	2,100,000.00	2,100,000.00
Total Dept 9730 DEBT SERVICE									
	9,898,993.31	11,007,998.37	11,932,815.00	11,932,815.00	9,511,175.20	11,488,704.00	12,081,913.00	12,081,913.00	12,081,913.00

Report Date: 10/14/2015

Account Table:

TOWN OF ISLIP
Budget Preparation Publication

BUD4050 1.0 Page 142 of 314 Prepared By: JLUDWIG

Alt. Sort Table:

Account Description	2013 Actual	2014 Actual	Original 2015 Budget	Adjusted 2015 Budget	2015 Actual Per 1-9	2016 DEPT REQ Stage	2016 COMP MTGS Stage	2016 TENT BUD Stage	2016 PREL BUD Stage
Fund A Type E Dept 9780 Group 6	GENERAL FUND Expense OTHER DEBT SERVICE PRINCIPAL ON INDEBTEDNESS	:							
A.9780.60040 NYPA PRINCIPAL	0.00	121,908.60	183,600.00	183,600.00	103,852.02	145,000.00	145,000.00	145,000.00	145,000.00
Total Group 6 PRINCIPAL ON INDEBTEDNE		121,908.60	183,600.00	183,600.00	103,852.02	145,000.00	145,000.00	145,000.00	145,000.00
Group 7	INTEREST ON INDEBTEDNESS	,	,	ŕ	,	,	,	ŕ	,
A.9780.70040 NYPA INTEREST PAYMENT	0.00	10,594.92	16,400.00	16,400.00	5,065.89	10,000.00	10,000.00	10,000.00	10,000.00
Total Group 7 INTEREST ON INDEBTEDNES									
	0.00	10,594.92	16,400.00	16,400.00	5,065.89	10,000.00	10,000.00	10,000.00	10,000.00
Total Dept 9780 OTHER DEBT SERVICE		422 502 52	200 000 00	200,000,00	109 047 04	455 000 00	455 000 00	455 000 00	455 000 00
	0.00	132,503.52	200,000.00	200,000.00	108,917.91	155,000.00	155,000.00	155,000.00	155,000.00

Report Date: 10/14/2015

Account Table: 10/14/2015

Alt. Sort Table:

TOWN OF ISLIP Budget Preparation Publication

BUD4050 1.0 Page 143 of 314 Prepared By: JLUDWIG

Account Description	2013 Actua		Original 2015 Budget	Adjusted 2015 Budget	2015 Actual Per 1-9	2016 DEPT REQ Stage	2016 COMP MTGS Stage	2016 TENT BUD Stage	2016 PREL BUD Stage
Type E Dept 9785	GENERAL FUND Expense INSTALLMENT PURCHASE D PRINCIPAL ON INDEBTEDNE								
A.9785.60010 INSTALLMENT DEBT - PRINCIP	AL 0.00	138,585.24	170,829.00	176,239.40	176,238.36	181,860.00	181,860.00	181,860.00	181,860.00
Total Group 6 PRINCIPAL ON INDEBTEDNES	s								
	0.00	138,585.24	170,829.00	176,239.40	176,238.36	181,860.00	181,860.00	181,860.00	181,860.00
Group 7	INTEREST ON INDEBTEDNE	SS							
A.9785.70010 INSTALLMENT PURCHASE DEE INTEREST	BT - 0.00	29,246.72	29,247.00	23,836.60	23,836.60	18,216.00	18,216.00	18,216.00	18,216.00
Total Group 7 INTEREST ON INDEBTEDNESS									
	0.00	29,246.72	29,247.00	23,836.60	23,836.60	18,216.00	18,216.00	18,216.00	18,216.00
Total Dept 9785 INSTALLMENT PURCHASE DE	вт								
	0.00	167,831.96	200,076.00	200,076.00	200,074.96	200,076.00	200,076.00	200,076.00	200,076.00
Total Type E Expense									
	76,448,445.00	80,322,545.09	91,052,683.00	92,027,108.40	58,154,940.78	94,398,158.00	91,305,957.00	91,314,957.00	91,197,957.00
Total Fund A GENERAL FUND									
	(1,492,791.72)	(3,162,196.77)	0.00	609,385.40	(14,611,338.16)	0.00	0.00	0.00	0.00

Report Date: 10/14/2015

Account Table:
Alt. Sort Table:

TOWN OF ISLIP Budget Preparation Publication

Page 144 of 314
Prepared By: JLUDWIG

BUD4050 1.0

Account Description	2013 Actual	2014 Actual	Original 2015 Budget	Adjusted 2015 Budget	2015 Actual Per 1-9	2016 DEPT REQ Stage	2016 COMP MTGS Stage	2016 TENT BUD Stage	2016 PREL BUD Stage
Fund B TOWN OUTS		7101441	Daugot				- Ciago	- Ciago	Otago
Type R Revenue									
Group									
B.0000.01001.06 REAL ESTATE TAXES.REAL ESTATE TAXES	0.00	0.00	0.00	0.00	0.00	1,407,062.00	1,935,810.00	1,935,810.00	1,935,810.00
B.0000.01002.09 APPRO F BAL.GENERAL	0.00	0.00	3,516,530.00	3,516,530.00	0.00	0.00	25,000.00	25,000.00	25,000.00
B.0000.01230.05 COPIES/FOIL/ZONING BOOKS/	12,000.00	0.00	1,500.00	1,500.00	825.00	1,500.00	1,500.00	1,500.00	1,500.00
B.0000.01231.05 CASH BOND APPLICATION FEE.PLANNING	3,800.00	3,000.00	3,500.00	3,500.00	2,000.00	3,500.00	3,500.00	3,500.00	3,500.00
B.0000.01560.05 BLDG. & ENG. PERMITS & FEES.PLANNING	4,111,705.03	4,217,886.13	6,025,000.00	6,025,000.00	3,444,685.41	5,000,000.00	9,000,000.00	9,000,000.00	9,000,000.00
B.0000.01561.05 DEWATERING.PLANNING	1,100.00	1,025.00	1,500.00	1,500.00	1,025.00	1,500.00	1,500.00	1,500.00	1,500.00
B.0000.01565.05 DUPLICATE C/O.PLANNING	308,077.75	296,131.25	300,000.00	300,000.00	240,466.75	300,000.00	300,000.00	300,000.00	300,000.00
B.0000.01570.05 ENVIR.ASSESSMENT FEES.PLANNING	30,747.00	26,650.00	22,000.00	22,000.00	26,075.00	25,000.00	25,000.00	25,000.00	25,000.00
B.0000.01601.11 REGISTRAR'S FEES.TOWN CLERK FEES	283,491.00	268,432.00	280,000.00	280,000.00	222,891.00	300,000.00	300,000.00	300,000.00	300,000.00
B.0000.02110.05 ZONING/BD.OF APPEAL FEES.PLANNING	338,644.25	378,068.25	300,000.00	300,000.00	269,579.50	30,000.00	325,000.00	325,000.00	325,000.00
B.0000.02111.05 ACCESSORY APT APPLIC FEE'S.PLANNING	59,400.00	73,210.00	55,000.00	55,000.00	43,200.00	55,000.00	60,000.00	60,000.00	60,000.00
B.0000.02115.05 PLANNING BD. FEES.PLANNING	24,194.75	17,874.00	10,000.00	10,000.00	20,860.00	20,000.00	20,000.00	20,000.00	20,000.00
B.0000.02401.09 INTEREST EARNINGS.GENERAL	26,432.62	21,426.15	17,000.00	17,000.00	10,022.35	12,300.00	12,300.00	12,300.00	12,300.00
B.0000.02460.10 PARKING VIOLATION FEES.PUBLIC SAFETY ENFORCEMENT	1,373,128.05	1,524,067.31	3,000,000.00	3,000,000.00	819,445.00	3,000,000.00	3,000,000.00	3,000,000.00	3,000,000.00
B.0000.02682.09 HEALTH INSURANCE EMPLOYEE CONTRIBUTION.GENERAL	7,779.79	16,282.12	15,000.00	15,000.00	18,066.61	23,000.00	23,000.00	23,000.00	23,000.00
B.0000.02690.05 DEMOLITION REIMB.PLANNING B.0000.02701.09	61,748.67	89,750.08	110,000.00	110,000.00	85,006.75	189,393.00	189,393.00	189,393.00	189,393.00
D.0000.02101.00									

Report Date: 10/14/2015

Account Table:

TOWN OF ISLIP Budget Preparation Publication

BUD4050 1.0 Page 145 of 314 Prepared By: JLUDWIG

Alt. Sort Table:

Account Description	2013 Actual	2014 Actual	Original 2015 Budget	Adjusted 2015 Budget	2015 Actual Per 1-9	2016 DEPT REQ Stage	2016 COMP MTGS Stage	2016 TENT BUD Stage	2016 PREL BUD Stage
Fund B TOWN OUT	SIDE VILL.								
Type R Revenue Group									
B.0000.02701.09 REF. PR. YR. APPROGENERAL	3,998.30	0.00	0.00	0.00	11,734.41	0.00	0.00	0.00	0.00
B.0000.02770.05 ENGINEERING INSPEC. FEES.PLANNING	56,560.00	27,346.00	30,000.00	30,000.00	21,043.00	30,000.00	30,000.00	30,000.00	30,000.00
B.0000.02770.09 MISCELLANEOUS INCOME.GENERAL	3,038.41	99,354.09	0.00	0.00	10,498.03	0.00	0.00	0.00	0.00
B.0000.02771.05 STREET SIGNS.PLANNING	0.00	0.00	250.00	250.00	0.00	250.00	250.00	250.00	250.00
B.0000.03001.09 PER CAPITA AID.GENERAL	1,797,900.00	1,797,900.00	1,797,000.00	1,797,000.00	1,797,900.00	1,797,000.00	1,797,900.00	1,797,900.00	1,797,900.00
B.0000.05032.09 TRANSFER FROM CAPITAL.GENERAL	38,835.00	31,125.00	0.00	0.00	29,910.00	0.00	0.00	0.00	0.00
Total Group									
	(8,542,580.62)	(8,889,527.38)	(15,484,280.00)	(15,484,280.00)	(7,075,233.81)	(12,195,505.00)	(17,050,153.00)	(17,050,153.00)	(17,050,153.00)
Total Dept 0000									
	(8,542,580.62)	(8,889,527.38)	(15,484,280.00)	(15,484,280.00)	(7,075,233.81)	(12,195,505.00)	(17,050,153.00)	(17,050,153.00)	(17,050,153.00)
Total Type R Revenue									
	(8,542,580.62)	(8,889,527.38)	(15,484,280.00)	(15,484,280.00)	(7,075,233.81)	(12,195,505.00)	(17,050,153.00)	(17,050,153.00)	(17,050,153.00)

Report Date: 10/14/2015

Account Table:

TOWN OF ISLIP Budget Preparation Publication

BUD4050 1.0 Page 146 of 314 Prepared By: JLUDWIG

Alt. Sort Table:

Account Description	2013 Actual	2014 Actual	Original 2015 Budget	Adjusted 2015 Budget	2015 Actual Per 1-9	2016 DEPT REQ Stage	2016 COMP MTGS Stage	2016 TENT BUD Stage	2016 PREL BUD Stage
Fund B Type E Dept 1130 Group 1	TOWN OUTSIDE VILL. Expense PARKING VIOLATION BUREAU PERSONAL SERVICES		·	•		·	•	•	
B.1130.11295 CASHIER	17,307.67	35,254.46	39,700.00	39,700.00	28,845.31	43,400.00	43,400.00	43,400.00	43,400.00
B.1130.11940 NEIGHBORHOOD AIDE	50,148.17	51,342.92	50,400.00	50,400.00	37,704.74	52,500.00	52,500.00	52,500.00	52,500.00
B.1130.15270 CODE ENFORCEMENT OFFIC		0.00	120,000.00	120,000.00	0.00	123,600.00	20,600.00	20,600.00	20,600.00
B.1130.15502 HARBORMASTER CHIEF IV	0.00	0.00	11,100.00	11,100.00	0.00	11,100.00	5,550.00	5,550.00	5,550.00
B.1130.15766 PARK RANGER I	103,438.00	112,468.00	251,454.00	251,454.00	0.00	206,529.00	83,624.00	83,624.00	83,624.00
B.1130.15769 PARK RANGER II	12,432.00	37,620.00	51,076.00	51,076.00	0.00	91,332.00	53,823.00	53,823.00	53,823.00
B.1130.15770 PARK RANGER III	9,069.20	13,354.00	14,619.00	14,619.00	0.00	40,514.00	15,211.00	15,211.00	15,211.00
B.1130.19650 OVERTIME	5,090.42	5,842.50	7,000.00	7,000.00	2,265.64	4,000.00	4,000.00	4,000.00	4,000.00
B.1130.19990 PART TIME REGULAR	7,380.00	14,263.50	17,000.00	17,000.00	4,916.00	17,000.00	17,000.00	17,000.00	17,000.00
B.1130.19991 PART TIME SUMMER	4,008.00	33,965.00	59,276.00	59,276.00	2,136.00	59,276.00	10,000.00	10,000.00	10,000.00
B.1130.19994 PART TIME SEASONAL	0.00	0.00	135,000.00	135,000.00	22,830.50	135,000.00	135,000.00	135,000.00	135,000.00
Total Group 1 PERSONAL SERVICES									
	208,873.46	304,110.38	756,625.00	756,625.00	98,698.19	784,251.00	440,708.00	440,708.00	440,708.00
Group 2	EQUIPMENT & CAPITAL OUTLA	Υ							
B.1130.22100 FURNITURE & FIXTURES	0.00	0.00	10,000.00	10,000.00	0.00	0.00	0.00	0.00	0.00
Total Group 2 EQUIPMENT & CAPITAL OUT	LAY								
	0.00	0.00	10,000.00	10,000.00	0.00	0.00	0.00	0.00	0.00
Group 4	CONTRACTUAL EXPENSE								
B.1130.41000 OFFICE SUPPLIES	1,314.79	1,164.04	1,200.00	1,200.00	244.04	750.00	750.00	750.00	750.00

Report Date: 10/14/2015

Account Table:
Alt. Sort Table:

TOWN OF ISLIP
Budget Preparation Publication

BUD4050 1.0 Page 147 of 314 Prepared By: JLUDWIG

Account Description		2013 Actual	2014 Actual	Original 2015 Budget	Adjusted 2015 Budget	2015 Actual Per 1-9	2016 DEPT REQ Stage	2016 COMP MTGS Stage	2016 TENT BUD Stage	2016 PREL BUD Stage
Fund B Type E Dept 1130 Group 4		SIDE VILL. OLATION BUREAU JAL EXPENSE								
B.1130.42101 TELEPHONES-PARKING VIOL	ATIONS	4,271.72	0.00	0.00	0.00	0.00	0.00	0.00	0.00	0.00
B.1130.44000 PRINTING		7,299.51	9,380.94	15,000.00	15,000.00	2,682.62	10,000.00	10,000.00	10,000.00	10,000.00
B.1130.45000 OUTSIDE PROFESSIONAL		247,112.40	265,037.50	550,000.00	550,000.00	117,935.10	550,000.00	300,000.00	300,000.00	300,000.00
B.1130.46900 MISCELLANEOUS & TRAVEL		122.00	146.00	500.00	500.00	100.00	500.00	500.00	500.00	500.00
Total Group 4 CONTRACTUAL EXPENSE										
		260,120.42	275,728.48	566,700.00	566,700.00	120,961.76	561,250.00	311,250.00	311,250.00	311,250.00
Total Dept 1130 PARKING VIOLATION BUREA	ıU									
		468,993.88	579,838.86	1,333,325.00	1,333,325.00	219,659.95	1,345,501.00	751,958.00	751,958.00	751,958.00

Report Date: 10/14/2015

Account Table:
Alt. Sort Table:

TOWN OF ISLIP Budget Preparation Publication

BUD4050 1.0 Page 148 of 314 Prepared By: JLUDWIG

Account Description	2013 Actual	2014 Actual	Original 2015 Budget	Adjusted 2015 Budget	2015 Actual Per 1-9	2016 DEPT REQ Stage	2016 COMP MTGS Stage	2016 TENT BUD Stage	2016 PREL BUD Stage
Fund B Type E Dept 1491 Group 1	TOWN OUTSIDE VILL. Expense ENGINEERING DEPARTMENT PERSONAL SERVICES								
B.1491.10408 TOWN ENGINEER	80,307.68	80,307.68	80,000.00	101,032.69	68,032.44	96,000.00	80,000.00	80,000.00	80,000.00
B.1491.10460 ASSISTANT TOWN ENGINEER	0.00	0.00	0.00	0.00	0.00	0.00	30,000.00	30,000.00	30,000.00
B.1491.10480 SENIOR SITE PLAN REVIEWER	R 75,288.45	75,288.46	75,000.00	75,000.00	53,942.01	75,000.00	75,000.00	75,000.00	75,000.00
B.1491.11000 ACCOUNT CLERK	0.00	0.00	0.00	15,000.00	2,015.70	0.00	36,700.00	36,700.00	36,700.00
B.1491.11005 ACCOUNT CLERK-TYPIST	18,543.37	45,072.33	44,300.00	44,300.00	33,099.00	46,100.00	46,100.00	46,100.00	46,100.00
B.1491.11040 ADMINISTRATIVE ASSISTANT	31,029.18	0.00	0.00	0.00	0.00	0.00	0.00	0.00	0.00
B.1491.11140 ASSISTANT CIVIL ENGINEER	0.00	0.00	0.00	0.00	0.00	57,100.00	0.00	0.00	0.00
B.1491.11360 CLERK TYPIST	36,298.91	35,322.60	35,800.00	35,800.00	26,774.65	37,300.00	37,300.00	37,300.00	37,300.00
B.1491.11640 ENGINEERING AIDE	0.00	0.00	0.00	0.00	0.00	71,400.00	17,850.00	17,850.00	17,850.00
B.1491.11660 ENGINEERING INSPECTOR	47,194.17	54,607.15	78,700.00	79,748.19	26,295.37	194,300.00	98,100.00	98,100.00	98,100.00
B.1491.12120 PRINCIPAL CLERK	94,612.58	55,714.87	54,700.00	54,700.00	40,915.58	56,900.00	56,900.00	56,900.00	56,900.00
B.1491.12640 SENIOR CLERK	5,851.30	0.00	0.00	0.00	0.00	0.00	0.00	0.00	0.00
B.1491.12660 SENIOR CLERK TYPIST	7,199.08	27,293.08	42,900.00	42,900.00	16,758.88	46,100.00	46,100.00	46,100.00	46,100.00
B.1491.12720 SENIOR ENGINEERING AIDE	54,417.26	55,714.87	54,700.00	54,700.00	40,915.59	56,900.00	56,900.00	56,900.00	56,900.00
B.1491.12740 SENIOR ENGINEERING INSPE	CTOR 0.00	0.00	0.00	0.00	0.00	40,500.00	0.00	0.00	0.00
B.1491.12906 SITE PLAN REVIEWER	0.00	51,598.65	70,000.00	70,000.00	52,361.87	133,600.00	105,050.00	105,050.00	105,050.00
B.1491.12907 ASSISTANT SITE PLAN REVIEW	WER 61,980.01	15,408.94	45,000.00	45,000.00	20,667.92	92,700.00	70,100.00	70,100.00	70,100.00
B.1491.19650 OVERTIME	17.91	564.63	800.00	800.00	241.91	800.00	800.00	800.00	800.00

Report Date: 10/14/2015

Account Table:
Alt. Sort Table:

TOWN OF ISLIP Budget Preparation Publication

BUD4050 1.0 Page 149 of 314 Prepared By: JLUDWIG

Account Description	2013 Actual	2014 Actual	Original 2015 Budget	Adjusted 2015 Budget	2015 Actual Per 1-9	2016 DEPT REQ Stage	2016 COMP MTGS Stage	2016 TENT BUD Stage	2016 PREL BUD Stage
Fund B Type E Dept 1491 Group 1	TOWN OUTSIDE VILL. Expense ENGINEERING DEPARTMENT PERSONAL SERVICES								-
B.1491.19655 OUT OF CLASSIFICATION	10.92	0.00	0.00	0.00	0.00	0.00	0.00	0.00	0.00
B.1491.19990 PART TIME REGULAR	6,563.55	3,987.48	0.00	0.00	0.00	0.00	0.00	0.00	0.00
B.1491.19991 PART TIME SUMMER	4,224.36	1,470.00	3,750.00	3,750.00	0.00	3,750.00	0.00	0.00	0.00
Total Group 1 PERSONAL SERVICES									
	523,538.73	502,350.74	585,650.00	622,730.88	382,020.92	1,008,450.00	756,900.00	756,900.00	756,900.00
Group 2	EQUIPMENT & CAPITAL OUTLA	·Υ							
B.1491.22100 FURNITURE & FIXTURES	0.00	0.00	0.00	0.00	0.00	15,000.00	15,000.00	15,000.00	15,000.00
B.1491.22500 OTHER EQUIPMENT	0.00	0.00	19,000.00	21,000.00	18,800.00	25,000.00	0.00	0.00	0.00
Total Group 2 EQUIPMENT & CAPITAL OUTL	AY								
	0.00	0.00	19,000.00	21,000.00	18,800.00	40,000.00	15,000.00	15,000.00	15,000.00
Group 4	CONTRACTUAL EXPENSE								
B.1491.41000 OFFICE SUPPLIES	2,058.25	2,677.20	2,500.00	4,500.00	1,764.80	2,500.00	2,500.00	2,500.00	2,500.00
B.1491.41030 DRAFTING SUPPLIES	369.86	0.00	1,000.00	1,000.00	395.00	1,000.00	500.00	500.00	500.00
B.1491.44000 PRINTING	260.00	221.70	300.00	307.74	257.75	300.00	300.00	300.00	300.00
B.1491.44100 OFFICE EQUIPMENT - REPAIR	0.00	0.00	500.00	500.00	0.00	500.00	500.00	500.00	500.00
B.1491.45000 OUTSIDE PROFESSIONAL	0.00	199,243.05	5,000.00	0.00	0.00	75,000.00	0.00	0.00	0.00
B.1491.45350 EDUCATION & SEMINARS	200.00	0.00	2,000.00	2,000.00	500.00	2,000.00	2,000.00	2,000.00	2,000.00
B.1491.46900 MISCELLANEOUS & TRAVEL	946.13	777.98	500.00	1,492.26	346.90	2,000.00	2,000.00	2,000.00	2,000.00
Total Group 4									

Report Date: 10/14/2015

Account Table:
Alt. Sort Table:

TOWN OF ISLIP
Budget Preparation Publication

BUD4050 1.0 Page 150 of 314 Prepared By: JLUDWIG

Account Description	2013 Actual	2014 Actual	Original 2015 Budget	Adjusted 2015 Budget	2015 Actual Per 1-9	2016 DEPT REQ Stage	2016 COMP MTGS Stage	2016 TENT BUD Stage	2016 PREL BUD Stage
Fund B	TOWN OUTSIDE VILL.								
Type E	Expense								
Dept 1491	ENGINEERING DEPARTMENT								
Group 4	CONTRACTUAL EXPENSE								
CONTRACTUAL EXPENSE	3,834.24	202,919.93	11,800.00	9,800.00	3,264.45	83,300.00	7,800.00	7,800.00	7,800.00
Total Dept 1491									
ENGINEERING DEPARTMEN	Т								
	527,372.97	705,270.67	616,450.00	653,530.88	404,085.37	1,131,750.00	779,700.00	779,700.00	779,700.00

Report Date: 10/14/2015

Account Table:
Alt. Sort Table:

TOWN OF ISLIP Budget Preparation Publication

BUD4050 1.0 Page 151 of 314 Prepared By: JLUDWIG

Account Description	2013 Actual	2014 Actual	Original 2015 Budget	Adjusted 2015 Budget	2015 Actual Per 1-9	2016 DEPT REQ Stage	2016 COMP MTGS Stage	2016 TENT BUD Stage	2016 PREL BUD Stage
Fund B Type E	TOWN OUTSIDE VILL. Expense								
Dept 1980 Group 4	MTA PAYROLL TAX CONTRACTUAL EXPENSE								
B.1980.41234 MTA PAYROLL TAX	13,838.03	13,615.31	18,497.00	18,497.00	9,952.01	0.00	18,000.00	18,000.00	18,000.00
Total Group 4 CONTRACTUAL EXPENSE	13,838.03	13,615.31	18,497.00	18,497.00	9,952.01	0.00	18,000.00	18,000.00	18,000.00
Total Dept 1980 MTA PAYROLL TAX				· 					,
	13,838.03	13,615.31	18,497.00	18,497.00	9,952.01	0.00	18,000.00	18,000.00	18,000.00

Report Date: 10/14/2015

Account Table:
Alt. Sort Table:

TOWN OF ISLIP Budget Preparation Publication

BUD4050 1.0 Page 152 of 314 Prepared By: JLUDWIG

Account Description	2013 Actual	2014 Actual	Original 2015 Budget	Adjusted 2015 Budget	2015 Actual Per 1-9	2016 DEPT REQ Stage	2016 COMP MTGS Stage	2016 TENT BUD Stage	2016 PREL BUD Stage
Fund B	TOWN OUTSIDE VILL.								
Type E	Expense								
Dept 3620	BUILDING DEPARTMENT								
Group 1	PERSONAL SERVICES								
B.3620.10316 BLDG DIRECTOR/CHIEF BUILD INSPECTOR	DING 79,569.13	80,307.69	80,000.00	80,000.00	57,538.01	96,000.00	80,000.00	80,000.00	80,000.00
B.3620.11000 ACCOUNT CLERK	46,113.13	77,662.32	77,900.00	77,900.00	56,212.33	82,800.00	62,750.00	62,750.00	62,750.00
B.3620.11005 ACCOUNT CLERK-TYPIST	76,733.20	178,424.44	212,200.00	213,988.82	134,814.95	189,300.00	189,300.00	189,300.00	189,300.00
B.3620.11033 BUILDING PERMITS EXAMINE	R 37,927.17	0.00	0.00	0.00	0.00	0.00	0.00	0.00	0.00
B.3620.11040 ADMINISTRATIVE ASSISTANT	89,025.74	0.00	0.00	0.00	0.00	0.00	0.00	0.00	0.00
B.3620.11260 BUILDING INSPECTOR	224,108.13	234,938.31	282,200.00	282,200.00	195,635.82	387,200.00	319,400.00	319,400.00	319,400.00
B.3620.11280 BUILDING PLAN EXAMINER	264,151.61	236,904.89	396,100.00	384,100.00	217,316.38	510,600.00	360,600.00	360,600.00	360,600.00
B.3620.11300 CLERK	35,610.86	36,461.87	35,800.00	35,800.00	26,774.66	37,300.00	37,300.00	37,300.00	37,300.00
B.3620.11360 CLERK TYPIST	113,073.19	67,587.07	67,900.00	67,900.00	54,065.40	144,700.00	132,900.00	132,900.00	132,900.00
B.3620.11940 NEIGHBORHOOD AIDE	50,148.20	51,342.97	50,400.00	50,400.00	37,704.80	52,500.00	52,500.00	52,500.00	52,500.00
B.3620.12060 PLUMBING INSPECTOR	37,294.45	43,627.98	45,000.00	45,000.00	33,641.30	89,700.00	69,450.00	69,450.00	69,450.00
B.3620.12120 PRINCIPAL CLERK	108,746.03	111,429.73	109,400.00	109,400.00	81,831.19	113,800.00	113,800.00	113,800.00	113,800.00
B.3620.12540 SENIOR BUILDING INSPECTO	R 68,755.53	68,964.55	71,000.00	71,000.00	53,087.43	73,900.00	73,900.00	73,900.00	73,900.00
B.3620.12660 SENIOR CLERK TYPIST	142,755.18	110,886.78	116,800.00	116,800.00	79,824.35	160,500.00	127,200.00	127,200.00	127,200.00
B.3620.12785 SENIOR PLUMBING INSPECTO	DR 61,980.00	63,457.20	62,300.00	62,300.00	46,600.40	64,800.00	64,800.00	64,800.00	64,800.00
B.3620.12900 SENIOR ZONING INSPECTOR	61,980.02	63,457.27	62,300.00	62,300.00	46,600.40	64,800.00	64,800.00	64,800.00	64,800.00
B.3620.13060 ZONING INSPECTOR	59,428.79	48,102.40	49,600.00	49,600.00	37,089.51	94,700.00	74,450.00	74,450.00	74,450.00
B.3620.19650									

Report Date: 10/14/2015

Account Table:

TOWN OF ISLIP Budget Preparation Publication

BUD4050 1.0 Page 153 of 314 Prepared By: JLUDWIG

Alt. Sort Table:

Alt. Soft Table.			1 10001 1 001. 201	o Fellou Floili. I	10.0				
Account Description	2013 Actual	2014 Actual	Original 2015 Budget	Adjusted 2015 Budget	2015 Actual Per 1-9	2016 DEPT REQ Stage	2016 COMP MTGS Stage	2016 TENT BUD Stage	2016 PREL BUD Stage
Fund B Type E Dept 3620 Group 1	TOWN OUTSIDE VILL. Expense BUILDING DEPARTMENT PERSONAL SERVICES								
B.3620.19650 OVERTIME	25,632.95	42,980.41	35,000.00	73,000.00	43,883.49	35,000.00	35,000.00	35,000.00	35,000.00
B.3620.19990 PART TIME REGULAR	28,025.49	16,608.75	30,000.00	15,000.00	7,245.00	0.00	9,000.00	9,000.00	9,000.00
B.3620.19991 PART TIME SUMMER	7,238.19	6,158.25	18,000.00	7,000.00	4,709.25	18,000.00	8,000.00	8,000.00	8,000.00
Total Group 1 PERSONAL SERVICES									
	1,618,296.99	1,539,302.88	1,801,900.00	1,803,688.82	1,214,574.67	2,215,600.00	1,875,150.00	1,875,150.00	1,875,150.00
Group 2	EQUIPMENT & CAPITAL OUTL	.AY							
B.3620.22100 FURNITURE & FIXTURES	0.00	0.00	0.00	1,992.52	1,992.52	15,000.00	15,000.00	15,000.00	15,000.00
Total Group 2 EQUIPMENT & CAPITAL OUT	LAY								
	0.00	0.00	0.00	1,992.52	1,992.52	15,000.00	15,000.00	15,000.00	15,000.00
Group 4	CONTRACTUAL EXPENSE								
B.3620.41000 OFFICE SUPPLIES	7,598.10	7,729.60	10,000.00	11,086.89	4,594.86	25,000.00	10,000.00	10,000.00	10,000.00
B.3620.44020 BOOKS	750.00	750.00	2,000.00	2,000.00	750.00	2,000.00	2,000.00	2,000.00	2,000.00
B.3620.44040 PRINTING & ADVERTISING	1,072.00	2,742.00	2,500.00	2,500.00	1,555.00	2,500.00	2,500.00	2,500.00	2,500.00
B.3620.44850 DEMOLITION COSTS	106,744.69	143,495.99	110,000.00	141,675.29	98,886.29	189,393.00	189,393.00	189,393.00	189,393.00
B.3620.45000 OUTSIDE PROFESSIONAL	1,095.62	10,681.68	20,000.00	20,000.00	0.00	20,000.00	0.00	0.00	0.00
B.3620.45043 INTERFUND EXPENSE	0.00	113,922.22	114,000.00	114,000.00	0.00	115,500.00	115,500.00	115,500.00	115,500.00
B.3620.45350 EDUCATION & SEMINARS	1,350.00	1,480.00	4,000.00	4,000.00	1,040.00	4,000.00	4,000.00	4,000.00	4,000.00
B.3620.46900 MISCELLANEOUS & TRAVEL	637.28	535.52	3,000.00	3,000.00	635.62	3,000.00	3,000.00	3,000.00	3,000.00
Total Group 4									

Report Date: 10/14/2015

Account Table:

Budget Preparation Publication

BUD4050 1.0 Page 154 of 314 Prepared By: JLUDWIG

Alt. Sort Table:

Fiscal Year: 2016 Period From: 1 To: 9

TOWN OF ISLIP

Account Description	2013 Actual	2014 Actual	Original 2015 Budget	Adjusted 2015 Budget	2015 Actual Per 1-9	2016 DEPT REQ Stage	2016 COMP MTGS Stage	2016 TENT BUD Stage	2016 PREL BUD Stage
Fund B	TOWN OUTSIDE VILL.								
Type E	Expense								
Dept 3620	BUILDING DEPARTMENT								
Group 4	CONTRACTUAL EXPENSE								
CONTRACTUAL EXPENSE	119,247.69	281,337.01	265,500.00	298,262.18	107,461.77	361,393.00	326,393.00	326,393.00	326,393.00
Total Dept 3620									
BUILDING DEPARTMENT									
	1,737,544.68	1,820,639.89	2,067,400.00	2,103,943.52	1,324,028.96	2,591,993.00	2,216,543.00	2,216,543.00	2,216,543.00

Report Date: 10/14/2015

Account Table:
Alt. Sort Table:

TOWN OF ISLIP Budget Preparation Publication

BUD4050 1.0 Page 155 of 314

Prepared By: JLUDWIG

Account Description	2013 Actual	2014 Actual	Original 2015 Budget	Adjusted 2015 Budget	2015 Actual Per 1-9	2016 DEPT REQ Stage	2016 COMP MTGS Stage	2016 TENT BUD Stage	2016 PREL BUD Stage
Fund B Type E Dept 4020	TOWN OUTSIDE VILL. Expense REGISTRAR OF VITAL STATIST	ıcs							
Group 1	PERSONAL SERVICES								
B.4020.10155 DEPUTY TOWN CLERK	60,230.76	60,230.76	60,000.00	60,000.00	43,152.12	64,200.00	60,000.00	60,000.00	60,000.00
B.4020.11405 COMMUNITY SERVICE AIDE	52,107.00	42,917.87	42,200.00	42,200.00	31,516.97	43,900.00	43,900.00	43,900.00	43,900.00
B.4020.12660 SENIOR CLERK TYPIST	74,776.29	88,397.42	88,600.00	88,600.00	66,198.00	92,200.00	92,200.00	92,200.00	92,200.00
B.4020.19600 NIGHT DIFFERENTIAL	664.85	781.71	1,000.00	1,000.00	750.05	1,000.00	1,000.00	1,000.00	1,000.00
B.4020.19650 OVERTIME	269.18	491.75	800.00	800.00	0.00	1,000.00	500.00	500.00	500.00
B.4020.19990 PART TIME REGULAR	4,985.00	5,715.00	14,000.00	14,000.00	3,382.00	18,000.00	12,000.00	12,000.00	12,000.00
B.4020.19991 PART TIME SUMMER	2,345.00	2,960.00	3,000.00	3,000.00	4,530.00	3,000.00	3,000.00	3,000.00	3,000.00
Total Group 1 PERSONAL SERVICES			,						·
	195,378.08	201,494.51	209,600.00	209,600.00	149,529.14	223,300.00	212,600.00	212,600.00	212,600.00
Group 2	EQUIPMENT & CAPITAL OUTLA	·Υ							
B.4020.22200 OFFICE EQUIPMENT	2,320.00	864.07	1,000.00	1,000.00	0.00	1,000.00	1,000.00	1,000.00	1,000.00
Total Group 2 EQUIPMENT & CAPITAL OUT	LAY								
	2,320.00	864.07	1,000.00	1,000.00	0.00	1,000.00	1,000.00	1,000.00	1,000.00
Group 4	CONTRACTUAL EXPENSE								
B.4020.41000 OFFICE SUPPLIES	1,775.06	1,431.50	2,000.00	2,000.00	883.18	2,000.00	2,000.00	2,000.00	2,000.00
B.4020.44000 PRINTING	1,759.00	1,733.50	2,000.00	2,000.00	1,312.24	2,000.00	2,000.00	2,000.00	2,000.00
B.4020.45400 SUB-REGISTRAR FEES	74.50	95.50	350.00	350.00	0.00	350.00	200.00	200.00	200.00
B.4020.46900 MISCELLANEOUS & TRAVEL		0.00	250.00	250.00	0.00	0.00	0.00	0.00	0.00
Total Group 4									

Report Date: 10/14/2015

Account Table:

TOWN OF ISLIP Budget Preparation Publication

BUD4050 1.0 Page 156 of 314 Prepared By: JLUDWIG

Alt. Sort Table:

Account	2013	2014	Original 2015	Adjusted 2015	2015 Actual	2016 DEPT REQ	2016 COMP MTGS	2016 TENT BUD	2016 PREL BUD
Description	Actual	Actual	Budget	Budget	Per 1-9	Stage	Stage	Stage	Stage
Fund B	TOWN OUTSIDE VILL.								
Type E	Expense								
Dept 4020	REGISTRAR OF VITAL STATIST	rics							
Group 4	CONTRACTUAL EXPENSE								
CONTRACTUAL EXPENSE	3,828.56	3,260.50	4,600.00	4,600.00	2,195.42	4,350.00	4,200.00	4,200.00	4,200.00
Total Dept 4020									
REGISTRAR OF VITAL STAT	ISTICS								
	201,526.64	205,619.08	215,200.00	215,200.00	151,724.56	228,650.00	217,800.00	217,800.00	217,800.00

Report Date: 10/14/2015

Account Table:
Alt. Sort Table:

TOWN OF ISLIP Budget Preparation Publication

BUD4050 1.0 Page 157 of 314 Prepared By: JLUDWIG

Account Description	2013 Actual	2014 Actual	Original 2015 Budget	Adjusted 2015 Budget	2015 Actual Per 1-9	2016 DEPT REQ Stage	2016 COMP MTGS Stage	2016 TENT BUD Stage	2016 PREL BUD Stage
Fund B Type E Dept 8010 Group 1	TOWN OUTSIDE VILL. Expense BOARD OF APPEALS PERSONAL SERVICES								
B.8010.10311 SECRETARY TO BOARD	65,249.96	65,249.97	65,000.00	65,000.00	46,750.00	78,000.00	65,000.00	65,000.00	65,000.00
B.8010.11300 CLERK	35,610.88	36,461.88	35,800.00	35,800.00	26,774.65	37,300.00	37,300.00	37,300.00	37,300.00
B.8010.11940 NEIGHBORHOOD AIDE	50,148.18	51,342.97	50,400.00	50,400.00	37,704.75	52,500.00	52,500.00	52,500.00	52,500.00
B.8010.12660 SENIOR CLERK TYPIST	36,849.32	39,612.39	40,900.00	40,900.00	30,542.70	44,600.00	44,600.00	44,600.00	44,600.00
B.8010.19650 OVERTIME	7,062.84	7,388.02	7,500.00	7,500.00	5,552.04	7,500.00	7,500.00	7,500.00	7,500.00
B.8010.19930 BOARD CHAIRMAN	18,270.00	18,270.00	18,300.00	18,300.00	13,349.40	18,300.00	18,300.00	18,300.00	18,300.00
B.8010.19935 VICE CHAIRMAN	17,430.00	17,430.00	17,500.00	17,500.00	12,735.70	17,500.00	17,500.00	17,500.00	17,500.00
B.8010.19940 BOARD MEMBER	46,620.00	46,620.00	46,800.00	46,800.00	33,883.92	46,800.00	46,800.00	46,800.00	46,800.00
Total Group 1 PERSONAL SERVICES									
	277,241.18	282,375.23	282,200.00	282,200.00	207,293.16	302,500.00	289,500.00	289,500.00	289,500.00
Group 4	CONTRACTUAL EXPENSE								
B.8010.41000 OFFICE SUPPLIES	829.76	383.67	750.00	750.00	8.99	750.00	750.00	750.00	750.00
B.8010.44000 PRINTING	753.00	1,001.00	1,000.00	1,000.00	816.00	1,150.00	1,150.00	1,150.00	1,150.00
B.8010.44001 LEGAL NOTICES	18,200.91	18,804.77	17,500.00	17,500.00	12,987.08	20,125.00	20,125.00	20,125.00	20,125.00
B.8010.45000 OUTSIDE PROFESSIONAL	0.00	0.00	15,000.00	15,000.00	0.00	15,000.00	0.00	0.00	0.00
B.8010.45200 COURT REPORTING	5,491.10	5,297.37	6,000.00	6,907.00	3,221.75	7,943.00	7,943.00	7,943.00	7,943.00
Total Group 4 CONTRACTUAL EXPENSE									
	25,274.77	25,486.81	40,250.00	41,157.00	17,033.82	44,968.00	29,968.00	29,968.00	29,968.00

Report Date: 10/14/2015

teport Date. 10/14/2015

Account Table:

Alt. Sort Table:

TOWN OF ISLIP Budget Preparation Publication

BUD4050 1.0 Page 158 of 314 Prepared By: JLUDWIG

Account Description	201 Actua		Original 2015 Budget	Adjusted 2015 Budget	2015 Actual Per 1-9	2016 DEPT REQ Stage	2016 COMP MTGS Stage	2016 TENT BUD Stage	2016 PREL BUD Stage
Fund B	TOWN OUTSIDE VILL.								
Type E	Expense								
Dept 8010	BOARD OF APPEALS								
Total									
BOARD OF APPEALS									
	302,515.95	307,862.04	322,450.00	323,357.00	224,326.98	347,468.00	319,468.00	319,468.00	319,468.00

Report Date: 10/14/2015

Account Table:
Alt. Sort Table:

TOWN OF ISLIP Budget Preparation Publication

BUD4050 1.0 Page 159 of 314 Prepared By: JLUDWIG

Account Description		2013 Actual	2014 Actual	Original 2015 Budget	Adjusted 2015 Budget	2015 Actual Per 1-9	2016 DEPT REQ Stage	2016 COMP MTGS Stage	2016 TENT BUD Stage	2016 PREL BUD Stage
Fund B	TOWN OUTS	SIDE VILL.								
Type E	Expense									
Dept 8020		ADMINISTRATION								
Group 1	PERSONAL S	SERVICES								
B.8020.10300 COMMISSIONER PLANNING		182,935.11	101,388.46	101,000.00	101,000.00	72,642.02	121,200.00	101,000.00	101,000.00	101,000.00
B.8020.10305 DEPUTY TOWN COMMISSIO PLANNING	NER OF	75,806.87	0.00	90,000.00	90,000.00	26,153.60	102,000.00	85,000.00	85,000.00	85,000.00
B.8020.10308 EXECUTIVE ASSISTANT TO PLANNING	СОММ.	32,562.91	36,000.36	45,000.00	45,000.00	32,364.09	45,000.00	45,000.00	45,000.00	45,000.00
B.8020.10310 EPA ENVIRONMENTAL DIRE	CTOR	0.00	0.00	75,000.00	75,000.00	0.00	75,000.00	37,500.00	37,500.00	37,500.00
B.8020.10312 SECRETARY TO COMMISSIC PLANNING	ONER OF	70,822.96	69,213.33	69,750.00	69,750.00	50,164.59	83,700.00	69,750.00	69,750.00	69,750.00
B.8020.10314 GEOGRAPHIC INFORMATION TECH I	N SYSTEM	62,618.84	65,249.94	65,000.00	65,000.00	46,749.98	71,500.00	65,000.00	65,000.00	65,000.00
B.8020.19990 PART TIME REGULAR		93,322.50	67,696.50	70,000.00	70,000.00	33,797.50	70,000.00	70,000.00	70,000.00	70,000.00
B.8020.19991 PART TIME SUMMER		38,452.75	19,937.50	20,000.00	20,000.00	21,912.50	20,000.00	20,000.00	20,000.00	20,000.00
Total Group 1 PERSONAL SERVICES										
		556,521.94	359,486.09	535,750.00	535,750.00	283,784.28	588,400.00	493,250.00	493,250.00	493,250.00
Group 4	CONTRACTU	JAL EXPENSE								
B.8020.41000 OFFICE SUPPLIES		2,815.34	4,947.52	4,500.00	4,500.00	1,828.96	4,500.00	4,500.00	4,500.00	4,500.00
B.8020.41052 ANNUAL MAINT / SUPPORT		31,012.55	16,620.00	40,000.00	62,800.00	22,800.00	62,800.00	40,000.00	40,000.00	40,000.00
B.8020.44000 PRINTING		1,256.80	916.00	2,000.00	2,000.00	128.00	2,000.00	1,500.00	1,500.00	1,500.00
B.8020.44001 LEGAL NOTICES		4,670.54	3,850.63	5,000.00	5,000.00	1,126.48	5,000.00	5,000.00	5,000.00	5,000.00
B.8020.45000 OUTSIDE PROFESSIONAL		18,943.57	219.50	35,000.00	35,000.00	0.00	35,000.00	0.00	0.00	0.00
B.8020.45340 SUBSCRIPTIONS & DUES		2,229.23	2,225.99	2,000.00	2,341.23	945.00	2,341.00	2,341.00	2,341.00	2,341.00

Report Date: 10/14/2015

Account Table:

TOWN OF ISLIP Budget Preparation Publication

BUD4050 1.0 Page 160 of 314 Prepared By: JLUDWIG

Alt. Sort Table:

Account Description	2013 Actual	2014 Actual	Original 2015 Budget	Adjusted 2015 Budget	2015 Actual Per 1-9	2016 DEPT REQ Stage	2016 COMP MTGS Stage	2016 TENT BUD Stage	2016 PREL BUD Stage
Fund B Type E	TOWN OUTSIDE VILL. Expense								
Dept 8020 Group 4	PLANNING - ADMINISTRATION CONTRACTUAL EXPENSE								
B.8020.46450 MEMBERSHIPS	2,513.00	1,411.00	3,000.00	3,000.00	1,223.00	3,000.00	3,000.00	3,000.00	3,000.00
B.8020.46900 MISCELLANEOUS & TRAVEL	686.75	1,073.41	2,500.00	2,500.00	661.40	2,500.00	2,500.00	2,500.00	2,500.00
Total Group 4 CONTRACTUAL EXPENSE		<u> </u>							
	64,127.78	31,264.05	94,000.00	117,141.23	28,712.84	117,141.00	58,841.00	58,841.00	58,841.00
Total Dept 8020 PLANNING - ADMINISTRATIO	N								
	620,649.72	390,750.14	629,750.00	652,891.23	312,497.12	705,541.00	552,091.00	552,091.00	552,091.00

Report Date: 10/14/2015

Account Table:

TOWN OF ISLIP Budget Preparation Publication

BUD4050 1.0 Page 161 of 314 Prepared By: JLUDWIG

Alt. Sort Table:

Account Description	2013 Actual	2014 Actual	Original 2015 Budget	Adjusted 2015 Budget	2015 Actual Per 1-9	2016 DEPT REQ Stage	2016 COMP MTGS Stage	2016 TENT BUD Stage	2016 PREL BUD Stage
Fund B	TOWN OUTSIDE VILL.								
Type E	Expense								
Dept 8021	PLANNING BOARD								
Group 1	PERSONAL SERVICES								
B.8021.10311 SECRETARY TO BOARD	71,449.02	0.00	50,000.00	50,000.00	0.00	50,000.00	0.00	0.00	0.00
B.8021.19930 BOARD CHAIRMAN	17,430.00	17,430.00	17,500.00	17,500.00	12,534.61	17,500.00	17,500.00	17,500.00	17,500.00
B.8021.19935 VICE CHAIRMAN	13,000.00	13,000.00	13,900.00	13,900.00	9,500.00	13,900.00	13,900.00	13,900.00	13,900.00
B.8021.19940 BOARD MEMBER	57,750.00	57,750.00	58,000.00	58,000.00	42,199.00	58,000.00	58,000.00	58,000.00	58,000.00
Total Group 1 PERSONAL SERVICES									
	159,629.02	88,180.00	139,400.00	139,400.00	64,233.61	139,400.00	89,400.00	89,400.00	89,400.00
Group 4	CONTRACTUAL EXPENSE								
B.8021.45200 COURT REPORTING	20,000.00	20,000.00	20,000.00	20,000.00	15,735.35	20,000.00	25,000.00	25,000.00	25,000.00
B.8021.46900 MISCELLANEOUS & TRAVEL	2,000.00	0.00	0.00	0.00	0.00	0.00	0.00	0.00	0.00
Total Group 4 CONTRACTUAL EXPENSE									
	22,000.00	20,000.00	20,000.00	20,000.00	15,735.35	20,000.00	25,000.00	25,000.00	25,000.00
Total Dept 8021 PLANNING BOARD									
	181,629.02	108,180.00	159,400.00	159,400.00	79,968.96	159,400.00	114,400.00	114,400.00	114,400.00

Report Date: 10/14/2015

Account Table:
Alt. Sort Table:

TOWN OF ISLIP Budget Preparation Publication

BUD4050 1.0 Page 162 of 314 Prepared By: JLUDWIG

Account Description	2013 Actual	2014 Actual	Original 2015 Budget	Adjusted 2015 Budget	2015 Actual Per 1-9	2016 DEPT REQ Stage	2016 COMP MTGS Stage	2016 TENT BUD Stage	2016 PREL BUD Stage
Fund B	TOWN OUTSIDE VILL.								
Type E	Expense								
Dept 8022	PLANNING								
Group 1	PERSONAL SERVICES								
B.8022.10065 GRANTS COORDINATOR	0.00	0.00	60,000.00	60,000.00	0.00	60,000.00	30,000.00	30,000.00	30,000.00
B.8022.10314 GEOGRAPHIC INFO.SYS.TEC	H I 0.00	0.00	29,900.00	25,700.00	0.00	29,900.00	14,950.00	14,950.00	14,950.00
B.8022.11251 BUDGET ASSISTANT	42,612.55	45,808.71	47,300.00	47,300.00	35,324.24	55,100.00	51,600.00	51,600.00	51,600.00
B.8022.11360 CLERK TYPIST	35,610.86	36,461.84	35,800.00	8,877.13	8,877.13	0.00	0.00	0.00	0.00
B.8022.11443 COMPUTER GRAPHICS TECH	NICIAN 25,479.27	39,109.37	40,300.00	40,300.00	20,687.36	44,100.00	44,100.00	44,100.00	44,100.00
B.8022.11456 CONTRACT TECHNICIAN	0.00	0.00	45,000.00	45,000.00	21,225.66	45,000.00	45,000.00	45,000.00	45,000.00
B.8022.11667 ENVIRONMENTAL AIDE	0.00	22,176.03	28,800.00	28,800.00	21,536.79	31,500.00	31,500.00	31,500.00	31,500.00
B.8022.12020 PLANNER	0.00	26,016.46	45,600.00	45,600.00	34,103.17	49,800.00	49,800.00	49,800.00	49,800.00
B.8022.12021 PLANNER TRAINEE	40,582.52	17,961.09	40,300.00	40,300.00	0.00	40,300.00	20,150.00	20,150.00	20,150.00
B.8022.12160 PRINCIPAL PLANNER	81,393.73	59,461.52	64,300.00	64,300.00	0.00	76,500.00	0.00	0.00	0.00
B.8022.12460 SENIOR ACCOUNT CLERK	54,417.24	55,714.88	54,700.00	54,700.00	40,915.60	56,900.00	56,900.00	56,900.00	56,900.00
B.8022.12660 SENIOR CLERK TYPIST	0.00	0.00	0.00	31,122.87	19,443.73	42,500.00	42,500.00	42,500.00	42,500.00
B.8022.12742 SENIOR ENVIRONMENTAL AN	NALYST 80,461.00	82,378.05	80,900.00	80,900.00	60,494.40	84,200.00	84,200.00	84,200.00	84,200.00
B.8022.12800 SENIOR PLANNER	60,932.86	65,503.30	0.00	0.00	50,508.62	0.00	73,900.00	73,900.00	73,900.00
B.8022.12906 SITE PLAN REVIEWER	80,461.00	82,378.10	80,900.00	80,900.00	60,494.46	84,200.00	84,200.00	84,200.00	84,200.00
B.8022.19650 OVERTIME	13,699.85	15,415.32	15,000.00	15,000.00	12,133.22	15,000.00	20,000.00	20,000.00	20,000.00
B.8022.19655 OUT OF CLASSIFICATION	0.00	0.00	200.00	200.00	0.00	200.00	200.00	200.00	200.00
B.8022.19990 PART TIME REGULAR	53,175.50	66,530.50	120,000.00	120,000.00	41,487.50	120,000.00	75,000.00	75,000.00	75,000.00

Report Date: 10/14/2015

Account Table:
Alt. Sort Table:

TOWN OF ISLIP Budget Preparation Publication

BUD4050 1.0 Page 163 of 314 Prepared By: JLUDWIG

Account Description		2013 Actual	2014 Actual	Original 2015 Budget	Adjusted 2015 Budget	2015 Actual Per 1-9	2016 DEPT REQ Stage	2016 COMP MTGS Stage	2016 TENT BUD Stage	2016 PREL BUD Stage
Fund B Type E Dept 8022	TOWN OUTSIE Expense PLANNING	DE VILL.								
Group 1	PERSONAL SI	ERVICES								
B.8022.19991 PART TIME SUMMER		20,767.50	35,742.25	45,000.00	45,000.00	39,802.25	45,000.00	45,000.00	45,000.00	45,000.00
Total Group 1 PERSONAL SERVICES	_									
		589,593.88	650,657.42	834,000.00	834,000.00	467,034.13	880,200.00	769,000.00	769,000.00	769,000.00
Total Dept 8022 PLANNING										
	_	589,593.88	650,657.42	834,000.00	834,000.00	467,034.13	880,200.00	769,000.00	769,000.00	769,000.00

Report Date: 10/14/2015

Account Table:

TOWN OF ISLIP Budget Preparation Publication

BUD4050 1.0 Page 164 of 314 Prepared By: JLUDWIG

Alt. Sort Table:

Account Description	2013 Actual	2014 Actual	Original 2015 Budget	Adjusted 2015 Budget	2015 Actual Per 1-9	2016 DEPT REQ Stage	2016 COMP MTGS Stage	2016 TENT BUD Stage	2016 PREL BUD Stage
Fund B Type E Dept 9010 Group 8	TOWN OUTSIDE VILL. Expense EMPLOYEE BENEFITS EMPLOYEE BENEFITS								
B.9010.80010 STATE RETIREMENT	512,356.84	581,138.42	725,781.00	725,781.00	133,163.91	700,000.00	700,000.00	700,000.00	700,000.00
B.9010.80020 SOCIAL SEC TAX	314,192.12	302,320.75	416,169.00	416,169.00	220,790.30	508,000.00	420,000.00	420,000.00	420,000.00
B.9010.80040 HOSP & MEDICAL INSURANCE	1,695,397.24	1,888,427.77	2,295,000.00	2,295,000.00	1,359,567.17	2,000,000.00	2,200,000.00	2,200,000.00	2,200,000.00
B.9010.80050 WELFARE PAYMENTS	11,068.49	41,951.57	52,750.00	52,750.00	32,716.03	53,000.00	53,000.00	53,000.00	53,000.00
B.9010.80060 UNEMPLOYMENT INSURANCE	15,141.12	8,903.99	30,000.00	30,000.00	7,660.00	30,000.00	30,000.00	30,000.00	30,000.00
Total Group 8 EMPLOYEE BENEFITS									
	2,548,155.81	2,822,742.50	3,519,700.00	3,519,700.00	1,753,897.41	3,291,000.00	3,403,000.00	3,403,000.00	3,403,000.00
Total Dept 9010 EMPLOYEE BENEFITS									
	2,548,155.81	2,822,742.50	3,519,700.00	3,519,700.00	1,753,897.41	3,291,000.00	3,403,000.00	3,403,000.00	3,403,000.00

Report Date: 10/14/2015

Account Table:
Alt. Sort Table:

TOWN OF ISLIP Budget Preparation Publication

BUD4050 1.0 Page 165 of 314 Prepared By: JLUDWIG

Account Description	2013 Actual	2014 Actual	Original 2015 Budget	Adjusted 2015 Budget	2015 Actual Per 1-9	2016 DEPT REQ Stage	2016 COMP MTGS Stage	2016 TENT BUD Stage	2016 PREL BUD Stage
Fund B Type E Dept 9089 Group 1	TOWN OUTSIDE VILL. Expense OTHER EMPLOYEE BENEFITS PERSONAL SERVICES								
B.9089.19001 OTHER EMPLOYEE BENEFITS Total Group 1 PERSONAL SERVICES	0.00	0.00	90,000.00	51,130.30	0.00	90,000.00	90,000.00	90,000.00	90,000.00
	0.00	0.00	90,000.00	51,130.30	0.00	90,000.00	90,000.00	90,000.00	90,000.00
Total Dept 9089 OTHER EMPLOYEE BENEFITS		0.00	90,000.00	51,130.30	0.00	90,000.00	90,000.00	90,000.00	90,000.00

Report Date: 10/14/2015

TOWN OF ISLIP Budget Preparation Publication

Account Table: Alt. Sort Table:

Fiscal Year: 2016 Period From: 1 To: 9

BUD4050 1.0 Page 166 of 314

Prepared By: JLUDWIG

Account Description	2013 Actua		Original 2015 Budget	Adjusted 2015 Budget	2015 Actual Per 1-9	2016 DEPT REQ Stage	2016 COMP MTGS Stage	2016 TENT BUD Stage	2016 PREL BUD Stage
Fund B	TOWN OUTSIDE VILL.								
Type E	Expense								
Dept 9510	INTERFUND TRANSFERS								
Group 9	TRANSFERS								
B.9510.90013 TRANSFER TO HIGHWAY	320,900.00	1,800,000.00	4,350,000.00	4,350,000.00	0.00	0.00	6,350,000.00	6,350,000.00	6,350,000.00
B.9510.90100 TRANS TO WORK/COMP - CSC	02 248,790.00	185,935.80	344,628.00	344,628.00	172,314.00	290,598.00	290,598.00	290,598.00	290,598.00
B.9510.90150 TRANS TO SELF INS CS01	0.00	0.00	0.00	0.00	0.00	204,352.00	204,352.00	204,352.00	204,352.00
Total Group 9 TRANSFERS									
	569,690.00	1,985,935.80	4,694,628.00	4,694,628.00	172,314.00	494,950.00	6,844,950.00	6,844,950.00	6,844,950.00
Total Dept 9510 INTERFUND TRANSFERS		1 095 025 90	4 604 628 00	4 604 628 00	172 314 00	404 950 00	6 944 950 00	6 944 950 00	6 844 050 00
	569,690.00	1,985,935.80	4,694,628.00	4,694,628.00	172,314.00	494,950.00	6,844,950.00	6,844,950.00	6,844,950.00

Report Date: 10/14/2015

TOWN OF ISLIP Budget Preparation Publication

BUD4050 1.0 Page 167 of 314 Prepared By: JLUDWIG

Account Table: Alt. Sort Table:

Account Description		2013 Actual	2014 Actual	Original 2015 Budget	Adjusted 2015 Budget	2015 Actual Per 1-9	2016 DEPT REQ Stage	2016 COMP MTGS Stage	2016 TENT BUD Stage	2016 PREL BUD Stage
Fund B Type E Dept 9730 Group 6	TOWN OUTSIDE VIL Expense DEBT SERVICE PRINCIPAL ON INDE		s							
B.9730.60010 SERIAL BONDS - PRINCIPAL	56	66,011.26	677,599.06	774,735.00	774,735.00	613,393.19	766,828.00	798,243.00	798,243.00	798,243.00
Total Group 6 PRINCIPAL ON INDEBTEDNES										
	56	66,011.26	677,599.06	774,735.00	774,735.00	613,393.19	766,828.00	798,243.00	798,243.00	798,243.00
Group 7	INTEREST ON INDE	BTEDNESS	i							
B.9730.70010 SERIAL BONDS INTEREST	20	02,196.87	211,287.30	208,745.00	208,745.00	128,498.00	162,224.00	175,000.00	175,000.00	175,000.00
B.9730.70030 BAN INTEREST		105.00	0.00	0.00	0.00	0.00	0.00	0.00	0.00	0.00
Total Group 7 INTEREST ON INDEBTEDNES	S									
	20	2,301.87	211,287.30	208,745.00	208,745.00	128,498.00	162,224.00	175,000.00	175,000.00	175,000.00
Total Dept 9730 DEBT SERVICE										
	76	8,313.13	888,886.36	983,480.00	983,480.00	741,891.19	929,052.00	973,243.00	973,243.00	973,243.00
Total Type E Expense										
-	8,52	29,823.71	10,479,998.07	15,484,280.00	15,543,082.93	5,861,380.64	12,195,505.00	17,050,153.00	17,050,153.00	17,050,153.00
Total Fund B TOWN OUTSIDE VILL.										
	(1	2,756.91)	1,590,470.69	0.00	58,802.93	(1,213,853.17)	0.00	0.00	0.00	0.00

Report Date: 10/14/2015

Account Table: Alt. Sort Table:

TOWN OF ISLIP Budget Preparation Publication

BUD4050 1.0 Page 168 of 314 Prepared By: JLUDWIG

Account Description	2013 Actual	2014 Actual	Original 2015 Budget	Adjusted 2015 Budget	2015 Actual Per 1-9	2016 DEPT REQ Stage	2016 COMP MTGS Stage	2016 TENT BUD Stage	2016 PREL BUD Stage
Fund CS01 GENE	RAL LIABILITY/SELF INS	•							
Type R Reven	ue								
Group									
CS01.0000.01002.09 APPRO F BAL.GENERAL	0.00	0.00	0.00	0.00	0.00	50,000.00	50,000.00	50,000.00	50,000.00
CS01.0000.02401.09 INTEREST EARNINGS.GENERAL	13,762.39	7,607.79	7,100.00	7,100.00	4,251.62	5,100.00	5,100.00	5,100.00	5,100.00
CS01.0000.02682.09 HEALTH INSURANCE EMPLOYEE CONTRIBUTION.GENERAL	0.00	0.00	0.00	0.00	0.00	1,250.00	1,250.00	1,250.00	1,250.00
CS01.0000.02701.09 REFUND-PRIOR YEAR APPRGENER.	AL 1,893.50	0.00	0.00	0.00	9,621.45	0.00	0.00	0.00	0.00
CS01.0000.02771.09 YDC REIMB.GENERAL	97.50	97.50	0.00	0.00	97.50	0.00	0.00	0.00	0.00
CS01.0000.02772.09 IRRA LIABILITY PREMIUMS.GENERAL	56,800.00	58,600.00	59,000.00	59,000.00	0.00	59,000.00	59,000.00	59,000.00	59,000.00
CS01.0000.02810.09 TRANS FROM GENERAL.GENERAL	526,607.00	1,532,382.00	1,694,636.00	1,694,636.00	847,318.00	1,567,482.00	1,567,482.00	1,567,482.00	1,567,482.00
CS01.0000.02820.09 TRANS FROM T O V.GENERAL	0.00	0.00	0.00	0.00	0.00	204,352.00	204,352.00	204,352.00	204,352.00
CS01.0000.02821.09 TRANSFER FROM CT.GENERAL	92,475.00	161,372.00	307,540.00	307,540.00	153,770.00	266,885.00	266,885.00	266,885.00	266,885.00
CS01.0000.02841.09 TRANS.FROM H'WY DB.GENERAL	158,624.00	362,596.00	537,444.00	537,444.00	268,722.00	520,611.00	520,611.00	520,611.00	520,611.00
CS01.0000.02868.09 TRANS FROM SR.GENERAL	19,924.00	30,033.00	68,767.00	68,767.00	34,383.50	63,112.00	63,112.00	63,112.00	63,112.00
Total Group									
	(870,183.39)	(2,152,688.29)	(2,674,487.00)	(2,674,487.00)	(1,318,164.07)	(2,737,792.00)	(2,737,792.00)	(2,737,792.00)	(2,737,792.00)
Total Dept 0000									
•	(870,183.39)	(2,152,688.29)	(2,674,487.00)	(2,674,487.00)	(1,318,164.07)	(2,737,792.00)	(2,737,792.00)	(2,737,792.00)	(2,737,792.00)
Total Type R Revenue									
	(870,183.39)	(2,152,688.29)	(2,674,487.00)	(2,674,487.00)	(1,318,164.07)	(2,737,792.00)	(2,737,792.00)	(2,737,792.00)	(2,737,792.00)

Report Date: 10/14/2015

Account Table:

TOWN OF ISLIP Budget Preparation Publication

BUD4050 1.0 Page 169 of 314 Prepared By: JLUDWIG

Alt. Sort Table:

Account Description	2013 Actual	2014 Actual	Original 2015 Budget	Adjusted 2015 Budget	2015 Actual Per 1-9	2016 DEPT REQ Stage	2016 COMP MTGS Stage	2016 TENT BUD Stage	2016 PREL BUD Stage
Fund CS01 Type E Dept 1710 Group 1	GENERAL LIABILITY/SELF INSEXPENSE GENERAL LIABILITY PERSONAL SERVICES	S							
CS01.1710.11940 NEIGHBORHOOD AIDE	50,148.21	51,342.98	50,400.00	50,400.00	67,747.54	50,000.00	50,000.00	50,000.00	50,000.00
CS01.1710.19990 PART TIME REGULAR	0.00	0.00	2,500.00	2,500.00	0.00	0.00	0.00	0.00	0.00
Total Group 1 PERSONAL SERVICES									
	50,148.21	51,342.98	52,900.00	52,900.00	67,747.54	50,000.00	50,000.00	50,000.00	50,000.00
Group 4	CONTRACTUAL EXPENSE								
CS01.1710.41710 TPA ADMINISTRATION	20,522.00	0.00	0.00	60,600.00	60,550.00	45,000.00	45,000.00	45,000.00	45,000.00
CS01.1710.41712 ADMINISTRATION - OTHER	0.00	0.00	45,000.00	0.00	0.00	0.00	0.00	0.00	0.00
CS01.1710.41932 CLAIMS PAID - MISC	451,766.46	261,377.43	600,000.00	584,400.00	120,281.48	550,000.00	550,000.00	550,000.00	550,000.00
CS01.1710.41989 INSURANCE POLICIES	958,269.00	940,389.81	1,250,000.00	1,250,000.00	987,430.96	1,150,000.00	1,150,000.00	1,150,000.00	1,150,000.00
CS01.1710.45000 OUTSIDE PROFESSIONAL	97,000.00	97,000.00	97,000.00	97,000.00	93,000.00	97,000.00	97,000.00	97,000.00	97,000.00
CS01.1710.45001 OUTSIDE PROFESSIONAL - LE	EGAL 671,065.31	788,325.60	600,000.00	600,000.00	507,871.47	800,000.00	800,000.00	800,000.00	800,000.00
Total Group 4 CONTRACTUAL EXPENSE									
	2,198,622.77	2,087,092.84	2,592,000.00	2,592,000.00	1,769,133.91	2,642,000.00	2,642,000.00	2,642,000.00	2,642,000.00
Total Dept 1710 GENERAL LIABILITY									
	2,248,770.98	2,138,435.82	2,644,900.00	2,644,900.00	1,836,881.45	2,692,000.00	2,692,000.00	2,692,000.00	2,692,000.00

Report Date: 10/14/2015

Account Table:

TOWN OF ISLIP Budget Preparation Publication

BUD4050 1.0 Page 170 of 314 Prepared By: JLUDWIG

Alt. Sort Table:

Account Description	2013 Actual	2014 Actual	Original 2015 Budget	Adjusted 2015 Budget	2015 Actual Per 1-9	2016 DEPT REQ Stage	2016 COMP MTGS Stage	2016 TENT BUD Stage	2016 PREL BUD Stage
Fund CS01 Type E Dept 1980 Group 4	GENERAL LIABILITY/SELF INS Expense MTA PAYROLL TAX CONTRACTUAL EXPENSE								
CS01.1980.41234 MTA PAYROLL TAX	166.29	176.95	180.00	180.00	232.43	170.00	170.00	170.00	170.00
Total Group 4 CONTRACTUAL EXPENSE	166.29	176.95	180.00	180.00	232.43	170.00	170.00	170.00	170.00
Total Dept 1980 MTA PAYROLL TAX									
	166.29	176.95	180.00	180.00	232.43	170.00	170.00	170.00	170.00

Report Date: 10/14/2015

Account Table:
Alt. Sort Table:

TOWN OF ISLIP Budget Preparation Publication

BUD4050 1.0 Page 171 of 314 Prepared By: JLUDWIG

Account Description	2013 Actual	2014 Actual	Original 2015 Budget	Adjusted 2015 Budget	2015 Actual Per 1-9	2016 DEPT REQ Stage	2016 COMP MTGS Stage	2016 TENT BUD Stage	2016 PREL BUD Stage
Fund CS01 Type E Dept 9010 Group 8	GENERAL LIABILITY/SELF INS Expense EMPLOYEE BENEFITS EMPLOYEE BENEFITS								
CS01.9010.80010 STATE RETIREMENT	7,568.72	7,543.31	10,000.00	10,000.00	2,012.62	12,000.00	12,000.00	12,000.00	12,000.00
CS01.9010.80020 SOCIAL SECURITY	3,839.66	3,927.71	4,233.00	4,233.00	5,182.60	4,000.00	4,000.00	4,000.00	4,000.00
CS01.9010.80040 HOSP & MEDICAL INSURANCE	E 8,711.79	8,893.79	10,000.00	10,000.00	5,268.08	25,000.00	25,000.00	25,000.00	25,000.00
CS01.9010.80050 WELFARE PAYMENTS	156.25	760.00	750.00	750.00	540.00	750.00	750.00	750.00	750.00
Total Group 8 EMPLOYEE BENEFITS									
	20,276.42	21,124.81	24,983.00	24,983.00	13,003.30	41,750.00	41,750.00	41,750.00	41,750.00
Total Dept 9010 EMPLOYEE BENEFITS									
	20,276.42	21,124.81	24,983.00	24,983.00	13,003.30	41,750.00	41,750.00	41,750.00	41,750.00

Report Date: 10/14/2015

Account Table:
Alt. Sort Table:

TOWN OF ISLIP Budget Preparation Publication

BUD4050 1.0 Page 172 of 314 Prepared By: JLUDWIG

Account Description	2013 Actual	2014 Actual	Original 2015 Budget	Adjusted 2015 Budget	2015 Actual Per 1-9	2016 DEPT REQ Stage	2016 COMP MTGS Stage	2016 TENT BUD Stage	2016 PREL BUD Stage
Fund CS01 Type E Dept 9510 Group 9	GENERAL LIABILITY/SELF INS Expense INTERFUND TRANSFERS TRANSFERS	;							
CS01.9510.90100 TRANS TO WORK/COMP - CS	02 6,348.00	2,301.60	4,424.00	4,424.00	2,212.00	3,872.00	3,872.00	3,872.00	3,872.00
Total Group 9 TRANSFERS									
	6,348.00	2,301.60	4,424.00	4,424.00	2,212.00	3,872.00	3,872.00	3,872.00	3,872.00
Total Dept 9510 INTERFUND TRANSFERS									
	6,348.00	2,301.60	4,424.00	4,424.00	2,212.00	3,872.00	3,872.00	3,872.00	3,872.00
Total Type E Expense									
	2,275,561.69	2,162,039.18	2,674,487.00	2,674,487.00	1,852,329.18	2,737,792.00	2,737,792.00	2,737,792.00	2,737,792.00
Total Fund CS01 GENERAL LIABILITY/SELF IN	s								
	1,405,378.30	9,350.89	0.00	0.00	534,165.11	0.00	0.00	0.00	0.00

Report Date: 10/14/2015

Account Table:
Alt. Sort Table:

TOWN OF ISLIP Budget Preparation Publication

BUD4050 1.0 Page 173 of 314 Prepared By: JLUDWIG

Account Description	2013 Actual	2014 Actual	Original 2015 Budget	Adjusted 2015 Budget	2015 Actual Per 1-9	2016 DEPT REQ Stage	2016 COMP MTGS Stage	2016 TENT BUD Stage	2016 PREL BUD Stage
Fund CS02 WORK	MANS COMPENSATION								
Type R Revenu	е								
Group									
CS02.0000.01002.09 APPRO F BAL.GENERAL	0.00	0.00	300,000.00	300,000.00	0.00	150,000.00	150,000.00	150,000.00	150,000.00
CS02.0000.02401.09 INTEREST EARNINGS.GENERAL	27,497.79	24,356.02	22,000.00	22,000.00	12,732.47	15,300.00	15,300.00	15,300.00	15,300.00
CS02.0000.02701.09 REFUND PRIOR YEAR.GENERAL	583,607.22	347,491.59	0.00	0.00	0.00	0.00	0.00	0.00	0.00
CS02.0000.02770.09 MISCELLANEOUS.GENERAL	324,595.22	879,073.83	275,000.00	275,000.00	363,154.76	350,000.00	350,000.00	350,000.00	350,000.00
CS02.0000.02772.09 IRRA LIABILITY PREMIUMS.GENERAL	133,082.04	90,297.90	7,604.00	7,604.00	0.00	129,512.00	129,512.00	129,512.00	129,512.00
CS02.0000.02810.09 TRANS FROM GENERAL.GENERAL	1,590,687.75	1,345,849.20	2,408,283.00	2,408,283.00	1,204,141.50	2,109,495.00	2,109,495.00	2,109,495.00	2,109,495.00
CS02.0000.02820.09 TRANS FROM T.O.VGENERAL	248,790.00	185,935.80	344,628.00	344,628.00	172,314.00	290,598.00	290,598.00	290,598.00	290,598.00
CS02.0000.02821.09 TRANSFER FROM CT.GENERAL	330,580.50	254,187.60	480,922.00	480,922.00	240,461.00	409,308.00	409,308.00	409,308.00	409,308.00
CS02.0000.02825.09 TRANS FROM CS01.GENERAL	6,348.00	2,301.60	4,424.00	4,424.00	2,212.00	3,872.00	3,872.00	3,872.00	3,872.00
CS02.0000.02841.09 TRANS FROM DB HWY.GENERAL	229,443.00	183,561.60	334,317.00	334,317.00	167,158.50	372,259.00	372,259.00	372,259.00	372,259.00
CS02.0000.02866.09 TRANS FROM SL.GENERAL	4,148.25	3,008.40	5,329.00	5,329.00	2,664.50	4,018.00	4,018.00	4,018.00	4,018.00
CS02.0000.02867.09 TRANS FROM SP02.GENERAL	24,111.75	18,737.40	35,115.00	35,115.00	17,557.50	26,240.00	26,240.00	26,240.00	26,240.00
CS02.0000.02869.09 TRANS FROM SR.GENERAL	41,855.25	33,024.60	64,727.00	64,727.00	32,363.50	56,382.00	56,382.00	56,382.00	56,382.00
CS02.0000.02880.09 TRANS FROM ZF01.GENERAL	9,813.75	6,445.20	13,712.00	13,712.00	6,856.50	11,211.00	11,211.00	11,211.00	11,211.00
Total Group									
	(3,554,560.52)	(3,374,270.74)	(4,296,061.00)	(4,296,061.00)	(2,221,616.23)	(3,928,195.00)	(3,928,195.00)	(3,928,195.00)	(3,928,195.00)
Total Dept 0000									
•	(3,554,560.52)	(3,374,270.74)	(4,296,061.00)	(4,296,061.00)	(2,221,616.23)	(3,928,195.00)	(3,928,195.00)	(3,928,195.00)	(3,928,195.00)

Report Date: 10/14/2015

Account Table:
Alt. Sort Table:

Budget Preparation Publication

TOWN OF ISLIP

BUD4050 1.0 Page 174 of 314 Prepared By: JLUDWIG

Fiscal Year: 2016 Period From: 1 To: 9

			Original	Adjusted	2015	2016	2016	2016	2016
Ac	ecount 20°	3 2014	2015	2015	Actual	DEPT REQ	COMP MTGS	TENT BUD	PREL BUD
De	escription Actu	al Actual	Budget	Budget	Per 1-9	Stage	Stage	Stage	Stage

Fund CS02 WORKMANS COMPENSATION

Type R Revenue

Total Type R Revenue

 $\overline{ (3,554,560.52) } \overline{ (3,374,270.74) } \overline{ (4,296,061.00) } \overline{ (4,296,061.00) } \overline{ (2,221,616.23) } \overline{ (3,928,195.00) } \overline{$

Report Date: 10/14/2015

Account Table:

TOWN OF ISLIP Budget Preparation Publication

BUD4050 1.0 Page 175 of 314 Prepared By: JLUDWIG

Alt. Sort Table:

Account Description	2013 Actual	2014 Actual	Original 2015 Budget	Adjusted 2015 Budget	2015 Actual Per 1-9	2016 DEPT REQ Stage	2016 COMP MTGS Stage	2016 TENT BUD Stage	2016 PREL BUD Stage
Fund CS02	WORKMANS COMPENSATION		Daaget	Buaget	10.10	Otage	Otage	Otage	Otage
Type E	Expense								
Dept 1710	GENERAL LIABILITY								
Group 1	PERSONAL SERVICES								
CS02.1710.11000 ACCOUNT CLERK	36,849.32	39,612.36	40,900.00	40,900.00	30,542.70	44,600.00	44,600.00	44,600.00	44,600.00
CS02.1710.19650 OVERTIME	167.81	113.57	2,750.00	2,750.00	157.50	1,800.00	1,800.00	1,800.00	1,800.00
Total Group 1 PERSONAL SERVICES									
	37,017.13	39,725.93	43,650.00	43,650.00	30,700.20	46,400.00	46,400.00	46,400.00	46,400.00
Group 4	CONTRACTUAL EXPENSE								
CS02.1710.41700 ADMINISTRATION - POMCO IN	IC 107,500.00	110,000.00	115,500.00	115,500.00	82,500.00	115,000.00	115,000.00	115,000.00	115,000.00
CS02.1710.41712 ADMINISTRATION - OTHER	111,207.04	111,862.95	500,000.00	500,000.00	29,019.28	130,000.00	130,000.00	130,000.00	130,000.00
CS02.1710.41935 CLAIMS PAID RMSCO	2,671,399.95	2,839,069.28	3,300,000.00	3,300,000.00	2,626,325.20	3,300,000.00	3,300,000.00	3,300,000.00	3,300,000.00
CS02.1710.41989 INSURANCE POLICIES	227,568.00	274,059.00	300,000.00	300,000.00	264,356.00	300,000.00	300,000.00	300,000.00	300,000.00
Total Group 4 CONTRACTUAL EXPENSE									
	3,117,674.99	3,334,991.23	4,215,500.00	4,215,500.00	3,002,200.48	3,845,000.00	3,845,000.00	3,845,000.00	3,845,000.00
Total Dept 1710 GENERAL LIABILITY									
	3,154,692.12	3,374,717.16	4,259,150.00	4,259,150.00	3,032,900.68	3,891,400.00	3,891,400.00	3,891,400.00	3,891,400.00

Report Date: 10/14/2015

Account Table:
Alt. Sort Table:

TOWN OF ISLIP Budget Preparation Publication

BUD4050 1.0 Page 176 of 314 Prepared By: JLUDWIG

Account Description Fund CS02	2013 Actual WORKMANS COMPENSATION	2014 Actual	Original 2015 Budget	Adjusted 2015 Budget	2015 Actual Per 1-9	2016 DEPT REQ Stage	2016 COMP MTGS Stage	2016 TENT BUD Stage	2016 PREL BUD Stage
Type E Dept 1980 Group 4	Expense MTA PAYROLL TAX CONTRACTUAL EXPENSE								
CS02.1980.41234 MTA PAYROLL TAX Total Group 4	123.46	136.83	149.00	149.00	106.06	155.00	155.00	155.00	155.00
CONTRACTUAL EXPENSE	123.46	136.83	149.00	149.00	106.06	155.00	155.00	155.00	155.00
Total Dept 1980 MTA PAYROLL TAX			_						
	123.46	136.83	149.00	149.00	106.06	155.00	155.00	155.00	155.00

Report Date: 10/14/2015

Account Table:
Alt. Sort Table:

TOWN OF ISLIP Budget Preparation Publication

BUD4050 1.0 Page 177 of 314 Prepared By: JLUDWIG

Account	2013 Actual	2014 Actual	Original 2015 Budget	Adjusted 2015 Budget	2015 Actual Per 1-9	2016 DEPT REQ Stage	2016 COMP MTGS Stage	2016 TENT BUD Stage	2016 PREL BUD Stage
Description Fund CS02	WORKMANS COMPENSATION	Actual	Buuget	Budget	rei i-3	Stage	Stage	Stage	Stage
Type E	Expense								
Dept 9010	EMPLOYEE BENEFITS								
Group 8	EMPLOYEE BENEFITS								
CS02.9010.80010 STATE RETIREMENT	4,742.28	5,990.34	7,500.00	7,500.00	1,505.40	8,000.00	8,000.00	8,000.00	8,000.00
CS02.9010.80020 SOCIAL SEC TAX	2,850.24	3,038.88	3,512.00	3,512.00	2,348.41	3,640.00	3,640.00	3,640.00	3,640.00
CS02.9010.80040 HOSP & MEDICAL INSURANCE	20,762.25	21,345.08	25,000.00	25,000.00	16,249.14	25,000.00	25,000.00	25,000.00	25,000.00
CS02.9010.80050 WELFARE PAYMENTS	0.00	0.00	750.00	750.00	0.00	0.00	0.00	0.00	0.00
Total Group 8 EMPLOYEE BENEFITS									
	28,354.77	30,374.30	36,762.00	36,762.00	20,102.95	36,640.00	36,640.00	36,640.00	36,640.00
Total Dept 9010 EMPLOYEE BENEFITS									
	28,354.77	30,374.30	36,762.00	36,762.00	20,102.95	36,640.00	36,640.00	36,640.00	36,640.00
Total Type E Expense									
	3,183,170.35	3,405,228.29	4,296,061.00	4,296,061.00	3,053,109.69	3,928,195.00	3,928,195.00	3,928,195.00	3,928,195.00
Total Fund CS02 WORKMANS COMPENSATION	I								
	(371,390.17)	30,957.55	0.00	0.00	831,493.46	0.00	0.00	0.00	0.00

Report Date: 10/14/2015

Account Table:

TOWN OF ISLIP Budget Preparation Publication

BUD4050 1.0 Page 178 of 314 Prepared By: JLUDWIG

Alt. Sort Table: Fiscal Year: 2016 Period From: 1 To: 9

Account Description	2013 Actual	2014 Actual	Original 2015 Budget	Adjusted 2015 Budget	2015 Actual Per 1-9	2016 DEPT REQ Stage	2016 COMP MTGS Stage	2016 TENT BUD Stage	2016 PREL BUD Stage
•	UR AIRPORT								3.1
Type R Revenue									
Group									
CT.0000.01004.09 APPROPRIATED RESERVES.GENERAL	0.00	0.00	0.00	0.00	0.00	60,000.00	60,000.00	60,000.00	60,000.00
CT.0000.01770.02 AIRPORT LANDING FEES.MACARTHUR	1,038,296.35	1,516,943.62	2,388,528.00	2,388,528.00	1,351,907.20	2,499,992.00	2,499,992.00	2,499,992.00	2,499,992.00
CT.0000.01771.02 AIRPORT PARKING.MACARTHUR	3,028,254.51	2,935,381.62	3,050,000.00	3,050,000.00	1,847,331.72	3,050,000.00	3,050,000.00	3,050,000.00	3,050,000.00
CT.0000.01772.02 AIRPORT TERMINAL RENTALS.MACARTHUR	445,942.13	455,231.35	446,000.00	446,000.00	330,571.85	446,000.00	446,000.00	446,000.00	446,000.00
CT.0000.01773.02 BAYPORT RENTALS.MACARTHUR	31,301.96	34,511.71	35,000.00	35,000.00	26,770.95	35,000.00	35,000.00	35,000.00	35,000.00
CT.0000.01774.02 AIRPORT TERMINAL CONCESSIONS.MACARTHUR	714,456.62	822,660.28	730,000.00	730,000.00	609,718.66	730,000.00	750,000.00	750,000.00	750,000.00
CT.0000.01775.02 AIRPORT MINIMUM CAR RENTAL.MACARTHUR	1,355,536.77	1,147,451.86	1,400,000.00	1,400,000.00	935,588.30	1,400,000.00	1,300,000.00	1,300,000.00	1,300,000.00
CT.0000.01776.02 AIRPORT NON-TERMINAL RENTALS.MACARTHUR	2,155,973.04	2,439,055.29	2,100,000.00	2,100,000.00	1,794,899.71	2,131,500.00	2,220,000.00	2,220,000.00	2,220,000.00
CT.0000.01777.02 AIRPORT CAR RENTAL CONCESSION.MACARTHUR	340,276.85	337,871.73	200,000.00	200,000.00	204,632.30	200,000.00	300,000.00	300,000.00	300,000.00
CT.0000.01778.02 AIRPORT OTHER INCOME.MACARTHUR	284,771.62	410,607.54	280,000.00	289,051.27	157,908.47	200,000.00	200,000.00	200,000.00	200,000.00
CT.0000.01779.02 AIRPORT TIEDOWNS - BAYPORT.MACARTHUR	14,550.00	17,350.00	20,000.00	20,000.00	14,515.00	20,000.00	20,000.00	20,000.00	20,000.00
CT.0000.01779.09 REIMB. TO TOWN BY PFC.GENERAL	0.00	50,000.00	25,000.00	25,000.00	0.00	25,000.00	25,000.00	25,000.00	25,000.00
CT.0000.01780.02 RESIDENT PARKING FEES.MACARTHUR	157,295.13	231,661.50	250,000.00	250,000.00	193,175.50	250,000.00	324,000.00	324,000.00	324,000.00
CT.0000.01781.02 AIRPORT NON-TERMINAL CONCESS.MACARTHUR	35,513.30	43,548.27	30,000.00	30,000.00	25,742.84	30,000.00	30,000.00	30,000.00	30,000.00
CT.0000.01782.02 AIRPORT BAGGAGE CLAIM AREA FE.MACARTHUR	699,159.60	643,444.50	1,100,000.00	1,100,000.00	523,669.75	1,315,850.00	1,000,000.00	1,000,000.00	1,000,000.00
CT.0000.01783.02 WEST CONCOURSE FEES.MACARTHUR	187,619.24	133,637.80	190,000.00	190,000.00	3,160.00	92,475.00	92,475.00	92,475.00	92,475.00

Report Date: 10/14/2015

Account Table:
Alt. Sort Table:

TOWN OF ISLIP Budget Preparation Publication

BUD4050 1.0 Page 179 of 314 Prepared By: JLUDWIG

Account Description	2013 Actual	2014 Actual	Original 2015 Budget	Adjusted 2015 Budget	2015 Actual Per 1-9	2016 DEPT REQ Stage	2016 COMP MTGS Stage	2016 TENT BUD Stage	2016 PREL BUD Stage
Fund CT MAC ARTHUF									33
Type R Revenue									
Group									
CT.0000.01784.02 AIRPORT GENERAL LANDING FEES.MACARTHUR	39,097.22	125,192.39	100,000.00	100,000.00	152,126.91	276,000.00	276,000.00	276,000.00	276,000.00
CT.0000.01785.02 AIRPORT SECURITY DEPOSITS.MACARTHUR	0.00	2,500.00	0.00	0.00	0.00	0.00	0.00	0.00	0.00
CT.0000.01788.02 READY SPACE - AIRPORT.MACARTHUR	114,491.78	121,276.49	120,000.00	120,000.00	91,314.59	121,800.00	121,800.00	121,800.00	121,800.00
CT.0000.01789.02 BADGING FEES.MACARTHUR	18,637.00	14,017.00	20,000.00	20,000.00	17,590.00	20,000.00	20,000.00	20,000.00	20,000.00
CT.0000.01790.02 FUEL SURCHARGE.MACARTHUR	487,198.15	465,119.45	715,000.00	715,000.00	352,755.57	735,500.00	735,500.00	735,500.00	735,500.00
CT.0000.01791.02 FUEL CONCESSION USAGE.MACARTHUR	127,533.41	135,392.56	192,857.00	192,857.00	106,363.25	192,857.00	192,857.00	192,857.00	192,857.00
CT.0000.01792.02 TAXI CONCESSION.MACARTHUR	30,000.00	32,461.80	33,000.00	33,000.00	36,619.70	33,000.00	33,000.00	33,000.00	33,000.00
CT.0000.01793.02 CUSTOM FEES - FBO.MACARTHUR	0.00	38,875.53	52,000.00	52,000.00	15,040.22	26,000.00	26,000.00	26,000.00	26,000.00
CT.0000.02401.09 INTEREST EARNINGS.GENERAL	5,838.75	6,278.61	2,600.00	2,600.00	1,926.72	2,600.00	2,600.00	2,600.00	2,600.00
CT.0000.02410.02 PROPERTY RENTAL.MACARTHUR	128,400.00	728,400.00	728,400.00	728,400.00	728,400.00	728,400.00	728,400.00	728,400.00	728,400.00
CT.0000.02460.02 PARKING VIOLATION FEES.MACARTHUR	0.00	0.00	55,000.00	55,000.00	0.00	55,000.00	55,000.00	55,000.00	55,000.00
CT.0000.02610.02 FINES - LIMA.MACARTHUR	550,000.00	725.00	0.00	0.00	1,555.00	0.00	0.00	0.00	0.00
CT.0000.02620.02 FORFEITED BID DEPOSITS/PLANS/SPECS.MACARTHUR	5,050.00	7,100.00	5,000.00	5,000.00	1,650.00	5,000.00	5,000.00	5,000.00	5,000.00
CT.0000.02660.02 SURPLUS LAND/REAL PROP. SALES.MACARTHUR	0.00	0.00	630,930.00	630,930.00	0.00	630,930.00	391,303.00	391,303.00	391,303.00
CT.0000.02665.09 SALE OF SURPLUS VEHICLES/EQUIPMENT.GENERAL	3,495.00	5,050.00	0.00	0.00	980.00	0.00	0.00	0.00	0.00
CT.0000.02680.02 INS. RECOVERIES.MACARTHUR	213,601.52	4,736.26	0.00	26,127.00	6,066.57	0.00	0.00	0.00	0.00
CT.0000.02682.09 HEALTH INSURANCE EMPLOYEE	5,085.80	6,454.86	7,000.00	7,000.00	7,147.49	9,000.00	9,000.00	9,000.00	9,000.00

Report Date: 10/14/2015

Account Table:
Alt. Sort Table:

TOWN OF ISLIP Budget Preparation Publication

BUD4050 1.0 Page 180 of 314 Prepared By: JLUDWIG

Account	2013	2014	Original 2015	Adjusted 2015	2015 Actual	2016 DEPT REQ	2016 COMP MTGS	2016 TENT BUD	2016 PREL BUD
Description	Actual	Actual	Budget	Budget	Per 1-9	Stage	Stage	Stage	Stage
Fund CT MAC ARTHU	R AIRPORT								
Type R Revenue									
Group									
CT.0000.02701.02 REFUND PRIOR YEAR EXPENSES.MACARTHUR	18,561.19	465.79	0.00	0.00	1,656.85	0.00	0.00	0.00	0.00
CT.0000.02705.02 GIFTS & DONATIONS.MACARTHUR	3,500.00	0.00	0.00	0.00	0.00	0.00	0.00	0.00	0.00
CT.0000.02770.02 MISCELLANEOUS INCOME.MACARTHUR	12,609.50	5,565.49	0.00	0.00	1,939.46	0.00	0.00	0.00	0.00
CT.0000.02999.02 GAS REIMBURSEMENT - OTHER.MACARTHUR	44,806.60	54,823.24	43,000.00	43,000.00	9,190.61	43,000.00	40,000.00	40,000.00	40,000.00
CT.0000.04510.09 REIMB. FROM FEMA-FEDGENERAL	265,457.41	(6,194.87)	0.00	0.00	2,442.63	0.00	0.00	0.00	0.00
CT.0000.04800.02 TSA - LEO REIMBURSEMENT.MACARTHUR	62,050.00	62,050.00	60,000.00	60,000.00	51,680.00	60,000.00	60,000.00	60,000.00	60,000.00
CT.0000.04999.02 FAA REIMBADMINMACARTHUR	67,945.00	0.00	100,000.00	100,000.00	7,237.50	100,000.00	100,000.00	100,000.00	100,000.00
Total Group									
	(12,692,305.45)	(13,029,646.67)	(15,109,315.00)	(15,144,493.27)	(9,613,275.32)	(15,524,904.00)	(15,148,927.00)	(15,148,927.00)	(15,148,927.00)
Total Dept 0000									
•	(12,692,305.45)	(13,029,646.67)	(15,109,315.00)	(15,144,493.27)	(9,613,275.32)	(15,524,904.00)	(15,148,927.00)	(15,148,927.00)	(15,148,927.00)
Total Type R									
Revenue	(12,692,305.45)	(13,029,646.67)	(15,109,315.00)	(15,144,493.27)	(9,613,275.32)	(15,524,904.00)	(15,148,927.00)	(15,148,927.00)	(15,148,927.00)

Report Date: 10/14/2015

Account Table:
Alt. Sort Table:

TOWN OF ISLIP
Budget Preparation Publication

BUD4050 1.0 Page 181 of 314 Prepared By: JLUDWIG

Account Description	2013 Actua		Original 2015 Budget	Adjusted 2015 Budget	2015 Actual Per 1-9	2016 DEPT REQ Stage	2016 COMP MTGS Stage	2016 TENT BUD Stage	2016 PREL BUD Stage
Fund CT Type E	MAC ARTHUR AIRPORT Expense								
Dept 1980 Group 4	MTA PAYROLL TAX CONTRACTUAL EXPENSE								
CT.1980.41234 MTA PAYROLL TAX	21,269.66	21,346.61	20,677.00	20,677.00	15,015.34	0.00	20,600.00	20,600.00	20,600.00
Total Group 4 CONTRACTUAL EXPENSE		-							
	21,269.66	21,346.61	20,677.00	20,677.00	15,015.34	0.00	20,600.00	20,600.00	20,600.00
Total Dept 1980 MTA PAYROLL TAX									
	21,269.66	21,346.61	20,677.00	20,677.00	15,015.34	0.00	20,600.00	20,600.00	20,600.00

Report Date: 10/14/2015

Account Table:
Alt. Sort Table:

TOWN OF ISLIP Budget Preparation Publication

BUD4050 1.0 Page 182 of 314 Prepared By: JLUDWIG

Account Description	2013 Actual	2014 Actual	Original 2015 Budget	Adjusted 2015 Budget	2015 Actual Per 1-9	2016 DEPT REQ Stage	2016 COMP MTGS Stage	2016 TENT BUD Stage	2016 PREL BUD Stage
Fund CT MAC ARTHUR								9-	
Type E Expense									
	THUR AIRPORT								
Group 1 PERSONAL S	ERVICES								
CT.5610.10500 COMISSIONER AVIATION & TRANSPORTATION	99,834.62	97,795.20	101,000.00	101,000.00	72,642.02	101,000.00	101,000.00	101,000.00	101,000.00
CT.5610.10505 DEPUTY COMMISSIONER AVIATION & TRANSPORTATION	81,691.45	0.00	67,500.00	67,500.00	58,845.50	90,000.00	90,000.00	90,000.00	90,000.00
CT.5610.10510 SECRETARY TO COMMISSIONER AVIATION & TRANSPORTATION.	52,199.99	52,199.98	52,000.00	52,000.00	37,400.00	52,000.00	52,000.00	52,000.00	52,000.00
CT.5610.10512 AIRPORT EMERGENCY SERVICES DIRECTOR	85,326.92	85,326.91	85,000.00	32,703.64	32,703.64	0.00	0.00	0.00	0.00
CT.5610.10513 AIRPORT SPECIAL EVENTS COORDINATOR	34,577.10	0.00	0.00	0.00	0.00	0.00	0.00	0.00	0.00
CT.5610.10515 EXECUTIVE ASSISTANT TO COMMISSIONER AVIATION & TRANSPORTATION	27,184.44	0.00	0.00	0.00	0.00	0.00	0.00	0.00	0.00
CT.5610.11000 ACCOUNT CLERK	35,094.00	37,728.53	37,100.00	37,100.00	29,087.76	0.00	42,500.00	42,500.00	42,500.00
CT.5610.11009 SENIOR AIRPORT IDENTIFICATION TECHNICIAN	0.00	0.00	0.00	0.00	0.00	54,200.00	0.00	0.00	0.00
CT.5610.11010 AIRPORT IDENTIFICATION TECHNICIAN	47,751.59	48,890.42	48,000.00	48,000.00	35,904.00	0.00	50,000.00	50,000.00	50,000.00
CT.5610.11014 AIRPORT OPERATIONS DIRECTOR	3,730.92	82,378.10	80,900.00	80,900.00	60,494.50	84,200.00	84,200.00	84,200.00	84,200.00
CT.5610.11015 AIRPORT OPERATIONS SUPERVISOR	76,730.11	0.00	0.00	0.00	0.00	0.00	0.00	0.00	0.00
CT.5610.11017 AIRPORT FACILITIES SUPERVISOR	56,406.33	78,611.97	80,900.00	80,900.00	60,494.47	84,200.00	84,200.00	84,200.00	84,200.00
CT.5610.11025 AIRPORT ADMINISTRATION SUPERVISOR	80,461.03	82,378.10	80,900.00	80,900.00	82,908.34	84,200.00	0.00	0.00	0.00
CT.5610.11026 AIRPORT ADMINISTRATIVE ASSISTANT	63,562.13	68,330.38	67,100.00	67,100.00	52,687.35	54,700.00	77,500.00	77,500.00	77,500.00
CT.5610.11027 AIRPORT SPECIAL EVENTS COORD CT.5610.11735	421.70	58,679.57	60,500.00	60,500.00	44,022.15	66,100.00	66,100.00	66,100.00	66,100.00

Report Date: 10/14/2015

Account Table:
Alt. Sort Table:

TOWN OF ISLIP Budget Preparation Publication

Page 183 of 314
Prepared By: JLUDWIG

BUD4050 1.0

Account Description		2013 Actual	2014 Actual	Original 2015 Budget	Adjusted 2015 Budget	2015 Actual Per 1-9	2016 DEPT REQ Stage	2016 COMP MTGS Stage	2016 TENT BUD Stage	2016 PREL BUD Stage
Fund CT	MAC ARTHU	JR AIRPORT								
Type E	Expense									
Dept 5610	L. I. MAC A	RTHUR AIRPORT								
Group 1	PERSONAL	SERVICES								
CT.5610.11735 HAZARDOUS MATERIAL CO	ORDINATOR	67,057.89	57,078.12	0.00	0.00	0.00	0.00	0.00	0.00	0.00
CT.5610.11940 NEIGHBORHOOD AIDE		50,141.35	51,342.89	50,400.00	50,400.00	40,894.78	0.00	0.00	0.00	0.00
CT.5610.12080 PRINCIPAL ACCOUNT CLER	K	70,607.77	72,291.61	71,000.00	71,000.00	53,087.23	73,900.00	73,900.00	73,900.00	73,900.00
CT.5610.12125 PRINCIPAL CLERK TYPIST		0.00	0.00	0.00	0.00	0.00	49,200.00	0.00	0.00	0.00
CT.5610.12460 SENIOR ACCOUNT CLERK		54,417.28	33,773.42	0.00	0.00	0.00	46,800.00	0.00	0.00	0.00
CT.5610.12660 SENIOR CLERK TYPIST		121,867.84	131,017.29	87,200.00	129,496.36	99,297.00	92,200.00	138,300.00	138,300.00	138,300.00
CT.5610.15000 AIRPORT FIRE SAFETY OFF	ICER	901,722.40	867,506.81	929,225.00	816,825.00	581,516.40	914,700.00	862,850.00	862,850.00	862,850.00
CT.5610.15005 AIRPORT CONSTRUCTION S	SUPERVISOR	73,350.69	74,486.37	73,100.00	73,100.00	54,406.76	76,100.00	76,100.00	76,100.00	76,100.00
CT.5610.15006 ASSIST. AIRPORT CONSTRU SUPERVISOR	JCTION	0.00	47,257.27	60,800.00	60,800.00	45,441.02	63,200.00	63,200.00	63,200.00	63,200.00
CT.5610.15008 AIRPORT CUSTODIAL SUPE	RVISOR	73,350.71	74,460.00	73,100.00	73,100.00	54,699.31	76,100.00	76,100.00	76,100.00	76,100.00
CT.5610.15010 AIRPORT LIGHTING SPECIA	LIST	55,974.81	61,314.80	0.00	0.00	0.00	0.00	0.00	0.00	0.00
CT.5610.15011 ASSISTANT AIRPORT LIGHT SPECIALIST	ING	600.00	0.00	0.00	0.00	0.00	0.00	0.00	0.00	0.00
CT.5610.15040 AIRPORT MAINTENANCE SU	JPERVISOR	16,901.08	0.00	0.00	0.00	0.00	0.00	0.00	0.00	0.00
CT.5610.15060 AIRPORT SECURITY GUARD)	1,240,396.87	1,188,512.82	1,124,000.00	1,124,000.00	847,865.84	1,168,000.00	1,168,000.00	1,168,000.00	1,168,000.00
CT.5610.15080 AIRPORT SECURITY SUPER	RVISOR	72,750.70	74,486.45	73,100.00	73,100.00	54,699.37	76,100.00	76,100.00	76,100.00	76,100.00
CT.5610.15190 AUTOMOTIVE MECHANIC II		600.00	0.00	0.00	0.00	0.00	0.00	0.00	0.00	0.00
CT.5610.15192 AUTOMOTIVE MECHANIC III		55,856.89	57,192.03	56,200.00	56,200.00	41,998.32	58,400.00	58,400.00	58,400.00	58,400.00
CT.5610.15260										

Report Date: 10/14/2015

Account Table:
Alt. Sort Table:

TOWN OF ISLIP Budget Preparation Publication

BUD4050 1.0 Page 184 of 314 Prepared By: JLUDWIG

Account Description		2013 Actual	2014 Actual	Original 2015 Budget	Adjusted 2015 Budget	2015 Actual Per 1-9	2016 DEPT REQ Stage	2016 COMP MTGS Stage	2016 TENT BUD Stage	2016 PREL BUD Stage
Fund CT	MAC ARTHUR AI	RPORT								
Type E	Expense									
Dept 5610	L. I. MAC ARTHU	UR AIRPORT								
Group 1	PERSONAL SERV	VICES								
CT.5610.15260 CHIEF AIRPORT FIRE SAFETY	OFFICER	63,754.73	6,465.98	54,825.00	54,825.00	22,452.48	66,800.00	66,800.00	66,800.00	66,800.00
CT.5610.15300 CUSTODIAL WORKER III		61,284.15	62,060.22	60,800.00	60,800.00	45,441.00	63,200.00	63,200.00	63,200.00	63,200.00
CT.5610.15320 CUSTODIAL WORKER I		535,060.56	454,617.78	464,500.00	464,500.00	293,881.46	462,400.00	410,600.00	410,600.00	410,600.00
CT.5610.15321 CUSTODIAL WORKER II		100,040.39	100,873.97	99,000.00	99,000.00	69,809.03	103,000.00	51,500.00	51,500.00	51,500.00
CT.5610.15660 LABORER		0.00	0.00	0.00	0.00	0.00	0.00	12,950.00	12,950.00	12,950.00
CT.5610.15700 MAINTENANCE MECHANIC I		237,684.77	214,472.20	281,250.00	248,650.00	125,624.23	242,900.00	120,350.00	120,350.00	120,350.00
CT.5610.15720 MAINTENANCE MECHANIC II		178,397.32	158,718.91	158,100.00	158,100.00	102,134.07	164,400.00	109,600.00	109,600.00	109,600.00
CT.5610.15740 MAINTENANCE MECHANIC III		172,370.81	171,576.16	168,600.00	201,200.00	141,460.34	335,200.00	218,400.00	218,400.00	218,400.00
CT.5610.15741 MAINTENANCE MECHANIC IV		61,038.24	61,762.45	60,800.00	60,800.00	45,441.02	63,200.00	63,200.00	63,200.00	63,200.00
CT.5610.15743 MAINTENANCE MECHANIC IV	ZONE	73,350.75	74,486.45	73,100.00	73,100.00	54,699.34	76,100.00	76,100.00	76,100.00	76,100.00
CT.5610.15840 AIRPORT SENIOR FIRE SAFET	Y OFFICER	17,120.48	64,985.71	39,525.00	151,925.00	65,391.20	60,800.00	60,800.00	60,800.00	60,800.00
CT.5610.15850 SENIOR AIRPORT SECURITY (GUARD	246,146.25	248,903.15	243,200.00	243,200.00	182,245.24	252,800.00	252,800.00	252,800.00	252,800.00
CT.5610.15855 PRINCIPAL AIRPORT SECURIT	Y GUARD	600.00	0.00	0.00	0.00	0.00	0.00	0.00	0.00	0.00
CT.5610.19600 NIGHT DIFFERENTIAL		176,659.81	183,020.37	176,214.00	176,214.00	129,410.02	179,740.00	179,740.00	179,740.00	179,740.00
CT.5610.19650 OVERTIME		373,636.54	387,741.76	350,000.00	218,600.04	203,953.67	357,000.00	357,000.00	357,000.00	357,000.00
CT.5610.19655 OUT OF CLASSIFICATION		0.00	1,923.44	0.00	10,000.00	2,779.90	10,000.00	10,000.00	10,000.00	10,000.00
CT.5610.19750 SNOW OVERTIME		249,589.74	254,312.64	150,000.00	290,451.23	290,451.23	296,300.00	296,300.00	296,300.00	296,300.00
CT.5610.19990 PART TIME REGULAR		66,890.23	45,191.90	50,000.00	50,000.00	31,985.23	129,975.00	85,333.00	85,333.00	85,333.00

Report Date: 10/14/2015

Account Table:

TOWN OF ISLIP Budget Preparation Publication

BUD4050 1.0 Page 185 of 314 Prepared By: JLUDWIG

Alt. Sort Table:

C ARTHUR AIRPORT		Budget	Budget	Per 1-9	Stage	Stage	Stage	PREL BUD Stage
33,623.70	26,185.44	20,000.00	20,000.00	25,920.30	20,000.00	63,284.00	63,284.00	63,284.00
<u> </u>	6 000 227 57	E 909 020 00	E 947 000 27	4 274 475 52	6 240 115 00	5 729 407 00	5 729 407 00	5,738,407.00
, ,		3,000,939.00	3,017,990.27	4,274,175.52	0,249,115.00	3,730,407.00	3,730,407.00	3,730,407.00
JIPMENT & CAPITAL OUTL	AY							
639.00	0.00	0.00	0.00	0.00	0.00	0.00	0.00	0.00
3,194.57	2,902.80	6,000.00	19,380.00	18,480.00	5,000.00	5,000.00	5,000.00	5,000.00
0.00	0.00	2,500.00	3,000.00	2,751.00	4,670.00	4,670.00	4,670.00	4,670.00
3,833.57	2,902.80	8,500.00	22,380.00	21,231.00	9,670.00	9,670.00	9,670.00	9,670.00
NTRACTUAL EXPENSE								
3,146.61	2,958.18	5,000.00	5,354.75	3,059.97	5,350.00	5,000.00	5,000.00	5,000.00
333.50	723.65	600.00	600.00	452.30	1,500.00	1,500.00	1,500.00	1,500.00
9,199.61	9,442.43	11,000.00	11,000.00	9,072.37	11,000.00	11,000.00	11,000.00	11,000.00
71,254.78	82,535.86	99,000.00	103,000.00	30,455.84	103,000.00	90,000.00	90,000.00	90,000.00
60,907.38	103,156.69	111,224.00	81,097.00	31,316.33	107,224.00	103,000.00	103,000.00	103,000.00
. 72,527.16	89,515.44	80,300.00	135,778.41	113,342.14	105,779.00	105,779.00	105,779.00	105,779.00
6,509.79	0.00	0.00	64,254.00	10,678.55	5,000.00	5,000.00	5,000.00	5,000.00
772.00	533.88	2,000.00	2,000.00	1,154.11	2,000.00	2,000.00	2,000.00	2,000.00
53,465.46	50,745.37	59,300.00	35,891.83	18,887.35	33,000.00	33,000.00	33,000.00	33,000.00
	MAC ARTHUR AIRPORT RSONAL SERVICES 33,623.70 6,247,817.08 JIPMENT & CAPITAL OUTL 639.00 3,194.57 0.00 3,833.57 NTRACTUAL EXPENSE 3,146.61 333.50 9,199.61 71,254.78 60,907.38 72,527.16 6,509.79 772.00	33,623.70 26,185.44 6,247,817.08 6,000,337.57 6,247,817.08 6,000,337.57 639.00 0.00 3,194.57 2,902.80 0.00	MAC ARTHUR AIRPORT RSONAL SERVICES 33,623.70 26,185.44 20,000.00 6,247,817.08 6,000,337.57 5,808,939.00 JIPMENT & CAPITAL OUTLAY 639.00 0.00 0.00 3,194.57 2,902.80 6,000.00 0.00 0.00 2,500.00 3,833.57 2,902.80 8,500.00 NTRACTUAL EXPENSE 3,146.61 2,958.18 5,000.00 9,199.61 9,442.43 11,000.00 71,254.78 82,535.86 99,000.00 71,254.78 82,535.86 99,000.00 60,907.38 103,156.69 111,224.00 72,527.16 89,515.44 80,300.00 6,509.79 0.00 0.00 772.00 533.88 2,000.00	MAC ARTHUR AIRPORT RSONAL SERVICES 33,623.70 26,185.44 20,000.00 20,000.00 6,247,817.08 6,000,337.57 5,808,939.00 5,817,990.27 JIPMENT & CAPITAL OUTLAY 639.00 0.00 0.00 0.00 19,380.00 0.00 0.00 2,500.00 3,000.00 3,833.57 2,902.80 8,500.00 22,380.00 NTRACTUAL EXPENSE 3,146.61 2,958.18 5,000.00 5,354.75 333.50 723.65 600.00 600.00 9,199.61 9,442.43 11,000.00 11,000.00 71,254.78 82,535.86 99,000.00 103,000.00 60,907.38 103,156.69 111,224.00 81,097.00 - 72,527.16 89,515.44 80,300.00 135,778.41 6,509.79 0.00 0.00 64,254.00 772.00 533.88 2,000.00 2,000.00	MAC ARTHUR AIRPORT RSONAL SERVICES 33,623.70 26,185.44 20,000.00 20,000.00 25,920.30 6,247,817.08 6,000,337.57 5,808,939.00 5,817,990.27 4,274,175.52 JIPMENT & CAPITAL OUTLAY 639.00 0.00 0.00 0.00 0.00 0.00 3,194.57 2,902.80 6,000.00 19,380.00 18,480.00 0.00 0.00 2,500.00 3,000.00 2,751.00 NTRACTUAL EXPENSE 3,146.61 2,958.18 5,000.00 5,354.75 3,059.97 333.50 723.65 600.00 600.00 452.30 9,199.61 9,442.43 11,000.00 11,000.00 9,072.37 71,254.78 82,535.86 99,000.00 103,000.00 30,455.84 60,907.38 103,156.69 111,224.00 81,097.00 31,316.33 - 72,527.16 89,515.44 80,300.00 135,778.41 113,342.14 6,509.79 0.00 0.00 64,254.00 10,678.55 772.00 533.88 2,000.00 2,000.00 1,154.11	MAC ARTHUR AIRPORT RONAL SERVICES 33,623.70	MAC ARTHUR AIRPORT ISONAL SERVICES 33,623.70	MAC ARTHUR AIRPORT

Report Date: 10/14/2015

Account Table:
Alt. Sort Table:

TOWN OF ISLIP Budget Preparation Publication

BUD4050 1.0 Page 186 of 314 Prepared By: JLUDWIG

Account Description	2013 Actual		Original 2015 Budget	Adjusted 2015 Budget	2015 Actual Per 1-9	2016 DEPT REQ Stage	2016 COMP MTGS Stage	2016 TENT BUD Stage	2016 PREL BUD Stage
Fund CT	MAC ARTHUR AIRPORT								
Type E	Expense								
Dept 5610	L. I. MAC ARTHUR AIRPORT	Γ							
Group 4	CONTRACTUAL EXPENSE								
CT.5610.41701 FIRE EXTINGUISHERS/INSPEC	CTIONS 2,677.01	2,945.85	3,200.00	700.00	421.50	3,200.00	3,200.00	3,200.00	3,200.00
CT.5610.41720 FIRE RESCUE SUPPLIES	7,401.21	11,822.80	10,000.00	10,927.92	8,113.07	12,114.00	12,114.00	12,114.00	12,114.00
CT.5610.41840 SAND,SALT, AND CHEMICALS	38,749.31	85,806.34	87,300.00	67,300.00	10,956.00	86,000.00	86,000.00	86,000.00	86,000.00
CT.5610.43700 AIRPORT LIAB INSURANCE	99,540.00	99,450.00	108,000.00	108,000.00	96,176.00	108,000.00	108,000.00	108,000.00	108,000.00
CT.5610.44041 ADVERTISING	158,865.10	215,267.39	270,000.00	270,000.00	134,990.38	300,000.00	300,000.00	300,000.00	300,000.00
CT.5610.44042 PRINTING/STICKERS/FORMS	ETC 1,862.50	1,204.00	2,000.00	2,000.00	561.00	2,000.00	2,000.00	2,000.00	2,000.00
CT.5610.44111 PROPERTY REPAIR	5,091.06	10,134.35	10,200.00	8,272.08	6,341.73	10,200.00	10,200.00	10,200.00	10,200.00
CT.5610.44116 FIELD MAINTENANCE	74,026.78	76,770.37	89,000.00	89,619.69	58,960.94	90,000.00	90,000.00	90,000.00	90,000.00
CT.5610.44117 BUILDING MAINTENANCE	58,482.42	60,692.37	90,000.00	66,810.00	26,890.55	90,000.00	90,000.00	90,000.00	90,000.00
CT.5610.44120 EQUIPMENT REPAIR	506.03	19,374.95	27,100.00	42,100.00	30,888.62	42,100.00	27,100.00	27,100.00	27,100.00
CT.5610.44121 RADIO REPAIR	7,018.88	6,899.17	10,100.00	10,100.00	5,418.45	14,000.00	10,100.00	10,100.00	10,100.00
CT.5610.44162 UNIFORMS FIRE RESCUE	15,926.21	2,778.63	10,500.00	12,908.17	12,908.17	18,750.00	18,750.00	18,750.00	18,750.00
CT.5610.44163 UNIFORMS - AIRPORT LE	18,000.65	14,841.15	20,000.00	6,005.00	5,972.00	20,000.00	20,000.00	20,000.00	20,000.00
CT.5610.44164 A.S.C. FINGERPRINTING	5,609.00	7,587.00	8,000.00	8,000.00	5,261.00	8,000.00	8,000.00	8,000.00	8,000.00
CT.5610.44171 UNIFORMS & SAFETY EQUIPM	MENT 994.55	894.95	0.00	0.00	0.00	0.00	0.00	0.00	0.00
CT.5610.44175 SAFETY TRAINING	2,635.05	99.99	2,200.00	700.00	378.50	2,200.00	2,200.00	2,200.00	2,200.00
CT.5610.44300 SERVICE CONTRACTS	81,455.91	126,294.34	169,000.00	172,825.85	96,090.32	256,200.00	178,600.00	178,600.00	178,600.00
CT.5610.44310 FIRE / AMBULANCE PROTECT	TION 29,705.00	51,020.00	46,000.00	46,000.00	22,306.00	46,000.00	46,000.00	46,000.00	46,000.00

Report Date: 10/14/2015

Account Table:
Alt. Sort Table:

TOWN OF ISLIP Budget Preparation Publication

BUD4050 1.0 Page 187 of 314 Prepared By: JLUDWIG

Account Description	2013 Actual	2014 Actual	Original 2015 Budget	Adjusted 2015 Budget	2015 Actual Per 1-9	2016 DEPT REQ Stage	2016 COMP MTGS Stage	2016 TENT BUD Stage	2016 PREL BUD Stage
Fund CT Type E Dept 5610 Group 4	MAC ARTHUR AIRPORT Expense L. I. MAC ARTHUR AIRPORT CONTRACTUAL EXPENSE								
CT.5610.45000 OUTSIDE PROFESSIONAL	84,840.25	85,530.13	291,000.00	283,000.00	141,101.16	300,000.00	300,000.00	300,000.00	300,000.00
CT.5610.45045 ADMINISTRATIVE CHARGES	1,113,368.00	1,055,006.00	1,153,667.00	1,153,667.00	576,833.50	1,125,874.00	1,125,874.00	1,125,874.00	1,125,874.00
CT.5610.45102 OUTSIDE PROFESSIONAL / SE	ECURITY 778,367.03	655,492.42	760,000.00	756,174.15	443,277.24	760,000.00	760,000.00	760,000.00	760,000.00
CT.5610.45350 EDUCATION & SEMINARS	1,083.00	1,110.00	2,400.00	2,700.00	922.75	15,640.00	15,640.00	15,640.00	15,640.00
CT.5610.46900 MISCELLANEOUS & TRAVEL	25,227.07	19,722.40	26,000.00	39,115.00	30,908.03	26,000.00	35,000.00	35,000.00	35,000.00
CT.5610.48156 MSW AIRPORT	7,924.50	7,307.00	11,000.00	11,000.00	3,240.75	11,000.00	11,000.00	11,000.00	11,000.00
CT.5610.48800 HURRICANE COSTS	4,938.10	0.00	0.00	0.00	0.00	0.00	0.00	0.00	0.00
Total Group 4 CONTRACTUAL EXPENSE									
	2,902,410.91	2,957,663.10	3,575,091.00	3,606,900.85	1,937,336.62	3,721,131.00	3,616,057.00	3,616,057.00	3,616,057.00
Total Dept 5610 L. I. MAC ARTHUR AIRPORT									
	9,154,061.56	8,960,903.47	9,392,530.00	9,447,271.12	6,232,743.14	9,979,916.00	9,364,134.00	9,364,134.00	9,364,134.00

Report Date: 10/14/2015

Account Table:
Alt. Sort Table:

TOWN OF ISLIP Budget Preparation Publication

BUD4050 1.0 Page 188 of 314 Prepared By: JLUDWIG

Account Description	2013 Actual	2014 Actual	Original 2015 Budget	Adjusted 2015 Budget	2015 Actual Per 1-9	2016 DEPT REQ Stage	2016 COMP MTGS Stage	2016 TENT BUD Stage	2016 PREL BUD Stage
Fund CT Type E Dept 9010 Group 8	MAC ARTHUR AIRPORT Expense EMPLOYEE BENEFITS EMPLOYEE BENEFITS								
CT.9010.80010 STATE RETIREMENT CT.9010.80020	857,297.60	917,576.95	1,100,000.00	1,100,000.00	226,871.67	1,250,000.00	1,250,000.00	1,250,000.00	1,250,000.00
SOCIAL SECURITY TAX CT.9010.80030 UNIFORM ALLOWANCE	490,959.03 19,912.50	469,572.58 18,000.00	465,230.00 19,800.00	465,230.00 19,800.00	332,742.03 9,000.00	526,000.00	481,000.00	481,000.00	481,000.00
CT.9010.80040 HOSP & MEDICAL INSURANCE CT.9010.80050	1,959,377.06	1,867,308.21	2,208,000.00	2,208,000.00	1,308,356.68	2,000,000.00	2,150,000.00	2,150,000.00	2,150,000.00
WELFARE PAYMENTS CT.9010.80060 UNEMPLOYMENT INSURANCE	65,351.84 4,708.00	66,846.12 18,958.75	71,750.00 22,000.00	71,750.00 22,000.00	43,542.24	73,000.00	73,000.00 22,000.00	73,000.00 22,000.00	73,000.00 22,000.00
Total Group 8 EMPLOYEE BENEFITS	3,397,606.03	3,358,262.61	3,886,780.00	3,886,780.00	1,920,512.62	3,871,000.00	3,976,000.00	3,976,000.00	3,976,000.00
Total Dept 9010 EMPLOYEE BENEFITS	3,397,606.03	3,358,262.61	3,886,780.00	3,886,780.00	1,920,512.62	3,871,000.00	3,976,000.00	3,976,000.00	3,976,000.00

Report Date: 10/14/2015

Account Table:

TOWN OF ISLIP
Budget Preparation Publication

BUD4050 1.0 Page 189 of 314 Prepared By: JLUDWIG

Alt. Sort Table:

Account Description		2013 Actual	2014 Actual	Original 2015 Budget	Adjusted 2015 Budget	2015 Actual Per 1-9	2016 DEPT REQ Stage	2016 COMP MTGS Stage	2016 TENT BUD Stage	2016 PREL BUD Stage
Fund CT Type E Dept 9089 Group 1	Expense	JR AIRPORT PLOYEE BENEFITS SERVICES								
CT.9089.19001 SEVER/TERM/PROM ALLOV	VANCE	0.00	0.00	75,000.00	75,000.00	0.00	65,000.00	65,000.00	65,000.00	65,000.00
Total Group 1 PERSONAL SERVICES		0.00	0.00	75,000.00	75,000.00	0.00	65,000.00	65,000.00	65,000.00	65,000.00
Total Dept 9089 OTHER EMPLOYEE BENEF	ITS									
		0.00	0.00	75,000.00	75,000.00	0.00	65,000.00	65,000.00	65,000.00	65,000.00

Report Date: 10/14/2015

Account Table:

Alt. Sort Table:

TOWN OF ISLIP Budget Preparation Publication

BUD4050 1.0 Page 190 of 314 Prepared By: JLUDWIG

Account Description		2013 Actual	2014 Actual	Original 2015 Budget	Adjusted 2015 Budget	2015 Actual Per 1-9	2016 DEPT REQ Stage	2016 COMP MTGS Stage	2016 TENT BUD Stage	2016 PREL BUD Stage
Fund CT Type E Dept 9510 Group 9	MAC ARTHUR AIRPOR Expense INTERFUND TRANSFE TRANSFERS									,
CT.9510.90100 TRANS TO WORK/COMP - CS(CT.9510.90150 TRAN TO SELF INS CS01	000,0	580.50 175.00	254,187.60 161,372.00	480,922.00 307,540.00	480,922.00 307,540.00	240,461.00 153,770.00	409,308.00 266,885.00	409,308.00 266,885.00	409,308.00 266,885.00	409,308.00 266,885.00
Total Group 9 TRANSFERS	423,0)55.50	415,559.60	788,462.00	788,462.00	394,231.00	676,193.00	676,193.00	676,193.00	676,193.00
Total Dept 9510 INTERFUND TRANSFERS	423,0	055.50	415,559.60	788,462.00	788,462.00	394,231.00	676,193.00	676,193.00	676,193.00	676,193.00

Report Date: 10/14/2015

14/2015

TOWN OF ISLIP
Budget Preparation Publication

BUD4050 1.0 Page 191 of 314 Prepared By: JLUDWIG

Account Table:
Alt. Sort Table:

Account Description		2013 Actual	2014 Actual	Original 2015 Budget	Adjusted 2015 Budget	2015 Actual Per 1-9	2016 DEPT REQ Stage	2016 COMP MTGS Stage	2016 TENT BUD Stage	2016 PREL BUD Stage
Fund CT	MAC ARTHUR									
Type E	Expense									
Dept 9730	DEBT SERVIC	E								
Group 6	PRINCIPAL OF	N INDEBTEDNES	S							
CT.9730.60010 SERIAL BONDS - PRINCIPAL		712,410.61	743,983.97	780,850.00	780,850.00	113,713.00	817,880.00	897,000.00	897,000.00	897,000.00
Total Group 6 PRINCIPAL ON INDEBTEDNE	SS									
	_	712,410.61	743,983.97	780,850.00	780,850.00	113,713.00	817,880.00	897,000.00	897,000.00	897,000.00
Group 7	INTEREST ON	INDEBTEDNESS	5							
CT.9730.70010 SERIAL BONDS INTEREST		211,304.48	188,660.60	165,016.00	165,016.00	75,087.45	114,915.00	150,000.00	150,000.00	150,000.00
Total Group 7 INTEREST ON INDEBTEDNES	SS									
	_	211,304.48	188,660.60	165,016.00	165,016.00	75,087.45	114,915.00	150,000.00	150,000.00	150,000.00
Total Dept 9730 DEBT SERVICE										
	_	923,715.09	932,644.57	945,866.00	945,866.00	188,800.45	932,795.00	1,047,000.00	1,047,000.00	1,047,000.00
Total Type E Expense										
·	-	13,919,707.84	13,688,716.86	15,109,315.00	15,164,056.12	8,751,302.55	15,524,904.00	15,148,927.00	15,148,927.00	15,148,927.00
Total Fund CT MAC ARTHUR AIRPORT										
	_	1,227,402.39	659,070.19	0.00	19,562.85	(861,972.77)	0.00	0.00	0.00	0.00

Report Date: 10/14/2015

Account Table:
Alt. Sort Table:

TOWN OF ISLIP Budget Preparation Publication

BUD4050 1.0 Page 192 of 314 Prepared By: JLUDWIG

Account Description	2013 Actual	2014 Actual	Original 2015 Budget	Adjusted 2015 Budget	2015 Actual Per 1-9	2016 DEPT REQ Stage	2016 COMP MTGS Stage	2016 TENT BUD Stage	2016 PREL BUD Stage
Fund DB HIGHWAY									J
Type R Revenue									
Group									
DB.0000.01001.06 REAL ESTATE TAXES.REAL ESTATE TAXES	21,461,086.00	18,058,921.00	17,380,437.00	17,380,437.00	17,380,437.00	28,046,745.00	18,158,420.00	18,158,420.00	18,158,420.00
DB.0000.01002.09 APPRO F BAL.GENERAL	0.00	0.00	2,775,750.00	5,025,750.00	0.00	0.00	0.00	0.00	0.00
DB.0000.01004.09 APPROPRIATED RESERVES.GENERAL	0.00	0.00	0.00	0.00	0.00	0.00	350,000.00	350,000.00	350,000.00
DB.0000.02401.07 INTEREST EARNINGS.D.P.W.	44,380.53	55,889.08	34,200.00	34,200.00	11,624.86	15,300.00	15,300.00	15,300.00	15,300.00
DB.0000.02414.09 IDA REC.(IN LIEU OF TXS TOWN).GENERAL	401,672.36	346,193.27	340,000.00	340,000.00	347,980.62	340,000.00	340,000.00	340,000.00	340,000.00
DB.0000.02415.09 IDA REC. (IN LIEU OF TXS-CTY).GENERAL	47,482.82	41,529.80	47,000.00	47,000.00	0.00	40,000.00	40,000.00	40,000.00	40,000.00
DB.0000.02560.05 ST OPENING PERMITS.PLANNING	235,200.00	0.00	0.00	0.00	0.00	0.00	0.00	0.00	0.00
DB.0000.02560.07 ST OPENING PERMITS.D.P.W.	108,150.00	285,170.00	175,000.00	175,000.00	234,702.00	200,000.00	200,000.00	200,000.00	200,000.00
DB.0000.02651.07 WASTE OIL SALES.D.P.W.	92.25	0.00	0.00	0.00	0.00	0.00	0.00	0.00	0.00
DB.0000.02680.09 INS. RECOVERIES.GENERAL	0.00	0.00	5,000.00	5,000.00	0.00	0.00	0.00	0.00	0.00
DB.0000.02682.09 HEALTH INSURANCE EMPLOYEE CONTRIBUTION.GENERAL	22,782.90	31,920.40	31,000.00	31,000.00	28,652.50	38,000.00	38,000.00	38,000.00	38,000.00
DB.0000.02690.07 DEMOLITION REIMB. D.P.W.	62,593.11	302,207.83	50,000.00	50,000.00	63,385.57	60,000.00	60,000.00	60,000.00	60,000.00
DB.0000.02701.07 REFUND PRIOR YEAR.D.P.W.	628.98	7,103.02	0.00	0.00	1,694.07	0.00	0.00	0.00	0.00
DB.0000.02701.09 REFUND PRIOR YEAR EXPENSES.GENERAL	0.00	0.00	0.00	0.00	3,858.17	0.00	0.00	0.00	0.00
DB.0000.02702.07 REIMBSMT FM RES RECOVERY.D.P.W.	0.00	0.00	160,000.00	160,000.00	0.00	130,000.00	100,000.00	100,000.00	100,000.00
DB.0000.02770.07 MISCELLANEOUS INCOME.D.P.W.	5,353.36	27,598.87	0.00	0.00	21,548.15	5,000.00	5,000.00	5,000.00	5,000.00
DB.0000.02990.07 SCHOOL REIMBURSEMENT - GAS.D.P.W.	231,308.16	189,965.01	200,000.00	200,000.00	85,431.72	170,000.00	170,000.00	170,000.00	170,000.00

Report Date: 10/14/2015

Account Table:

TOWN OF ISLIP Budget Preparation Publication Fiscal Year: 2016 Period From: 1 To: 9

BUD4050 1.0 Page 193 of 314 Prepared By: JLUDWIG

Alt. Sort Table:

Account Description	2013 Actual	2014 Actual	Original 2015 Budget	Adjusted 2015 Budget	2015 Actual Per 1-9	2016 DEPT REQ Stage	2016 COMP MTGS Stage	2016 TENT BUD Stage	2016 PREL BUD Stage
Fund DB HIGHWA	<u> </u>								
Type R Revenue									
Group									
DB.0000.02991.07 FIRE REIMBURSEMENT - GAS.D.P.W.	76,809.27	56,142.51	55,000.00	55,000.00	21,007.79	45,000.00	45,000.00	45,000.00	45,000.00
DB.0000.02992.07 AMBULANCE REIMBURSEMENT - GAS.D.P.W.	120,686.75	114,174.34	100,000.00	100,000.00	53,406.43	90,000.00	90,000.00	90,000.00	90,000.00
DB.0000.02993.07 GAS REIMBURSEMENT - VILLAGES.D.P.W.	45,544.85	40,958.42	35,000.00	35,000.00	26,375.77	35,000.00	35,000.00	35,000.00	35,000.00
DB.0000.02999.07 GAS REIMBURSEMENT.D.P.W.	100,741.79	152,545.30	10,000.00	10,000.00	47,324.29	10,000.00	10,000.00	10,000.00	10,000.00
DB.0000.03507.07 STATE AID (CHIPS).D.P.W.	3,087,575.76	438,796.75	2,100,000.00	2,472,694.74	2,768,148.37	2,200,000.00	2,200,000.00	2,200,000.00	2,200,000.00
DB.0000.05031.09 INTERFUND TRANSFERS.GENERAL	1,743,293.28	1,862,172.00	4,350,000.00	4,350,000.00	402,547.80	0.00	6,350,000.00	6,350,000.00	6,350,000.00
Total Group									
	(27,795,382.17)	(22,011,287.60)	(27,848,387.00)	(30,471,081.74)	(21,498,125.11)	(31,425,045.00)	(28,206,720.00)	(28,206,720.00)	(28,206,720.00)
Total Dept 0000									
•	(27,795,382.17)	(22,011,287.60)	(27,848,387.00)	(30,471,081.74)	(21,498,125.11)	(31,425,045.00)	(28,206,720.00)	(28,206,720.00)	(28,206,720.00)
Total Type R Revenue									
	(27,795,382.17)	(22,011,287.60)	(27,848,387.00)	(30,471,081.74)	(21,498,125.11)	(31,425,045.00)	(28,206,720.00)	(28,206,720.00)	(28,206,720.00)

Report Date: 10/14/2015

Account Table:

TOWN OF ISLIP Budget Preparation Publication

BUD4050 1.0 Page 194 of 314 Prepared By: JLUDWIG

Alt. Sort Table:

Account Description	2013 Actual	2014 Actual	Original 2015 Budget	Adjusted 2015 Budget	2015 Actual Per 1-9	2016 DEPT REQ Stage	2016 COMP MTGS Stage	2016 TENT BUD Stage	2016 PREL BUD Stage
Fund DB Type E Dept 1640	HIGHWAY Expense VEHICLE MAINTENANCE								
Group 1	PERSONAL SERVICES								
DB.1640.15181 AUTOMOTIVE MECHANIC I	107,565.00	105,109.76	132,300.00	124,100.00	74,040.70	276,500.00	120,350.00	120,350.00	120,350.00
DB.1640.15190 AUTOMOTIVE MECHANIC II	107,177.05	107,275.35	105,600.00	105,600.00	78,779.36	109,600.00	109,600.00	109,600.00	109,600.00
DB.1640.15192 AUTOMOTIVE MECHANIC III	165,094.24	143,518.73	168,600.00	168,600.00	125,994.87	175,200.00	175,200.00	175,200.00	175,200.00
DB.1640.15193 AUTOMOTIVE MECHANIC IV	130,335.54	123,819.29	64,900.00	64,900.00	48,547.05	67,600.00	67,600.00	67,600.00	67,600.00
DB.1640.15194 AUTOMOTIVE MECHANIC IV-Z	ONE 0.00	8,647.08	64,900.00	73,100.00	54,699.35	76,100.00	76,100.00	76,100.00	76,100.00
DB.1640.15380 DRIVER MESSENGER	600.00	0.00	0.00	0.00	0.00	0.00	0.00	0.00	0.00
DB.1640.15660 LABORER	0.00	51,364.92	27,700.00	27,700.00	21,719.97	32,600.00	61,500.00	61,500.00	61,500.00
DB.1640.15700 MAINTENANCE MECHANIC I	50,437.41	45,984.75	49,500.00	49,500.00	5,288.66	51,500.00	51,500.00	51,500.00	51,500.00
DB.1640.15720 MAINTENANCE MECHANIC II	0.00	0.00	39,000.00	39,000.00	26,084.03	40,600.00	40,600.00	40,600.00	40,600.00
DB.1640.15740 MAINTENANCE MECHANIC III	126,296.46	57,191.96	56,200.00	56,200.00	41,998.29	58,400.00	58,400.00	58,400.00	58,400.00
DB.1640.19650 OVERTIME	50,360.13	82,515.48	50,000.00	50,000.00	39,482.50	80,000.00	80,000.00	80,000.00	80,000.00
DB.1640.19655 OUT OF CLASSIFICATION	10,320.88	15,167.98	15,000.00	15,000.00	13,484.81	17,500.00	17,500.00	17,500.00	17,500.00
DB.1640.19990 PART TIME REGULAR	0.00	0.00	18,000.00	18,000.00	0.00	25,000.00	20,000.00	20,000.00	20,000.00
DB.1640.19991 PART TIME SUMMER	0.00	2,880.00	9,000.00	9,000.00	0.00	15,000.00	10,000.00	10,000.00	10,000.00
Total Group 1 PERSONAL SERVICES	0.00	_,000.00	3,000.00	5,555.55		,	,	,	,
	748,186.71	743,475.30	800,700.00	800,700.00	530,119.59	1,025,600.00	888,350.00	888,350.00	888,350.00
Group 2	EQUIPMENT & CAPITAL OUTLA	AY							
DB.1640.22550 SHOP EQUIPMENT	2,158.64	0.00	1,000.00	1,000.00	765.90	5,500.00	5,500.00	5,500.00	5,500.00
Total Group 2	,		,	,		,			•

Report Date: 10/14/2015

Account Table:
Alt. Sort Table:

TOWN OF ISLIP Budget Preparation Publication

BUD4050 1.0 Page 195 of 314 Prepared By: JLUDWIG

Account Description	2013 Actual	2014 Actual	Original 2015 Budget	Adjusted 2015 Budget	2015 Actual Per 1-9	2016 DEPT REQ Stage	2016 COMP MTGS Stage	2016 TENT BUD Stage	2016 PREL BUD Stage
Fund DB Type E Dept 1640 Group 2	HIGHWAY Expense VEHICLE MAINTENANCE EQUIPMENT & CAPITAL OUTL	_AY	· ·	· ·		· ·	, and the second	J	<u> </u>
EQUIPMENT & CAPITAL OUT	_AY 2,158.64	0.00	1,000.00	1,000.00	765.90	5,500.00	5,500.00	5,500.00	5,500.00
Group 4	CONTRACTUAL EXPENSE								
DB.1640.41220 MOTOR VEHICLE SUPPLIES	409,102.97	380,143.46	455,000.00	452,058.67	307,974.00	500,000.00	455,000.00	455,000.00	455,000.00
DB.1640.41270 TIRES/REPAIR/SUPPLIES	59,660.70	69,215.60	70,000.00	100,000.00	74,859.66	125,000.00	125,000.00	125,000.00	125,000.00
DB.1640.41300 SMALL TOOLS & EQUIPMENT	5,460.87	2,341.43	3,000.00	3,000.00	1,013.29	3,500.00	3,500.00	3,500.00	3,500.00
DB.1640.44112 FUEL PUMP MAINTENANCE	29,431.16	38,384.95	35,000.00	35,000.00	25,374.45	75,000.00	40,000.00	40,000.00	40,000.00
DB.1640.44120 EQUIPMENT REPAIR	330,989.85	292,527.34	250,000.00	242,821.69	157,976.64	350,000.00	325,000.00	325,000.00	325,000.00
DB.1640.44168 UNIFORMS	0.00	0.00	0.00	0.00	0.00	750.00	750.00	750.00	750.00
DB.1640.46900 MISCELLANEOUS & TRAVEL	0.00	273.20	0.00	300.00	160.00	500.00	500.00	500.00	500.00
Total Group 4 CONTRACTUAL EXPENSE									
	834,645.55	782,885.98	813,000.00	833,180.36	567,358.04	1,054,750.00	949,750.00	949,750.00	949,750.00
Total Dept 1640 VEHICLE MAINTENANCE									
	1,584,990.90	1,526,361.28	1,614,700.00	1,634,880.36	1,098,243.53	2,085,850.00	1,843,600.00	1,843,600.00	1,843,600.00

Report Date: 10/14/2015

Account Table:
Alt. Sort Table:

TOWN OF ISLIP Budget Preparation Publication

BUD4050 1.0 Page 196 of 314 Prepared By: JLUDWIG

Account Description	201 Actu		Original 2015 Budget	Adjusted 2015 Budget	2015 Actual Per 1-9	2016 DEPT REQ Stage	2016 COMP MTGS Stage	2016 TENT BUD Stage	2016 PREL BUD Stage
Fund DB	HIGHWAY								
Туре Е	Expense								
Dept 1980 Group 4	MTA PAYROLL TAX CONTRACTUAL EXPENSE								
DB.1980.41234 MTA PAYROLL TAX	14,870.5	0 16,579.32	19,770.00	19,770.00	13,777.20	0.00	21,500.00	21,500.00	21,500.00
Total Group 4 CONTRACTUAL EXPENSE									
	14,870.5	0 16,579.32	19,770.00	19,770.00	13,777.20	0.00	21,500.00	21,500.00	21,500.00
Total Dept 1980 MTA PAYROLL TAX									
	14,870.5	0 16,579.32	19,770.00	19,770.00	13,777.20	0.00	21,500.00	21,500.00	21,500.00

Report Date: 10/14/2015

Account Table:

TOWN OF ISLIP
Budget Preparation Publication

BUD4050 1.0 Page 197 of 314 Prepared By: JLUDWIG

Alt. Sort Table:

Account Description		2013 Actual	2014 Actual	Original 2015 Budget	Adjusted 2015 Budget	2015 Actual Per 1-9	2016 DEPT REQ Stage	2016 COMP MTGS Stage	2016 TENT BUD Stage	2016 PREL BUD Stage
Fund DB Type E Dept 1990 Group 4	HIGHWAY Expense SPECIAL ITEM CONTRACTU									
DB.1990.46601 RENTAL BY TOWN OF PROP Total Group 4 CONTRACTUAL EXPENSE	ERTY	128,400.00	128,400.00	128,400.00	128,400.00	128,400.00	128,000.00	128,000.00	128,000.00	128,000.00
CONTRACTUAL EXPENSE	-	128,400.00	128,400.00	128,400.00	128,400.00	128,400.00	128,000.00	128,000.00	128,000.00	128,000.00
Total Dept 1990 SPECIAL ITEMS	-									
		128,400.00	128,400.00	128,400.00	128,400.00	128,400.00	128,000.00	128,000.00	128,000.00	128,000.00

Report Date: 10/14/2015

Account Table:
Alt. Sort Table:

TOWN OF ISLIP Budget Preparation Publication

BUD4050 1.0 Page 198 of 314 Prepared By: JLUDWIG

Account Description		2013 Actual	2014 Actual	Original 2015 Budget	Adjusted 2015 Budget	2015 Actual Per 1-9	2016 DEPT REQ Stage	2016 COMP MTGS Stage	2016 TENT BUD Stage	2016 PREL BUD Stage
Type E Ex	IGHWAY xpense OAD AND DF	RAINAGE IMP								
•	ERSONAL SI									
DB.5110.15280 CONSTRUCTION EQUIPMENT OP	PERATOR	118,744.30	139,267.21	168,600.00	168,600.00	125,994.86	175,200.00	175,200.00	175,200.00	175,200.00
DB.5110.15540 HEAVY EQUIPMENT OPERATOR		1,694,459.16	1,767,233.38	1,781,500.00	1,771,100.00	1,297,999.29	1,866,400.00	1,866,400.00	1,866,400.00	1,866,400.00
DB.5110.15565 HIGHWAY PROJECT INSPECTOR	1	63,093.66	64,582.26	62,700.00	73,100.00	54,699.34	76,100.00	76,100.00	76,100.00	76,100.00
DB.5110.15575 HIGHWAY CONSTRUCTION SUPE	ERVISOR	63,004.80	63,894.83	62,700.00	62,700.00	46,920.16	65,300.00	65,300.00	65,300.00	65,300.00
DB.5110.15580 HIGHWAY LABOR CREW LEADER	₹	543,783.09	565,168.43	547,200.00	547,200.00	408,985.84	568,800.00	568,800.00	568,800.00	568,800.00
DB.5110.15581 HIGHWAY LABOR CREW LEADER	R - ZONE	65,167.77	66,156.88	64,900.00	64,900.00	48,547.00	67,600.00	67,600.00	67,600.00	67,600.00
DB.5110.15582 HIGHWAY LABOR CREW LEADER COORDINATOR	₹	219,452.16	258,787.66	286,100.00	286,100.00	214,123.80	304,400.00	304,400.00	304,400.00	304,400.00
DB.5110.15660 LABORER I		81,209.91	230,960.38	441,700.00	441,700.00	205,034.50	654,800.00	486,450.00	486,450.00	486,450.00
DB.5110.15661 LABORER II		23,346.27	0.00	0.00	0.00	0.00	0.00	0.00	0.00	0.00
DB.5110.15685 MAINTENANCE CREW LEADER		45,321.76	50,316.53	62,700.00	62,700.00	46,920.16	65,300.00	65,300.00	65,300.00	65,300.00
DB.5110.15740 MAINTENANCE MECHANIC III		56,025.26	41,011.42	56,200.00	0.00	0.00	58,400.00	0.00	0.00	0.00
DB.5110.16140 TREE TRIMMER		61,489.30	53,056.12	168,600.00	118,600.00	66,927.81	214,600.00	137,200.00	137,200.00	137,200.00
DB.5110.19600 NIGHT DIFFERENTIAL		9.18	0.00	0.00	0.00	0.00	0.00	0.00	0.00	0.00
DB.5110.19650 OVERTIME		151,922.60	239,668.15	200,000.00	306,200.00	299,259.48	375,000.00	375,000.00	375,000.00	375,000.00
DB.5110.19655 OUT OF CLASSIFICATION		22,837.70	27,350.85	27,000.00	35,282.10	33,702.95	40,000.00	40,000.00	40,000.00	40,000.00
DB.5110.19990 PART TIME REGULAR		22,900.00	18,877.00	56,000.00	56,000.00	11,072.00	55,000.00	40,000.00	40,000.00	40,000.00
DB.5110.19991 PART TIME SUMMER		15,495.00	21,564.00	30,000.00	30,000.00	7,271.00	45,000.00	20,000.00	20,000.00	20,000.00
Total Group 1										

Report Date: 10/14/2015

Account Table:

Alt. Sort Table:

TOWN OF ISLIP Budget Preparation Publication

BUD4050 1.0 Page 199 of 314 Prepared By: JLUDWIG

Account Description	201 Actu		Original 2015 Budget	Adjusted 2015 Budget	2015 Actual Per 1-9	2016 DEPT REQ Stage	2016 COMP MTGS Stage	2016 TENT BUD Stage	2016 PREL BUD Stage
Fund DB Type E Dept 5110	HIGHWAY Expense ROAD AND DRAINAGE IMP								
Group 1 PERSONAL SERVICES	PERSONAL SERVICES		4.045.000.00	4 004 400 40	2.007.450.40	4 624 000 00	4 207 750 00	4 207 750 00	4 207 750 00
	3,248,261.92		4,015,900.00	4,024,182.10	2,867,458.19	4,631,900.00	4,287,750.00	4,287,750.00	4,287,750.00
Group 2	EQUIPMENT & CAPITAL OU	ITLAY							
DB.5110.22500 OTHER EQUIPMENT	0.0	0 3,818.63	0.00	48,480.00	48,480.00	50,000.00	0.00	0.00	0.00
DB.5110.22507 ROAD IMPROVEMENTS	2,158,123.0	0 2,409,574.53	2,100,000.00	2,472,694.74	1,751,288.44	2,200,000.00	2,200,000.00	2,200,000.00	2,200,000.00
DB.5110.22508 NON-PAVED ROAD IMPROVE	MENTS 377,698.9	6 0.00	60,000.00	60,000.00	1,723.44	60,000.00	60,000.00	60,000.00	60,000.00
Total Group 2 EQUIPMENT & CAPITAL OUT	.AY								
	2,535,821.9	6 2,413,393.16	2,160,000.00	2,581,174.74	1,801,491.88	2,310,000.00	2,260,000.00	2,260,000.00	2,260,000.00
Group 4	CONTRACTUAL EXPENSE								
DB.5110.41200 GAS & OIL	484,413.1	4 381,675.81	550,000.00	550,000.00	270,773.97	650,000.00	500,000.00	500,000.00	500,000.00
DB.5110.41210 DIESEL FUEL	517,316.0	2 676,572.22	750,000.00	718,234.00	285,416.92	750,000.00	725,000.00	725,000.00	725,000.00
DB.5110.41240 SWEEPER BROOM MATERIAL	99,736.2	3 121,639.38	75,000.00	75,000.00	0.00	99,000.00	99,000.00	99,000.00	99,000.00
DB.5110.41300 SMALL TOOLS & EQUIPMENT	9,305.9	2 36,686.97	10,000.00	42,066.64	35,500.34	10,000.00	10,000.00	10,000.00	10,000.00
DB.5110.41800 LUMBER	7,592.9	0.00	2,000.00	2,000.00	0.00	2,000.00	2,000.00	2,000.00	2,000.00
DB.5110.41810 HARDWARE	0.00	0.00	500.00	500.00	0.00	750.00	0.00	0.00	0.00
DB.5110.41820 CESSPOOL BLOCKS	806.4	0 4,285.28	3,500.00	3,500.00	1,119.60	3,750.00	3,750.00	3,750.00	3,750.00
DB.5110.41830 CEMENT & SUPPLIES	1,485.7	5 3,842.00	4,500.00	4,500.00	1,790.00	5,000.00	5,000.00	5,000.00	5,000.00
DB.5110.41950 DRAINAGE SUPPLIES	52,250.50	6 140,124.13	100,000.00	113,529.20	18,509.20	125,000.00	125,000.00	125,000.00	125,000.00
DB.5110.41951 GRAFFITI PAINT & SUPPLIES	3,002.6	4 0.00	0.00	0.00	0.00	10,000.00	10,000.00	10,000.00	10,000.00
DB.5110.41960 FENCING	13,351.5	2 7,206.00	5,000.00	5,000.00	0.00	50,000.00	5,000.00	5,000.00	5,000.00

Report Date: 10/14/2015

Account Table:
Alt. Sort Table:

TOWN OF ISLIP
Budget Preparation Publication

BUD4050 1.0 Page 200 of 314 Prepared By: JLUDWIG

Account	2013 Actual	2014 Actual	Original 2015 Budget	Adjusted 2015 Budget	2015 Actual Per 1-9	2016 DEPT REQ Stage	2016 COMP MTGS Stage	2016 TENT BUD Stage	2016 PREL BUD Stage
Description Fund DB Type E Dept 5110	HIGHWAY Expense ROAD AND DRAINAGE IMP	Actual	Buuget	Budget	Per 1-9	Stage	Stage	Stage	Stage
Group 4	CONTRACTUAL EXPENSE								
DB.5110.42102 GPS MAINTENANCE / USAGE	19,574.74	0.00	0.00	0.00	0.00	0.00	0.00	0.00	0.00
DB.5110.44000 PRINTING	189.00	192.70	250.00	250.00	0.00	500.00	500.00	500.00	500.00
DB.5110.44080 EQUIPMENT RENTAL	179.98	0.00	5,000.00	5,000.00	0.00	5,000.00	2,000.00	2,000.00	2,000.00
DB.5110.44168 UNIFORMS	0.00	0.00	0.00	0.00	0.00	2,250.00	2,250.00	2,250.00	2,250.00
DB.5110.44174 SAFETY & PROTECTIVE EQU	IPMENT 0.00	2,133.90	1,000.00	1,000.00	440.13	1,000.00	1,000.00	1,000.00	1,000.00
DB.5110.44300 SERVICE CONTRACTS	4,370.42	7,899.56	10,000.00	13,600.00	4,400.92	15,000.00	10,000.00	10,000.00	10,000.00
DB.5110.44303 SVC CONTRACT - TREE & ST	UMP 291,561.00	208,233.26	350,000.00	350,000.00	348,679.95	400,000.00	350,000.00	350,000.00	350,000.00
DB.5110.45000 OUTSIDE PROFESSIONAL	27,810.00	12,166.66	50,000.00	50,000.00	23,333.34	100,000.00	35,000.00	35,000.00	35,000.00
DB.5110.46900 MISCELLANEOUS & TRAVEL	9,688.21	4,701.33	5,500.00	5,500.00	4,756.39	7,500.00	7,500.00	7,500.00	7,500.00
DB.5110.48155 MSW	949,248.15	1,119,351.82	1,200,000.00	1,200,000.00	669,477.40	1,200,000.00	1,200,000.00	1,200,000.00	1,200,000.00
Total Group 4 CONTRACTUAL EXPENSE	, ,				•				
	2,491,882.58	2,726,711.02	3,122,250.00	3,139,679.84	1,664,198.16	3,436,750.00	3,093,000.00	3,093,000.00	3,093,000.00
Total Dept 5110 ROAD AND DRAINAGE IMP									
	8,275,966.46	8,747,999.28	9,298,150.00	9,745,036.68	6,333,148.23	10,378,650.00	9,640,750.00	9,640,750.00	9,640,750.00

Report Date: 10/14/2015

Account Table:
Alt. Sort Table:

TOWN OF ISLIP Budget Preparation Publication

BUD4050 1.0 Page 201 of 314 Prepared By: JLUDWIG

Account Description	2013 Actual	2014 Actual	Original 2015 Budget	Adjusted 2015 Budget	2015 Actual Per 1-9	2016 DEPT REQ Stage	2016 COMP MTGS Stage	2016 TENT BUD Stage	2016 PREL BUD Stage
Fund DB Type E Dept 5120 Group 4	HIGHWAY Expense BRIDGE MAINTENANCE CONTRACTUAL EXPENSE								
DB.5120.44110 PROPERTY REPAIR	0.00	0.00	2,500.00	2,500.00	0.00	2,500.00	0.00	0.00	0.00
Total Group 4 CONTRACTUAL EXPENSE	0.00	0.00	2,500.00	2,500.00	0.00	2,500.00	0.00	0.00	0.00
Total Dept 5120 BRIDGE MAINTENANCE									
	0.00	0.00	2,500.00	2,500.00	0.00	2,500.00	0.00	0.00	0.00

Report Date: 10/14/2015

Account Table:

TOWN OF ISLIP Budget Preparation Publication

BUD4050 1.0 Page 202 of 314 Prepared By: JLUDWIG

Alt. Sort Table:

Account Description		2013 Actual	2014 Actual	Original 2015 Budget	Adjusted 2015 Budget	2015 Actual Per 1-9	2016 DEPT REQ Stage	2016 COMP MTGS Stage	2016 TENT BUD Stage	2016 PREL BUD Stage
Fund DB Type E Dept 5130 Group 2	HIGHWAY Expense MACHINERY EQUIPMENT &	CAPITAL OUTLAY	(
DB.5130.22290 COMPUTER EQUIPMENT DB.5130.22400 HIGHWAY EQUIPMENT		0.00 8,500.00	0.00 1,962.15	1,000.00 5,000.00	1,000.00 5,000.00	0.00 4,961.99	5,000.00 10,000.00	0.00	0.00	0.00
Total Group 2 EQUIPMENT & CAPITAL OUT	_AY	8,500.00	1,962.15	6,000.00	6,000.00	4,961.99	15,000.00	10,000.00	10,000.00	10,000.00
Group 4	CONTRACTUAL	L EXPENSE								
DB.5130.41300 SMALL TOOLS & EQUIPMENT DB.5130.44120 EQUIPMENT REPAIR		7,804.05 3,010.00	14,742.31	7,500.00 5,000.00	7,500.00 5,000.00	4,935.00 184.48	6,500.00 7,500.00	6,500.00 7,500.00	6,500.00 7,500.00	6,500.00 7,500.00
Total Group 4 CONTRACTUAL EXPENSE		10,814.05	14,742.31	12,500.00	12,500.00	5,119.48	14,000.00	14,000.00	14,000.00	14,000.00
Total Dept 5130 MACHINERY		19,314.05	16,704.46	18,500.00	18,500.00	10,081.47	29,000.00	24,000.00	24,000.00	24,000.00

Report Date: 10/14/2015

Account Table:
Alt. Sort Table:

TOWN OF ISLIP Budget Preparation Publication

BUD4050 1.0 Page 203 of 314 Prepared By: JLUDWIG

Account Description	2013 Actual	2014 Actual	Original 2015 Budget	Adjusted 2015 Budget	2015 Actual Per 1-9	2016 DEPT REQ Stage	2016 COMP MTGS Stage	2016 TENT BUD Stage	2016 PREL BUD Stage
Fund DB Type E Dept 5141 Group 4	HIGHWAY Expense BRUSH AND WEED REMOVAL CONTRACTUAL EXPENSE								
DB.5141.45000 OUTSIDE PROFESSIONAL Total Group 4 CONTRACTUAL EXPENSE	0.00	0.00	4,000.00	4,000.00	0.00	4,000.00	4,000.00	4,000.00	4,000.00
	0.00	0.00	4,000.00	4,000.00	0.00	4,000.00	4,000.00	4,000.00	4,000.00
Total Dept 5141 BRUSH AND WEED REMOVA	L	0.00	4,000.00	4,000.00	0.00	4,000.00	4,000.00	4,000.00	4,000.00

Report Date: 10/14/2015

Account Table:

TOWN OF ISLIP Budget Preparation Publication

BUD4050 1.0 Page 204 of 314 Prepared By: JLUDWIG

Alt. Sort Table:

Account Description	2013 Actual		Original 2015 Budget	Adjusted 2015 Budget	2015 Actual Per 1-9	2016 DEPT REQ Stage	2016 COMP MTGS Stage	2016 TENT BUD Stage	2016 PREL BUD Stage
Fund DB Type E Dept 5142 Group 1	HIGHWAY Expense SNOW REMOVAL PERSONAL SERVICES								
DB.5142.19750 SNOW OVERTIME	777,882.18	949,689.32	750,000.00	1,250,000.00	1,230,607.12	1,250,000.00	800,000.00	800,000.00	800,000.00
Total Group 1 PERSONAL SERVICES	777,882.18	949,689.32	750,000.00	1,250,000.00	1,230,607.12	1,250,000.00	800,000.00	800,000.00	800,000.00
Group 4	CONTRACTUAL EXPENSE								
DB.5142.41980 SALT	394,831.37	888,506.22	600,000.00	517,025.55	341,824.94	525,000.00	200,000.00	200,000.00	200,000.00
DB.5142.41981 SAND	35,130.00	251,634.90	215,000.00	231,681.65	146,044.95	250,000.00	150,000.00	150,000.00	150,000.00
DB.5142.44080 EQUIPMENT RENTAL	731,005.25	1,719,830.18	850,000.00	2,752,131.29	2,326,297.61	3,000,000.00	900,000.00	900,000.00	900,000.00
Total Group 4 CONTRACTUAL EXPENSE									
	1,160,966.62	2,859,971.30	1,665,000.00	3,500,838.49	2,814,167.50	3,775,000.00	1,250,000.00	1,250,000.00	1,250,000.00
Total Dept 5142 SNOW REMOVAL									
	1,938,848.80	3,809,660.62	2,415,000.00	4,750,838.49	4,044,774.62	5,025,000.00	2,050,000.00	2,050,000.00	2,050,000.00

Report Date: 10/14/2015

Account Table:
Alt. Sort Table:

TOWN OF ISLIP Budget Preparation Publication

BUD4050 1.0 Page 205 of 314

Prepared By: JLUDWIG

Fiscal Year: 2016	Period From:	: 1 To: 9

Account Description	2013 Actual	2014 Actual	Original 2015 Budget	Adjusted 2015 Budget	2015 Actual Per 1-9	2016 DEPT REQ Stage	2016 COMP MTGS Stage	2016 TENT BUD Stage	2016 PREL BUD Stage
Fund DB Type E Dept 9010 Group 8	HIGHWAY Expense EMPLOYEE BENEFITS EMPLOYEE BENEFITS								
DB.9010.80010 STATE RETIREMENT	671,020.95	740,141.60	883,490.00	883,490.00	177,390.27	900,000.00	900,000.00	900,000.00	900,000.00
DB.9010.80020 SOCIAL SEC TAX	339,448.65	368,044.96	452,471.00	452,471.00	306,355.82	575,000.00	499,000.00	499,000.00	499,000.00
DB.9010.80040 HOSP & MEDICAL INSURANCE	3,018,594.92	2,973,598.39	3,296,000.00	3,296,000.00	2,277,945.69	3,100,000.00	3,220,000.00	3,220,000.00	3,220,000.00
DB.9010.80050 WELFARE PAYMENTS	53,468.75	58,385.00	71,250.00	71,250.00	42,660.00	68,000.00	68,000.00	68,000.00	68,000.00
DB.9010.80060 UNEMPLOYMENT INSURANCE	2,430.00	6,490.13	25,000.00	25,000.00	6,523.13	25,000.00	25,000.00	25,000.00	25,000.00
Total Group 8 EMPLOYEE BENEFITS									
	4,084,963.27	4,146,660.08	4,728,211.00	4,728,211.00	2,810,874.91	4,668,000.00	4,712,000.00	4,712,000.00	4,712,000.00
Total Dept 9010 EMPLOYEE BENEFITS									
	4,084,963.27	4,146,660.08	4,728,211.00	4,728,211.00	2,810,874.91	4,668,000.00	4,712,000.00	4,712,000.00	4,712,000.00

Report Date: 10/14/2015

Account Table:

TOWN OF ISLIP
Budget Preparation Publication

BUD4050 1.0 Page 206 of 314 Prepared By: JLUDWIG

Alt. Sort Table:

Account Description	2013 Actual	2014 Actual	Original 2015 Budget	Adjusted 2015 Budget	2015 Actual Per 1-9	2016 DEPT REQ Stage	2016 COMP MTGS Stage	2016 TENT BUD Stage	2016 PREL BUD Stage
Fund DB Type E Dept 9089 Group 1	HIGHWAY Expense OTHER EMPLOYEE BENEFITS PERSONAL SERVICES		-				-	-	
DB.9089.19001 OTHER EMPLOYEE BENEFITS	0.00	0.00	80,000.00	80,000.00	0.00	70,000.00	70,000.00	70,000.00	70,000.00
Total Group 1 PERSONAL SERVICES	0.00	0.00	80,000.00	80,000.00	0.00	70,000.00	70,000.00	70,000.00	70,000.00
Total Dept 9089 OTHER EMPLOYEE BENEFITS		0.00	80,000.00	80,000.00	0.00	70,000.00	70,000.00	70,000.00	70,000.00

Report Date: 10/14/2015

Account Table:
Alt. Sort Table:

TOWN OF ISLIP
Budget Preparation Publication

BUD4050 1.0 Page 207 of 314 Prepared By: JLUDWIG

Account Description	201: Actua		Original 2015 Budget	Adjusted 2015 Budget	2015 Actual Per 1-9	2016 DEPT REQ Stage	2016 COMP MTGS Stage	2016 TENT BUD Stage	2016 PREL BUD Stage
Fund DB Type E Dept 9510 Group 9	HIGHWAY Expense INTERFUND TRANSFERS TRANSFERS								
DB.9510.90100 TRANS TO WORK/COMP - CS DB.9510.90150 TRANS TO SELF INS CS01	02 229,443.00 158,624.00	,	334,317.00 537,444.00	334,317.00 537,444.00	167,158.50 268,722.00	372,259.00 520,611.00	372,259.00 520,611.00	372,259.00 520,611.00	372,259.00 520,611.00
Total Group 9 TRANSFERS	388,067.00	546,157.60	871,761.00	871,761.00	435,880.50	892,870.00	892,870.00	892,870.00	892,870.00
Total Dept 9510 INTERFUND TRANSFERS	388,067.00	546,157.60	871,761.00	871,761.00	435,880.50	892,870.00	892,870.00	892,870.00	892,870.00

Report Date: 10/14/2015

Account Table: Alt. Sort Table:

TOWN OF ISLIP Budget Preparation Publication

BUD4050 1.0 Page 208 of 314 Prepared By: JLUDWIG

Account Description		2013 Actual	2014 Actual	Original 2015 Budget	Adjusted 2015 Budget	2015 Actual Per 1-9	2016 DEPT REQ Stage	2016 COMP MTGS Stage	2016 TENT BUD Stage	2016 PREL BUD Stage
Fund DB Type E Dept 9730 Group 6	HIGHWAY Expense DEBT SERVI PRINCIPAL O	CE ON INDEBTEDNES	ss							
DB.9730.60010 SERIAL BONDS - PRINCIPAL		5,361,638.52	6,003,216.16	6,774,400.00	6,774,400.00	5,502,092.00	6,620,305.00	7,100,000.00	7,100,000.00	7,100,000.00
Total Group 6 PRINCIPAL ON INDEBTEDNES	SS									
		5,361,638.52	6,003,216.16	6,774,400.00	6,774,400.00	5,502,092.00	6,620,305.00	7,100,000.00	7,100,000.00	7,100,000.00
Group 7	INTEREST O	N INDEBTEDNES	S							
DB.9730.70010 SERIAL BONDS INTEREST		1,706,806.45	1,749,655.88	1,867,995.00	1,867,995.00	1,210,610.52	1,520,870.00	1,720,000.00	1,720,000.00	1,720,000.00
DB.9730.70030 BAN INTEREST		21,900.00	11,083.33	25,000.00	25,000.00	0.00	0.00	0.00	0.00	0.00
Total Group 7 INTEREST ON INDEBTEDNES	S									
		1,728,706.45	1,760,739.21	1,892,995.00	1,892,995.00	1,210,610.52	1,520,870.00	1,720,000.00	1,720,000.00	1,720,000.00
Total Dept 9730 DEBT SERVICE										
		7,090,344.97	7,763,955.37	8,667,395.00	8,667,395.00	6,712,702.52	8,141,175.00	8,820,000.00	8,820,000.00	8,820,000.00
Total Type E Expense										
		23,525,765.95	26,702,478.01	27,848,387.00	30,651,292.53	21,587,882.98	31,425,045.00	28,206,720.00	28,206,720.00	28,206,720.00
Total Fund DB HIGHWAY										
		(4,269,616.22)	4,691,190.41	0.00	180,210.79	89,757.87	0.00	0.00	0.00	0.00

Report Date: 10/14/2015

Account Table:
Alt. Sort Table:

TOWN OF ISLIP Budget Preparation Publication

BUD4050 1.0 Page 209 of 314 Prepared By: JLUDWIG

Account Description	2013 Actual	2014 Actual	Original 2015 Budget	Adjusted 2015 Budget	2015 Actual Per 1-9	2016 DEPT REQ Stage	2016 COMP MTGS Stage	2016 TENT BUD Stage	2016 PREL BUD Stage
Fund J JOI	NT SEAVIEW-OCEAN BAY								
71 .	enue								
Group									
J.0000.01001.06 REAL ESTATE TAXES.REAL ESTAT TAXES	E 121,500.00	121,500.00	137,181.00	137,181.00	137,181.00	137,181.00	137,181.00	137,181.00	137,181.00
J.0000.01002.09 APPRO F BAL.GENERAL	0.00	0.00	2,500.00	2,500.00	0.00	2,310.00	2,310.00	2,310.00	2,310.00
J.0000.02401.09 INTEREST EARNINGS.GENERAL	165.13	0.00	60.00	60.00	0.00	60.00	60.00	60.00	60.00
Total Group									
	(121,665.13)	(121,500.00)	(139,741.00)	(139,741.00)	(137,181.00)	(139,551.00)	(139,551.00)	(139,551.00)	(139,551.00)
Total Dept 0000									
•	(121,665.13)	(121,500.00)	(139,741.00)	(139,741.00)	(137,181.00)	(139,551.00)	(139,551.00)	(139,551.00)	(139,551.00)
Total Type R Revenue									
	(121,665.13)	(121,500.00)	(139,741.00)	(139,741.00)	(137,181.00)	(139,551.00)	(139,551.00)	(139,551.00)	(139,551.00)

Report Date: 10/14/2015

Account Table:
Alt. Sort Table:

TOWN OF ISLIP Budget Preparation Publication

BUD4050 1.0 Page 210 of 314 Prepared By: JLUDWIG

Account Description	2013 Actual	2014 Actual	Original 2015 Budget	Adjusted 2015 Budget	2015 Actual Per 1-9	2016 DEPT REQ Stage	2016 COMP MTGS Stage	2016 TENT BUD Stage	2016 PREL BUD Stage
Fund J Type E Dept 8160 Group 4	JOINT SEAVIEW-OCEAN BAY Expense D E C ADMINISTRATION CONTRACTUAL EXPENSE								
J.8160.45017 SOB GARB.DIST.COMMISSION J.8160.45045 ADMINISTRATIVE CHARGES	EXP 111,666.67 7,608.00	111,666.67 7,680.00	132,000.00 7,741.00	132,000.00 7,741.00	132,000.00 3,870.50	132,000.00 7,551.00	132,000.00 7,551.00	132,000.00 7,551.00	132,000.00 7,551.00
Total Group 4 CONTRACTUAL EXPENSE	119,274.67	119,346.67	139,741.00	139,741.00	135,870.50	139,551.00	139,551.00	139,551.00	139,551.00
Total Dept 8160 DECADMINISTRATION	119,274.67	119,346.67	139,741.00	139,741.00	135,870.50	139,551.00	139,551.00	139,551.00	139,551.00
Total Type E Expense	119,274.67	119,346.67	139,741.00	139,741.00	135,870.50	139,551.00	139,551.00	139,551.00	139,551.00
Total Fund J JOINT SEAVIEW-OCEAN BAY	(2,390.46)	(2,153.33)	0.00	0.00	(1,310.50)	0.00	0.00	0.00	0.00

Report Date: 10/14/2015

Account Table:
Alt. Sort Table:

TOWN OF ISLIP Budget Preparation Publication

BUD4050 1.0 Page 211 of 314 Prepared By: JLUDWIG

Account Description	20 Act	13 2014 Jal Actual	Original 2015 Budget	Adjusted 2015 Budget	2015 Actual Per 1-9	2016 DEPT REQ Stage	2016 COMP MTGS Stage	2016 TENT BUD Stage	2016 PREL BUD Stage
Fund SA01 A	AMBULANCE								
Type R	Revenue								
Group									
SA01.0000.01001.06 REAL ESTATE TAXES.REAL EST TAXES	TATE 1,042,800.	00 1,085,127.00	1,114,124.00	1,114,124.00	1,114,124.00	1,304,256.00	1,256,625.00	1,256,625.00	1,256,625.00
SA01.0000.01002.09 APPRO F BAL.GENERAL	0.	0.00	150,000.00	150,000.00	0.00	100,000.00	100,000.00	100,000.00	100,000.00
SA01.0000.02401.09 INTEREST EARNINGS.GENERAL	- 3,572.	13 1,940.02	2,300.00	2,300.00	1,105.06	1,300.00	1,300.00	1,300.00	1,300.00
SA01.0000.02414.09 IDA REC. (IN LIEU OF TXS- TWN).GENERAL	3,767.	77 4,293.54	4,000.00	4,000.00	4,174.10	4,000.00	4,000.00	4,000.00	4,000.00
Total Group									
	(1,050,139.	(1,091,360.56)	(1,270,424.00)	(1,270,424.00)	(1,119,403.16)	(1,409,556.00)	(1,361,925.00)	(1,361,925.00)	(1,361,925.00)
Total Dept 0000									
•	(1,050,139.	(1,091,360.56)	(1,270,424.00)	(1,270,424.00)	(1,119,403.16)	(1,409,556.00)	(1,361,925.00)	(1,361,925.00)	(1,361,925.00)
Total Type R									
Revenue	(1,050,139.	(1,091,360.56)	(1,270,424.00)	(1,270,424.00)	(1,119,403.16)	(1,409,556.00)	(1,361,925.00)	(1,361,925.00)	(1,361,925.00)

Report Date: 10/14/2015

Account Table:

TOWN OF ISLIP Budget Preparation Publication

BUD4050 1.0 Page 212 of 314 Prepared By: JLUDWIG

Alt. Sort Table:

Account Description		2013 Actual	2014 Actual	Original 2015 Budget	Adjusted 2015 Budget	2015 Actual Per 1-9	2016 DEPT REQ Stage	2016 COMP MTGS Stage	2016 TENT BUD Stage	2016 PREL BUD Stage
Fund SA01 Type E Dept 4541	AMBULANCE Expense BAY SHORE/BRIGHT	WATERS	AMR							
Group 4	CONTRACTUAL EXP		AWD.							
SA01.4541.40001 B.SBRIGHTWATERS CONTRA	ACT 1,150	,500.00	1,198,232.00	1,172,233.00	1,172,233.00	879,174.00	1,307,631.00	1,260,000.00	1,260,000.00	1,260,000.00
SA01.4541.45045 ADMINISTRATIVE CHARGES	67	7,283.00	76,644.00	83,191.00	83,191.00	41,595.50	83,925.00	83,925.00	83,925.00	83,925.00
Total Group 4 CONTRACTUAL EXPENSE										
	1,217	,783.00	1,274,876.00	1,255,424.00	1,255,424.00	920,769.50	1,391,556.00	1,343,925.00	1,343,925.00	1,343,925.00
Total Dept 4541 BAY SHORE/BRIGHTWATERS	AMB.									
	1,217	7,783.00	1,274,876.00	1,255,424.00	1,255,424.00	920,769.50	1,391,556.00	1,343,925.00	1,343,925.00	1,343,925.00

Report Date: 10/14/2015

Account Table:

TOWN OF ISLIP Budget Preparation Publication

BUD4050 1.0 Page 213 of 314 Prepared By: JLUDWIG

Alt. Sort Table:

Account Description		2013 Actual	2014 Actual	Original 2015 Budget	Adjusted 2015 Budget	2015 Actual Per 1-9	2016 DEPT REQ Stage	2016 COMP MTGS Stage	2016 TENT BUD Stage	2016 PREL BUD Stage
Fund SA01 Type E Dept 9010 Group 8	AMBULANCE Expense EMPLOYEE BENE EMPLOYEE BENE									
SA01.9010.80010 LOSAP		18,636.42	18,000.00	15,000.00	15,000.00	0.00	18,000.00	18,000.00	18,000.00	18,000.00
Total Group 8 EMPLOYEE BENEFITS		18,636.42	18,000.00	15,000.00	15,000.00	0.00	18,000.00	18,000.00	18,000.00	18,000.00
Total Dept 9010 EMPLOYEE BENEFITS										
Total Type E		18,636.42	18,000.00	15,000.00	15,000.00	0.00	18,000.00	18,000.00	18,000.00	18,000.00
Expense	1	,236,419.42	1,292,876.00	1,270,424.00	1,270,424.00	920,769.50	1,409,556.00	1,361,925.00	1,361,925.00	1,361,925.00
Total Fund SA01 AMBULANCE										
		186,279.52	201,515.44	0.00	0.00	(198,633.66)	0.00	0.00	0.00	0.00

Report Date: 10/14/2015

Account Table:
Alt. Sort Table:

TOWN OF ISLIP Budget Preparation Publication

BUD4050 1.0 Page 214 of 314 Prepared By: JLUDWIG

Account Description	2013 Actual	2014 Actual	Original 2015 Budget	Adjusted 2015 Budget	2015 Actual Per 1-9	2016 DEPT REQ Stage	2016 COMP MTGS Stage	2016 TENT BUD Stage	2016 PREL BUD Stage
	BULANCE enue								
SA02.0000.01001.06 REAL ESTATE TAXES.REAL ESTAT TAXES	E 1,717,000.00	1,787,265.00	1,919,046.00	1,919,046.00	1,919,046.00	1,935,359.00	2,013,812.00	2,013,812.00	2,013,812.00
SA02.0000.01002.09 APPRO F BAL.GENERAL	0.00	0.00	60,000.00	60,000.00	0.00	40,000.00	30,000.00	30,000.00	30,000.00
SA02.0000.02401.09 INTEREST EARNINGS.GENERAL	3,566.80	1,963.36	2,500.00	2,500.00	1,400.64	1,600.00	1,600.00	1,600.00	1,600.00
SA02.0000.02414.09 IDA REC. (IN LIEU OF TXS- TWN).GENERAL	67,043.73	75,200.78	62,000.00	62,000.00	78,906.90	70,000.00	70,000.00	70,000.00	70,000.00
Total Group									
	(1,787,610.53)	(1,864,429.14)	(2,043,546.00)	(2,043,546.00)	(1,999,353.54)	(2,046,959.00)	(2,115,412.00)	(2,115,412.00)	(2,115,412.00)
Total Dept 0000									
	(1,787,610.53)	(1,864,429.14)	(2,043,546.00)	(2,043,546.00)	(1,999,353.54)	(2,046,959.00)	(2,115,412.00)	(2,115,412.00)	(2,115,412.00)
Total Type R Revenue									
	(1,787,610.53)	(1,864,429.14)	(2,043,546.00)	(2,043,546.00)	(1,999,353.54)	(2,046,959.00)	(2,115,412.00)	(2,115,412.00)	(2,115,412.00)

Report Date: 10/14/2015

Account Table:

TOWN OF ISLIP Budget Preparation Publication

BUD4050 1.0 Page 215 of 314 Prepared By: JLUDWIG

Alt. Sort Table:

Account Description	2013 Actual	2014 Actual	Original 2015 Budget	Adjusted 2015 Budget	2015 Actual Per 1-9	2016 DEPT REQ Stage	2016 COMP MTGS Stage	2016 TENT BUD Stage	2016 PREL BUD Stage
Fund SA02 Type E Dept 4542 Group 4	AMBULANCE Expense BRENTWOOD AMBULANCE CONTRACTUAL EXPENSE								
SA02.4542.40002 BRENTWOOD CONTRACT SA02.4542.45045	1,773,000.00	1,870,564.00	1,903,943.00	1,903,943.00	1,427,808.00	1,903,943.00	1,972,396.00	1,972,396.00	1,972,396.00
ADMINISTRATIVE CHARGES	111,035.00	118,401.00	127,603.00	127,603.00	63,801.50	131,016.00	131,016.00	131,016.00	131,016.00
Total Group 4 CONTRACTUAL EXPENSE									
	1,884,035.00	1,988,965.00	2,031,546.00	2,031,546.00	1,491,609.50	2,034,959.00	2,103,412.00	2,103,412.00	2,103,412.00
Total Dept 4542 BRENTWOOD AMBULANCE									
	1,884,035.00	1,988,965.00	2,031,546.00	2,031,546.00	1,491,609.50	2,034,959.00	2,103,412.00	2,103,412.00	2,103,412.00

Report Date: 10/14/2015

Account Table:

TOWN OF ISLIP
Budget Preparation Publication

BUD4050 1.0 Page 216 of 314 Prepared By: JLUDWIG

Alt. Sort Table:

Account Description		2013 Actual	2014 Actual	Original 2015 Budget	Adjusted 2015 Budget	2015 Actual Per 1-9	2016 DEPT REQ Stage	2016 COMP MTGS Stage	2016 TENT BUD Stage	2016 PREL BUD Stage
Fund SA02 Type E Dept 9010 Group 8	AMBULANCE Expense EMPLOYEE BEN EMPLOYEE BEN									
SA02.9010.80010 LOSAP		7,569.67	11,000.00	12,000.00	12,000.00	0.00	12,000.00	12,000.00	12,000.00	12,000.00
Total Group 8 EMPLOYEE BENEFITS										
		7,569.67	11,000.00	12,000.00	12,000.00	0.00	12,000.00	12,000.00	12,000.00	12,000.00
Total Dept 9010 EMPLOYEE BENEFITS										
		7,569.67	11,000.00	12,000.00	12,000.00	0.00	12,000.00	12,000.00	12,000.00	12,000.00
Total Type E Expense										
·		1,891,604.67	1,999,965.00	2,043,546.00	2,043,546.00	1,491,609.50	2,046,959.00	2,115,412.00	2,115,412.00	2,115,412.00
Total Fund SA02 AMBULANCE										
		103,994.14	135,535.86	0.00	0.00	(507,744.04)	0.00	0.00	0.00	0.00

Report Date: 10/14/2015

Account Table:

TOWN OF ISLIP
Budget Preparation Publication

BUD4050 1.0 Page 217 of 314 Prepared By: JLUDWIG

Alt. Sort Table:

Account Description		2013 Actual	2014 Actual	Original 2015 Budget	Adjusted 2015 Budget	2015 Actual Per 1-9	2016 DEPT REQ Stage	2016 COMP MTGS Stage	2016 TENT BUD Stage	2016 PREL BUD Stage
Fund SA03	AMBULANCE									
Type R	Revenue									
Group										
SA03.0000.01001.06 REAL ESTATE TAXES.REAL I TAXES	ESTATE	1,096,090.00	1,128,437.00	1,230,748.00	1,230,748.00	1,230,748.00	1,230,748.00	1,230,748.00	1,230,748.00	1,230,748.00
SA03.0000.01002.09 APPRO F BAL.GENERAL		0.00	0.00	25,000.00	25,000.00	0.00	21,329.00	21,329.00	21,329.00	21,329.00
SA03.0000.02401.09 INTEREST EARNINGS.GENE	RAL	1,984.23	1,116.07	1,440.00	1,440.00	854.88	1,000.00	1,000.00	1,000.00	1,000.00
SA03.0000.02414.09 IDA REC. (IN LIEU OF TXS- TWN).GENERAL		18,062.45	20,758.06	18,000.00	18,000.00	33,062.28	22,500.00	22,500.00	22,500.00	22,500.00
Total Group										
	-	(1,116,136.68)	(1,150,311.13)	(1,275,188.00)	(1,275,188.00)	(1,264,665.16)	(1,275,577.00)	(1,275,577.00)	(1,275,577.00)	(1,275,577.00)
Total Dept 0000										
•	-	(1,116,136.68)	(1,150,311.13)	(1,275,188.00)	(1,275,188.00)	(1,264,665.16)	(1,275,577.00)	(1,275,577.00)	(1,275,577.00)	(1,275,577.00)
Total Type R Revenue										
Revenue	-	(1,116,136.68)	(1,150,311.13)	(1,275,188.00)	(1,275,188.00)	(1,264,665.16)	(1,275,577.00)	(1,275,577.00)	(1,275,577.00)	(1,275,577.00)

Report Date: 10/14/2015

Account Table:

TOWN OF ISLIP Budget Preparation Publication

BUD4050 1.0 Page 218 of 314 Prepared By: JLUDWIG

Alt. Sort Table:

Account Description	2013 Actual	2014 Actual	Original 2015 Budget	Adjusted 2015 Budget	2015 Actual Per 1-9	2016 DEPT REQ Stage	2016 COMP MTGS Stage	2016 TENT BUD Stage	2016 PREL BUD Stage
Fund SA03	AMBULANCE Expense								
Type E Dept 4543 Group 4	C.I./HAUPPAUGE AMBULANCE CONTRACTUAL EXPENSE								
SA03.4543.40003 CENTRAL ISLIP CONTRACT	1,078,140.00	1,121,266.00	1,188,542.00	1,188,542.00	891,408.00	1,188,542.00	1,188,542.00	1,188,542.00	1,188,542.00
SA03.4543.45045 ADMINISTRATIVE CHARGES	70,884.00	73,321.00	78,146.00	78,146.00	39,073.00	78,535.00	78,535.00	78,535.00	78,535.00
Total Group 4 CONTRACTUAL EXPENSE									
	1,149,024.00	1,194,587.00	1,266,688.00	1,266,688.00	930,481.00	1,267,077.00	1,267,077.00	1,267,077.00	1,267,077.00
Total Dept 4543 C.I./HAUPPAUGE AMBULANC	E			<u> </u>					
	1,149,024.00	1,194,587.00	1,266,688.00	1,266,688.00	930,481.00	1,267,077.00	1,267,077.00	1,267,077.00	1,267,077.00

Report Date: 10/14/2015

Account Table:
Alt. Sort Table:

TOWN OF ISLIP Budget Preparation Publication

BUD4050 1.0 Page 219 of 314 Prepared By: JLUDWIG

Account Description		2013 Actual	2014 Actual	Original 2015 Budget	Adjusted 2015 Budget	2015 Actual Per 1-9	2016 DEPT REQ Stage	2016 COMP MTGS Stage	2016 TENT BUD Stage	2016 PREL BUD Stage
Fund SA03 Type E Dept 9010 Group 8	AMBULANCE Expense EMPLOYEE B EMPLOYEE B									
SA03.9010.80010 LOSAP		7,204.98	4,000.00	8,500.00	8,500.00	0.00	8,500.00	8,500.00	8,500.00	8,500.00
Total Group 8 EMPLOYEE BENEFITS	_									
		7,204.98	4,000.00	8,500.00	8,500.00	0.00	8,500.00	8,500.00	8,500.00	8,500.00
Total Dept 9010 EMPLOYEE BENEFITS										
	_	7,204.98	4,000.00	8,500.00	8,500.00	0.00	8,500.00	8,500.00	8,500.00	8,500.00
Total Type E Expense										
	_	1,156,228.98	1,198,587.00	1,275,188.00	1,275,188.00	930,481.00	1,275,577.00	1,275,577.00	1,275,577.00	1,275,577.00
Total Fund SA03 AMBULANCE										
	_	40,092.30	48,275.87	0.00	0.00	(334,184.16)	0.00	0.00	0.00	0.00

Report Date: 10/14/2015

Account Table:

TOWN OF ISLIP Budget Preparation Publication

BUD4050 1.0 Page 220 of 314 Prepared By: JLUDWIG

Alt. Sort Table:

Account Description		2013 Actual	2014 Actual	Original 2015 Budget	Adjusted 2015 Budget	2015 Actual Per 1-9	2016 DEPT REQ Stage	2016 COMP MTGS Stage	2016 TENT BUD Stage	2016 PREL BUD Stage
Fund SA04	AMBULANCE									
Type R	Revenue									
Group										
SA04.0000.01001.06 REAL ESTATE TAXES.REAL E TAXES	ESTATE	1,032,000.00	1,049,190.00	1,110,347.00	1,110,347.00	1,110,347.00	1,142,439.00	1,142,439.00	1,142,439.00	1,142,439.00
SA04.0000.01002.09 APPRO F BAL.GENERAL		0.00	0.00	20,000.00	20,000.00	0.00	20,000.00	20,000.00	20,000.00	20,000.00
SA04.0000.02401.09 INTEREST EARNINGS.GENER	RAL	1,969.44	1,200.23	1,470.00	1,470.00	876.18	1,000.00	1,000.00	1,000.00	1,000.00
SA04.0000.02414.09 IDA REC.(IN LIEU OF TXS-TW	N).GENERAL	2,979.08	3,151.52	3,000.00	3,000.00	3,327.26	3,000.00	3,000.00	3,000.00	3,000.00
Total Group										
	_	(1,036,948.52)	(1,053,541.75)	(1,134,817.00)	(1,134,817.00)	(1,114,550.44)	(1,166,439.00)	(1,166,439.00)	(1,166,439.00)	(1,166,439.00)
Total Dept 0000										
	_	(1,036,948.52)	(1,053,541.75)	(1,134,817.00)	(1,134,817.00)	(1,114,550.44)	(1,166,439.00)	(1,166,439.00)	(1,166,439.00)	(1,166,439.00)
Total Type R										
Revenue	=									
		(1,036,948.52)	(1,053,541.75)	(1,134,817.00)	(1,134,817.00)	(1,114,550.44)	(1,166,439.00)	(1,166,439.00)	(1,166,439.00)	(1,166,439.00)

Report Date: 10/14/2015

Account Table:

TOWN OF ISLIP
Budget Preparation Publication

BUD4050 1.0 Page 221 of 314

Prepared By: JLUDWIG

Period From: 1 To: 9

Account	2042	2044	Original	Adjusted	2015	2016	2016	2016	2016
Account Description	2013 Actual	2014 Actual	2015 Budget	2015 Budget	Actual Per 1-9	DEPT REQ Stage	COMP MTGS Stage	TENT BUD Stage	PREL BUD Stage
Fund SA04	AMBULANCE								
Type E	Expense								
Dept 4544	EXCHANGE AMB. OF THE ISLI	PS							
Group 4	CONTRACTUAL EXPENSE								
SA04.4544.40004									
ISLIP CONTRACT	964,000.00	995,823.00	1,049,628.00	1,049,628.00	787,221.00	1,081,691.00	1,081,691.00	1,081,691.00	1,081,691.00
SA04.4544.45045									
ADMINISTRATIVE CHARGES	61,698.00	63,791.00	70,189.00	70,189.00	35,094.50	69,748.00	69,748.00	69,748.00	69,748.00
Total Group 4 CONTRACTUAL EXPENSE									
	1,025,698.00	1,059,614.00	1,119,817.00	1,119,817.00	822,315.50	1,151,439.00	1,151,439.00	1,151,439.00	1,151,439.00
Total Dept 4544 EXCHANGE AMB. OF THE ISL	LIPS								
	1,025,698.00	1,059,614.00	1,119,817.00	1,119,817.00	822,315.50	1,151,439.00	1,151,439.00	1,151,439.00	1,151,439.00

Report Date: 10/14/2015

Account Table:

TOWN OF ISLIP
Budget Preparation Publication

BUD4050 1.0 Page 222 of 314 Prepared By: JLUDWIG

Alt. Sort Table:

Account Description		2013 Actual	2014 Actual	Original 2015 Budget	Adjusted 2015 Budget	2015 Actual Per 1-9	2016 DEPT REQ Stage	2016 COMP MTGS Stage	2016 TENT BUD Stage	2016 PREL BUD Stage
Fund SA04 Type E Dept 9010 Group 8	AMBULANCE Expense EMPLOYEE BI EMPLOYEE BI									
SA04.9010.80010 LOSAP		15,889.16	9,000.00	15,000.00	15,000.00	0.00	15,000.00	15,000.00	15,000.00	15,000.00
Total Group 8 EMPLOYEE BENEFITS	_	15,889.16	9,000.00	15,000.00	15,000.00	0.00	15,000.00	15,000.00	15,000.00	15,000.00
Total Dept 9010 EMPLOYEE BENEFITS										
	_	15,889.16	9,000.00	15,000.00	15,000.00	0.00	15,000.00	15,000.00	15,000.00	15,000.00
Total Type E Expense										
	_	1,041,587.16	1,068,614.00	1,134,817.00	1,134,817.00	822,315.50	1,166,439.00	1,166,439.00	1,166,439.00	1,166,439.00
Total Fund SA04 AMBULANCE										
	_	4,638.64	15,072.25	0.00	0.00	(292,234.94)	0.00	0.00	0.00	0.00

Report Date: 10/14/2015

Account Table:

Budget Preparation Publication

TOWN OF ISLIP

Page 223 of 314

Prepared By: JLUDWIG

BUD4050 1.0

Alt. Sort Table:

Account Description		2013 Actual	2014 Actual	Original 2015 Budget	Adjusted 2015 Budget	2015 Actual Per 1-9	2016 DEPT REQ Stage	2016 COMP MTGS Stage	2016 TENT BUD Stage	2016 PREL BUD Stage
Fund SA05	AMBULANCE									
Type R Group	Revenue									
SA05.0000.01001.06 REAL ESTATE TAXES.REAL E- TAXES	STATE	2,153,890.00	2,194,883.00	2,307,476.00	2,307,476.00	2,307,476.00	2,268,331.00	2,268,331.00	2,268,331.00	2,268,331.00
SA05.0000.01002.09 APPRO F BAL.GENERAL		0.00	0.00	25,000.00	25,000.00	0.00	0.00	0.00	0.00	0.00
SA05.0000.02401.09 INTEREST EARNINGS.GENER	AL	5,239.97	1,992.61	2,620.00	2,620.00	1,558.28	1,800.00	1,800.00	1,800.00	1,800.00
SA05.0000.02414.09 IDA REC. (IN LIEU OF TXS- TWN).GENERAL		24,947.15	22,708.24	23,000.00	23,000.00	24,962.29	22,000.00	22,000.00	22,000.00	22,000.00
Total Group										
	-	(2,184,077.12)	(2,219,583.85)	(2,358,096.00)	(2,358,096.00)	(2,333,996.57)	(2,292,131.00)	(2,292,131.00)	(2,292,131.00)	(2,292,131.00)
Total Dept 0000										
•	_	(2,184,077.12)	(2,219,583.85)	(2,358,096.00)	(2,358,096.00)	(2,333,996.57)	(2,292,131.00)	(2,292,131.00)	(2,292,131.00)	(2,292,131.00)
Total Type R										
Revenue	-	(2,184,077.12)	(2,219,583.85)	(2,358,096.00)	(2,358,096.00)	(2,333,996.57)	(2,292,131.00)	(2,292,131.00)	(2,292,131.00)	(2,292,131.00)

Report Date: 10/14/2015

Account Table:

TOWN OF ISLIP
Budget Preparation Publication

BUD4050 1.0 Page 224 of 314 Prepared By: JLUDWIG

Alt. Sort Table:

Account Description	2013 Actual	2014 Actual	Original 2015 Budget	Adjusted 2015 Budget	2015 Actual Per 1-9	2016 DEPT REQ Stage	2016 COMP MTGS Stage	2016 TENT BUD Stage	2016 PREL BUD Stage
Fund SA05 Type E Dept 4545 Group 4	AMBULANCE Expense SAYVILLE AMBULANCE CONTRACTUAL EXPENSE								
SA05.4545.40005 SAYVILLE CONTRACT SA05.4545.45045 ADMINISTRATIVE CHARGES	2,754,800.00	2,158,800.00	2,140,800.00	2,140,800.00	1,605,600.00 99,648.00	2,122,500.00	2,122,500.00	2,122,500.00	2,122,500.00 151,631.00
Total Group 4 CONTRACTUAL EXPENSE	2,833,303.00	2,261,954.00	2,340,096.00	2,340,096.00	1,705,248.00	2,274,131.00	2,274,131.00	2,274,131.00	2,274,131.00
Total Dept 4545 SAYVILLE AMBULANCE	2,833,303.00	2,261,954.00	2,340,096.00	2,340,096.00	1,705,248.00	2,274,131.00	2,274,131.00	2,274,131.00	2,274,131.00

Report Date: 10/14/2015

Account Table: Alt. Sort Table:

TOWN OF ISLIP Budget Preparation Publication

BUD4050 1.0 Page 225 of 314 Prepared By: JLUDWIG

Account Description		2013 Actual	2014 Actual	Original 2015 Budget	Adjusted 2015 Budget	2015 Actual Per 1-9	2016 DEPT REQ Stage	2016 COMP MTGS Stage	2016 TENT BUD Stage	2016 PREL BUD Stage
Fund SA05 Type E Dept 9010 Group 8	AMBULANCE Expense EMPLOYEE BI EMPLOYEE BI									
SA05.9010.80010 LOSAP		17,328.90	21,083.09	18,000.00	18,000.00	0.00	18,000.00	18,000.00	18,000.00	18,000.00
Total Group 8 EMPLOYEE BENEFITS	_	17,328.90	21,083.09	18,000.00	18,000.00	0.00	18,000.00	18,000.00	18,000.00	18,000.00
Total Dept 9010 EMPLOYEE BENEFITS	_									
		17,328.90	21,083.09	18,000.00	18,000.00	0.00	18,000.00	18,000.00	18,000.00	18,000.00
Total Type E Expense	_									
		2,850,631.90	2,283,037.09	2,358,096.00	2,358,096.00	1,705,248.00	2,292,131.00	2,292,131.00	2,292,131.00	2,292,131.00
Total Fund SA05 AMBULANCE										
	_	666,554.78	63,453.24	0.00	0.00	(628,748.57)	0.00	0.00	0.00	0.00

Report Date: 10/14/2015

Account Table:

TOWN OF ISLIP Budget Preparation Publication

BUD4050 1.0 Page 226 of 314 Prepared By: JLUDWIG

Alt. Sort Table:

Account Description		2013 Actual	2014 Actual	Original 2015 Budget	Adjusted 2015 Budget	2015 Actual Per 1-9	2016 DEPT REQ Stage	2016 COMP MTGS Stage	2016 TENT BUD Stage	2016 PREL BUD Stage
Fund SF01	BAY SHORE	FIRE PROTECTIO	N							
Type R	Revenue									
Group										
SF01.0000.01001.06 REAL ESTATE TAXES.REAL E TAXES	STATE	1,328,200.00	1,354,206.00	1,392,750.00	1,392,750.00	1,392,750.00	1,429,831.00	1,429,831.00	1,429,831.00	1,429,831.00
SF01.0000.01002.09 APPRO F BAL.GENERAL		0.00	0.00	30,000.00	30,000.00	0.00	25,000.00	25,000.00	25,000.00	25,000.00
SF01.0000.02401.09 INTEREST EARNINGS.GENER	RAL	2,533.54	2,411.09	2,735.00	2,735.00	1,411.24	1,700.00	1,700.00	1,700.00	1,700.00
Total Group										
		(1,330,733.54)	(1,356,617.09)	(1,425,485.00)	(1,425,485.00)	(1,394,161.24)	(1,456,531.00)	(1,456,531.00)	(1,456,531.00)	(1,456,531.00)
Total Dept 0000										
•		(1,330,733.54)	(1,356,617.09)	(1,425,485.00)	(1,425,485.00)	(1,394,161.24)	(1,456,531.00)	(1,456,531.00)	(1,456,531.00)	(1,456,531.00)
Total Type R Revenue										
		(1,330,733.54)	(1,356,617.09)	(1,425,485.00)	(1,425,485.00)	(1,394,161.24)	(1,456,531.00)	(1,456,531.00)	(1,456,531.00)	(1,456,531.00)

Report Date: 10/14/2015

Account Table:
Alt. Sort Table:

TOWN OF ISLIP
Budget Preparation Publication

BUD4050 1.0 Page 227 of 314 Prepared By: JLUDWIG

Account Description	2013 Actual	2014 Actual	Original 2015 Budget	Adjusted 2015 Budget	2015 Actual Per 1-9	2016 DEPT REQ Stage	2016 COMP MTGS Stage	2016 TENT BUD Stage	2016 PREL BUD Stage
Fund SF01 Type E Dept 3410 Group 4	BAY SHORE FIRE PROTECTION Expense FIRE PROTECTION CONTRACTUAL EXPENSE	l .							
SF01.3410.43000 INSURANCE	102,542.00	90,789.00	100,000.00	100,000.00	0.00	109,000.00	109,000.00	109,000.00	109,000.00
SF01.3410.44310 FIRE PROTECTION	1,177,174.00	1,236,033.00	1,236,750.00	1,236,750.00	618,375.00	1,257,775.00	1,257,775.00	1,257,775.00	1,257,775.00
SF01.3410.45045 ADMINISTRATIVE CHARGES	79,907.00	81,706.00	88,735.00	88,735.00	44,367.50	89,756.00	89,756.00	89,756.00	89,756.00
Total Group 4 CONTRACTUAL EXPENSE									
	1,359,623.00	1,408,528.00	1,425,485.00	1,425,485.00	662,742.50	1,456,531.00	1,456,531.00	1,456,531.00	1,456,531.00
Total Dept 3410 FIRE PROTECTION									
	1,359,623.00	1,408,528.00	1,425,485.00	1,425,485.00	662,742.50	1,456,531.00	1,456,531.00	1,456,531.00	1,456,531.00
Total Type E Expense									
	1,359,623.00	1,408,528.00	1,425,485.00	1,425,485.00	662,742.50	1,456,531.00	1,456,531.00	1,456,531.00	1,456,531.00
Total Fund SF01 BAY SHORE FIRE PROTECTION	DN								
	28,889.46	51,910.91	0.00	0.00	(731,418.74)	0.00	0.00	0.00	0.00

Report Date: 10/14/2015

Account Table:

TOWN OF ISLIP Budget Preparation Publication

BUD4050 1.0 Page 228 of 314

Prepared By: JLUDWIG

Alt Cort Tobles	Fig. 1 V 0040 Baried France 4 To 0
Alt. Sort Table:	Fiscal Year: 2016 Period From: 1 To: 9

Account Description		2013 Actual	2014 Actual	Original 2015 Budget	Adjusted 2015 Budget	2015 Actual Per 1-9	2016 DEPT REQ Stage	2016 COMP MTGS Stage	2016 TENT BUD Stage	2016 PREL BUD Stage
Fund SF02	FIRE ISLAND	FIRE PROTECTION								
Type R	Revenue									
Group										
SF02.0000.01001.06 REAL ESTATE TAXES.REAL E TAXES	STATE	137,802.00	243,524.00	125,000.00	125,000.00	125,000.00	132,500.00	132,500.00	132,500.00	132,500.00
SF02.0000.01002.09 APPRO F BAL.GENERAL		0.00	0.00	27,327.00	27,327.00	0.00	27,327.00	27,327.00	27,327.00	27,327.00
SF02.0000.02401.09 INTEREST EARNINGS.GENEF	RAL	198.69	300.90	300.00	300.00	166.72	200.00	200.00	200.00	200.00
Total Group										
		(138,000.69)	(243,824.90)	(152,627.00)	(152,627.00)	(125,166.72)	(160,027.00)	(160,027.00)	(160,027.00)	(160,027.00)
Total Dept 0000										
		(138,000.69)	(243,824.90)	(152,627.00)	(152,627.00)	(125,166.72)	(160,027.00)	(160,027.00)	(160,027.00)	(160,027.00)
Total Type R Revenue										
		(138,000.69)	(243,824.90)	(152,627.00)	(152,627.00)	(125,166.72)	(160,027.00)	(160,027.00)	(160,027.00)	(160,027.00)

Report Date: 10/14/2015

Account Table:

TOWN OF ISLIP
Budget Preparation Publication

BUD4050 1.0 Page 229 of 314 Prepared By: JLUDWIG

Alt. Sort Table:

Account Description	2013 Actual	2014 Actual	Original 2015 Budget	Adjusted 2015 Budget	2015 Actual Per 1-9	2016 DEPT REQ Stage	2016 COMP MTGS Stage	2016 TENT BUD Stage	2016 PREL BUD Stage
Fund SF02 Type E Dept 3410 Group 4	FIRE ISLAND FIRE PROTECTION Expense FIRE PROTECTION CONTRACTUAL EXPENSE	DN							
SF02.3410.44310 FIRE PROTECTION SF02.3410.45045 ADMINISTRATIVE CHARGES	130,246.00 7.806.00	136,759.00 8,115.00	143,596.00 9,031.00	143,596.00 9,031.00	143,596.00 4,515.50	150,776.00 9,251.00	150,776.00 9,251.00	150,776.00 9,251.00	150,776.00 9,251.00
Total Group 4 CONTRACTUAL EXPENSE	138,052.00	144,874.00	152,627.00	152,627.00	148,111.50	160,027.00	160,027.00	160,027.00	160,027.00
Total Dept 3410 FIRE PROTECTION	138,052.00	144,874.00	152,627.00	152,627.00	148,111.50	160,027.00	160,027.00	160,027.00	160,027.00
Total Type E Expense	138,052.00	144,874.00	152,627.00	152,627.00	148,111.50	160,027.00	160,027.00	160,027.00	160,027.00
Total Fund SF02 FIRE ISLAND FIRE PROTECTI	ON	(98,950.90)	0.00	0.00	22,944.78	0.00	0.00	0.00	0.00

Report Date: 10/14/2015

Account Table:
Alt. Sort Table:

TOWN OF ISLIP Budget Preparation Publication

BUD4050 1.0 Page 230 of 314 Prepared By: JLUDWIG

Account Description	2013 Actual	2014 Actual	Original 2015 Budget	Adjusted 2015 Budget	2015 Actual Per 1-9	2016 DEPT REQ Stage	2016 COMP MTGS Stage	2016 TENT BUD Stage	2016 PREL BUD Stage
Fund SF03	SEAVIEW FIRE PROTECTION								
Type R	Revenue								
Group									
SF03.0000.01001.06 REAL ESTATE TAXES.REAL ES TAXES	STATE 255,570.00	291,027.00	272,000.00	272,000.00	272,000.00	285,837.00	285,837.00	285,837.00	285,837.00
SF03.0000.01002.09 APPRO F BAL.GENERAL	0.00	0.00	10,827.00	10,827.00	0.00	10,827.00	10,827.00	10,827.00	10,827.00
SF03.0000.02401.09 INTEREST EARNINGS.GENERA	AL 413.21	240.18	310.00	310.00	115.63	200.00	200.00	200.00	200.00
Total Group									
	(255,983.21)	(291,267.18)	(283,137.00)	(283,137.00)	(272,115.63)	(296,864.00)	(296,864.00)	(296,864.00)	(296,864.00)
Total Dept 0000									
•									
	(255,983.21)	(291,267.18)	(283,137.00)	(283,137.00)	(272,115.63)	(296,864.00)	(296,864.00)	(296,864.00)	(296,864.00)
Total Type R Revenue									
	(255,983.21)	(291,267.18)	(283,137.00)	(283,137.00)	(272,115.63)	(296,864.00)	(296,864.00)	(296,864.00)	(296,864.00)

Report Date: 10/14/2015

Account Table:
Alt. Sort Table:

TOWN OF ISLIP
Budget Preparation Publication

BUD4050 1.0 Page 231 of 314 Prepared By: JLUDWIG

Account Description	2013 Actual	2014 Actual	Original 2015 Budget	Adjusted 2015 Budget	2015 Actual Per 1-9	2016 DEPT REQ Stage	2016 COMP MTGS Stage	2016 TENT BUD Stage	2016 PREL BUD Stage
Fund SF03 Type E Dept 3410 Group 4	SEAVIEW FIRE PROTECTION Expense FIRE PROTECTION CONTRACTUAL EXPENSE								
SF03.3410.44310 FIRE PROTECTION SF03.3410.45045 ADMINISTRATIVE CHARGES	241,618.00 14,482.00	253,698.00 15,054.00	266,383.00 16,754.00	266,383.00 16,754.00	266,383.00 8,377.00	279,702.00 17,162.00	279,702.00 17,162.00	279,702.00 17,162.00	279,702.00 17,162.00
Total Group 4 CONTRACTUAL EXPENSE	256,100.00	268,752.00	283,137.00	283,137.00	274,760.00	296,864.00	296,864.00	296,864.00	296,864.00
Total Dept 3410 FIRE PROTECTION	256,100.00	268,752.00	283,137.00	283,137.00	274,760.00	296,864.00	296,864.00	296,864.00	296,864.00
Total Type E Expense	256,100.00	268,752.00	283,137.00	283,137.00	274,760.00	296,864.00	296,864.00	296,864.00	296,864.00
Total Fund SF03 SEAVIEW FIRE PROTECTION	116.79	(22,515.18)	0.00	0.00	2,644.37	0.00	0.00	0.00	0.00

Report Date: 10/14/2015

Account Table: Alt. Sort Table:

TOWN OF ISLIP Budget Preparation Publication

BUD4050 1.0 Page 232 of 314 Prepared By: JLUDWIG

Account Description		2013 Actual	2014 Actual	Original 2015 Budget	Adjusted 2015 Budget	2015 Actual Per 1-9	2016 DEPT REQ Stage	2016 COMP MTGS Stage	2016 TENT BUD Stage	2016 PREL BUD Stage
Fund SF04	ATLANTIQUE FI	RE PROTECTION								
Type R	Revenue									
Group										
SF04.0000.01001.06 REAL ESTATE TAXES.REAL E TAXES	STATE	66,654.00	79,955.00	71,000.00	71,000.00	71,000.00	74,664.00	74,664.00	74,664.00	74,664.00
SF04.0000.01002.09 APPRO F BAL.GENERAL		0.00	0.00	3,873.00	3,873.00	0.00	3,873.00	3,873.00	3,873.00	3,873.00
SF04.0000.02401.09 INTEREST EARNINGS.GENER	AL	112.05	71.75	90.00	90.00	32.29	60.00	60.00	60.00	60.00
Total Group										
		(66,766.05)	(80,026.75)	(74,963.00)	(74,963.00)	(71,032.29)	(78,597.00)	(78,597.00)	(78,597.00)	(78,597.00)
Total Dept 0000										
	_	(66,766.05)	(80,026.75)	(74,963.00)	(74,963.00)	(71,032.29)	(78,597.00)	(78,597.00)	(78,597.00)	(78,597.00)
Total Type R Revenue										
		(66,766.05)	(80,026.75)	(74,963.00)	(74,963.00)	(71,032.29)	(78,597.00)	(78,597.00)	(78,597.00)	(78,597.00)

Report Date: 10/14/2015

Account Table:

TOWN OF ISLIP Budget Preparation Publication

Page 233 of 314

BUD4050 1.0

Prepared By: JLUDWIG

Alt. Sort Table: Fiscal Year: 2016 Period From: 1 To: 9

Account Description	2013 Actual	2014 Actual	Original 2015 Budget	Adjusted 2015 Budget	2015 Actual Per 1-9	2016 DEPT REQ Stage	2016 COMP MTGS Stage	2016 TENT BUD Stage	2016 PREL BUD Stage
Fund SF04	ATLANTIQUE FIRE PROTECTION								
Type E	Expense								
Dept 3410	FIRE PROTECTION								
Group 4	CONTRACTUAL EXPENSE								
SF04.3410.44310 FIRE PROTECTION	63,970.00	67,169.00	70,527.00	70,527.00	70,527.00	74,053.00	74,053.00	74,053.00	74,053.00
SF04.3410.45045 ADMINISTRATIVE CHARGES	3,834.00	3,986.00	4,436.00	4,436.00	2,218.00	4,544.00	4,544.00	4,544.00	4,544.00
Total Group 4 CONTRACTUAL EXPENSE									
	67,804.00	71,155.00	74,963.00	74,963.00	72,745.00	78,597.00	78,597.00	78,597.00	78,597.00
Total Dept 3410 FIRE PROTECTION									
	67,804.00	71,155.00	74,963.00	74,963.00	72,745.00	78,597.00	78,597.00	78,597.00	78,597.00
Total Type E Expense									
	67,804.00	71,155.00	74,963.00	74,963.00	72,745.00	78,597.00	78,597.00	78,597.00	78,597.00
Total Fund SF04 ATLANTIQUE FIRE PROTECTI	ON								
	1,037.95	(8,871.75)	0.00	0.00	1,712.71	0.00	0.00	0.00	0.00

Report Date: 10/14/2015

Account Table:
Alt. Sort Table:

TOWN OF ISLIP Budget Preparation Publication

BUD4050 1.0 Page 234 of 314 Prepared By: JLUDWIG

Account Description	2013 Actual	2014 Actual	Original 2015 Budget	Adjusted 2015 Budget	2015 Actual Per 1-9	2016 DEPT REQ Stage	2016 COMP MTGS Stage	2016 TENT BUD Stage	2016 PREL BUD Stage
Fund SL STREET LIG	HT DISTRICT								_
Type R Revenue									
Group									
SL.0000.01001.06 REAL ESTATE TAXES.REAL ESTATE TAXES	4,258,129.00	3,824,269.00	3,611,869.00	3,611,869.00	3,611,869.00	3,974,997.00	3,274,997.00	3,274,997.00	3,274,997.00
SL.0000.01002.09 APPRO F BAL.GENERAL	0.00	0.00	175,000.00	175,000.00	0.00	0.00	400,000.00	400,000.00	400,000.00
SL.0000.02401.07 INTEREST EARNINGS.D.P.W.	21,480.94	17,842.75	17,100.00	17,100.00	11,894.57	13,800.00	13,800.00	13,800.00	13,800.00
SL.0000.02414.09 IDA REC.(IN LIEU OF TXS-TWN).GENERAL	73,130.59	67,892.12	60,000.00	60,000.00	66,421.84	60,000.00	60,000.00	60,000.00	60,000.00
SL.0000.02415.09 IDA REC.(IN LIEU OF TXS- CNTY).GENERAL	8,644.95	8,144.43	8,500.00	8,500.00	0.00	8,200.00	8,200.00	8,200.00	8,200.00
SL.0000.02650.07 OTHER SALES (ST.LIGHTS).D.P.W.	0.00	0.00	0.00	0.00	6,648.45	0.00	0.00	0.00	0.00
SL.0000.02680.07 INSURANCE RECOVERIES.D.P.W.	40,881.46	30,273.89	0.00	0.00	4,289.02	0.00	0.00	0.00	0.00
SL.0000.02701.09 REFUND PRIOR YR.APPROPGENERAL	0.00	0.00	0.00	0.00	0.25	0.00	0.00	0.00	0.00
Total Group									
	(4,402,266.94)	(3,948,422.19)	(3,872,469.00)	(3,872,469.00)	(3,701,123.13)	(4,056,997.00)	(3,756,997.00)	(3,756,997.00)	(3,756,997.00)
Total Dept 0000									
•	(4,402,266.94)	(3,948,422.19)	(3,872,469.00)	(3,872,469.00)	(3,701,123.13)	(4,056,997.00)	(3,756,997.00)	(3,756,997.00)	(3,756,997.00)
Total Type R									
Revenue	(4,402,266.94)	(3,948,422.19)	(3,872,469.00)	(3,872,469.00)	(3,701,123.13)	(4,056,997.00)	(3,756,997.00)	(3,756,997.00)	(3,756,997.00)

Report Date: 10/14/2015

Account Table:
Alt. Sort Table:

TOWN OF ISLIP Budget Preparation Publication

BUD4050 1.0 Page 235 of 314 Prepared By: JLUDWIG

Account Description	2013 Actual	2014 Actual	Original 2015 Budget	Adjusted 2015 Budget	2015 Actual Per 1-9	DEPT REQ	2016 COMP MTGS Stage	2016 TENT BUD Stage	2016 PREL BUD Stage
Fund SL Type E Dept 1980 Group 4	STREET LIGHT DISTRICT Expense MTA PAYROLL TAX CONTRACTUAL EXPENSE								
SL.1980.41234 MTA PAYROLL TAX	220.46	199.12	300.00	300.00	157.52	300.00	300.00	300.00	300.00
Total Group 4 CONTRACTUAL EXPENSE	220.46	199.12	300.00	300.00	157.52	300.00	300.00	300.00	300.00
Total Dept 1980 MTA PAYROLL TAX	220.46	199.12	300.00	300.00	157.52	300.00	300.00	300.00	300.00

Report Date: 10/14/2015

Account Table:

TOWN OF ISLIP Budget Preparation Publication

Page 236 of 314
Prepared By: JLUDWIG

BUD4050 1.0

Alt. Sort Table:

Account Description	2013 Actual	2014 Actual	Original 2015 Budget	Adjusted 2015 Budget	2015 Actual Per 1-9	2016 DEPT REQ Stage	2016 COMP MTGS Stage	2016 TENT BUD Stage	2016 PREL BUD Stage
Fund SL	STREET LIGHT DISTRICT								
Type E	Expense								
Dept 5182	STREET LIGHTING								
Group 1	PERSONAL SERVICES								
SL.5182.11882 LIGHTING INSPECTOR	50,148.17	51,342.97	50,400.00	50,400.00	37,704.70	52,500.00	52,500.00	52,500.00	52,500.00
SL.5182.19650 OVERTIME	5,801.31	4,214.97	6,000.00	6,000.00	2,419.49	6,000.00	6,000.00	6,000.00	6,000.00
SL.5182.19990 PART TIME REGULAR	5,694.00	1,941.00	7,500.00	7,500.00	0.00	10,000.00	10,000.00	10,000.00	10,000.00
SL.5182.19991 PART TIME SUMMER	4,560.00	0.00	5,000.00	5,000.00	700.00	5,000.00	5,000.00	5,000.00	5,000.00
Total Group 1 PERSONAL SERVICES									
	66,203.48	57,498.94	68,900.00	68,900.00	40,824.19	73,500.00	73,500.00	73,500.00	73,500.00
Group 2	EQUIPMENT & CAPITAL OUTL	AY							
SL.5182.22500 OTHER EQUIPMENT	46,753.40	55,275.95	50,000.00	79,013.39	55,307.89	80,000.00	80,000.00	80,000.00	80,000.00
SL.5182.22505 STREET LIGHT INSTALLATION	0.00	0.00	80,000.00	102,550.00	6,434.00	100,000.00	100,000.00	100,000.00	100,000.00
Total Group 2 EQUIPMENT & CAPITAL OUTL	AY								
	46,753.40	55,275.95	130,000.00	181,563.39	61,741.89	180,000.00	180,000.00	180,000.00	180,000.00
Group 4	CONTRACTUAL EXPENSE								
SL.5182.41000 OFFICE SUPPLIES	0.00	0.00	1,000.00	1,989.25	559.92	0.00	0.00	0.00	0.00
SL.5182.41770 MATERIAL AND SUPPLIES	47,951.90	46,361.10	55,000.00	58,456.00	15,004.00	60,000.00	60,000.00	60,000.00	60,000.00
SL.5182.42000 ELECTRIC	1,552,851.70	1,485,006.83	1,700,000.00	1,700,000.00	872,334.54	1,700,000.00	1,400,000.00	1,400,000.00	1,400,000.00
SL.5182.44076 POLE RENTAL	123,395.08	122,497.70	125,000.00	125,000.00	45,212.93	125,000.00	125,000.00	125,000.00	125,000.00
SL.5182.44120 EQUIPMENT REPAIR	154,085.74	125,000.00	130,000.00	330,000.00	137,372.28	130,000.00	130,000.00	130,000.00	130,000.00
SL.5182.44125 STREET LIGHT MAINTENANCE	E 545,916.20	478,640.60	700,000.00	588,644.05	286,996.04	800,000.00	800,000.00	800,000.00	800,000.00
SL.5182.45045 ADMINISTRATIVE CHARGES	369,289.00	320,216.00	300,430.00	300,430.00	150,215.00	277,911.00	277,911.00	277,911.00	277,911.00

Report Date: 10/14/2015

Alt. Sort Table:

Account Table:

TOWN OF ISLIP
Budget Preparation Publication

BUD4050 1.0 Page 237 of 314 Prepared By: JLUDWIG

Account Description		2013 Actual	2014 Actual	Original 2015 Budget	Adjusted 2015 Budget	2015 Actual Per 1-9	2016 DEPT REQ Stage	2016 COMP MTGS Stage	2016 TENT BUD Stage	2016 PREL BUD Stage
Fund SL	STREET LIGH	HT DISTRICT								
Type E	Expense									
Dept 5182	STREET LIGH	HTING								
Group 4	CONTRACTU	AL EXPENSE								
Total Group 4 CONTRACTUAL EXPENSE										
		2,793,489.62	2,577,722.23	3,011,430.00	3,104,519.30	1,507,694.71	3,092,911.00	2,792,911.00	2,792,911.00	2,792,911.00
Total Dept 5182 STREET LIGHTING										
		2,906,446.50	2,690,497.12	3,210,330.00	3,354,982.69	1,610,260.79	3,346,411.00	3,046,411.00	3,046,411.00	3,046,411.00

Report Date: 10/14/2015

Account Table:
Alt. Sort Table:

TOWN OF ISLIP Budget Preparation Publication

BUD4050 1.0 Page 238 of 314 Prepared By: JLUDWIG

Account Description	2013 Actual	2014 Actual	Original 2015 Budget	Adjusted 2015 Budget	2015 Actual Per 1-9	2016 DEPT REQ Stage	2016 COMP MTGS Stage	2016 TENT BUD Stage	2016 PREL BUD Stage
Fund SL Type E Dept 9010 Group 8	STREET LIGHT DISTRICT Expense EMPLOYEE BENEFITS EMPLOYEE BENEFITS								
SL.9010.80010 STATE RETIREMENT	7,533.09	8,386.40	10,000.00	10,000.00	2,228.08	15,000.00	15,000.00	15,000.00	15,000.00
SL.9010.80020 SOCIAL SEC TAX	5,238.08	4,510.70	8,400.00	8,400.00	3,530.12	6,100.00	6,100.00	6,100.00	6,100.00
SL.9010.80040 HOSP & MEDICAL INSURANCE	60,849.56	62,570.03	85,000.00	85,000.00	49,261.74	85,000.00	85,000.00	85,000.00	85,000.00
SL.9010.80050 WELFARE PAYMENTS	156.25	760.00	750.00	750.00	540.00	800.00	800.00	800.00	800.00
SL.9010.80060 UNEMPLOYMENT INSURANCE	0.00	0.00	1,000.00	1,000.00	0.00	1,000.00	1,000.00	1,000.00	1,000.00
Total Group 8 EMPLOYEE BENEFITS									
	73,776.98	76,227.13	105,150.00	105,150.00	55,559.94	107,900.00	107,900.00	107,900.00	107,900.00
Total Dept 9010 EMPLOYEE BENEFITS									
	73,776.98	76,227.13	105,150.00	105,150.00	55,559.94	107,900.00	107,900.00	107,900.00	107,900.00

Report Date: 10/14/2015

Account Table:

TOWN OF ISLIP
Budget Preparation Publication

BUD4050 1.0 Page 239 of 314 Prepared By: JLUDWIG

Alt. Sort Table:

Account Description		2013 Actual	2014 Actual	Original 2015 Budget	Adjusted 2015 Budget	2015 Actual Per 1-9	2016 DEPT REQ Stage	2016 COMP MTGS Stage	2016 TENT BUD Stage	2016 PREL BUD Stage
Fund SL Type E Dept 9510 Group 9	STREET LIGH Expense INTERFUND T TRANSFERS									
SL.9510.90100 TRANS TO WORK/COMP -	CS02	4,148.25	3,008.40	5,329.00	5,329.00	2,664.50	4,018.00	4,018.00	4,018.00	4,018.00
TRANSFERS	_	4,148.25	3,008.40	5,329.00	5,329.00	2,664.50	4,018.00	4,018.00	4,018.00	4,018.00
Total Dept 9510 INTERFUND TRANSFERS										
	_	4,148.25	3,008.40	5,329.00	5,329.00	2,664.50	4,018.00	4,018.00	4,018.00	4,018.00

Report Date: 10/14/2015

Account Table:

TOWN OF ISLIP Budget Preparation Publication

BUD4050 1.0 Page 240 of 314 Prepared By: JLUDWIG

Alt. Sort Table:

Account Description	2013 Actual	2014 Actual	Original 2015 Budget	Adjusted 2015 Budget	2015 Actual Per 1-9	2016 DEPT REQ Stage	2016 COMP MTGS Stage	2016 TENT BUD Stage	2016 PREL BUD Stage
Fund SL Type E Dept 9730 Group 6	STREET LIGHT DISTRICT Expense DEBT SERVICE PRINCIPAL ON INDEBTEDNESS	8							
SL.9730.60010 SERIAL BONDS - PRINCIPAL	24,109.22	25,174.83	26,375.00	26,375.00	0.00	27,440.00	27,440.00	27,440.00	27,440.00
Total Group 6 PRINCIPAL ON INDEBTEDNES		25,174.83	26,375.00	26,375.00	0.00	27,440.00	27,440.00	27,440.00	27,440.00
Group 7	INTEREST ON INDEBTEDNESS								
SL.9730.70010 SERIAL BONDS INTEREST	13,707.62	12,863.80	11,985.00	11,985.00	5,991.34	10,928.00	10,928.00	10,928.00	10,928.00
Total Group 7 INTEREST ON INDEBTEDNES	s								
	13,707.62	12,863.80	11,985.00	11,985.00	5,991.34	10,928.00	10,928.00	10,928.00	10,928.00
Total Dept 9730 DEBT SERVICE									
	37,816.84	38,038.63	38,360.00	38,360.00	5,991.34	38,368.00	38,368.00	38,368.00	38,368.00

Report Date: 10/14/2015

Account Table:
Alt. Sort Table:

TOWN OF ISLIP Budget Preparation Publication

BUD4050 1.0 Page 241 of 314 Prepared By: JLUDWIG

Account Description		2013 ctual	2014 Actual	Original 2015 Budget	Adjusted 2015 Budget	2015 Actual Per 1-9	2016 DEPT REQ Stage	2016 COMP MTGS Stage	2016 TENT BUD Stage	2016 PREL BUD Stage
Fund SL	STREET LIGHT DISTRIC	Т								
Type E	Expense									
Dept 9780	OTHER DEBT SERVICE									
Group 6	PRINCIPAL ON INDEBTE	EDNESS								
SL.9780.60040 NYPA PRINCIPAL		0.00	60,557.56	329,000.00	483,000.00	392,169.11	530,000.00	530,000.00	530,000.00	530,000.00
Total Group 6 PRINCIPAL ON INDEBTEDNE	ss									
		0.00	60,557.56	329,000.00	483,000.00	392,169.11	530,000.00	530,000.00	530,000.00	530,000.00
Group 7	INTEREST ON INDEBTE	DNESS								
SL.9780.70040 NYPA INTEREST PAYMENT		0.00	5,422.56	184,000.00	30,000.00	20,497.36	30,000.00	30,000.00	30,000.00	30,000.00
Total Group 7 INTEREST ON INDEBTEDNES	S									
		0.00	5,422.56	184,000.00	30,000.00	20,497.36	30,000.00	30,000.00	30,000.00	30,000.00
Total Dept 9780 OTHER DEBT SERVICE										
		0.00	65,980.12	513,000.00	513,000.00	412,666.47	560,000.00	560,000.00	560,000.00	560,000.00
Total Type E Expense										
	3,022,40	9.03 2	2,873,950.52	3,872,469.00	4,017,121.69	2,087,300.56	4,056,997.00	3,756,997.00	3,756,997.00	3,756,997.00
Total Fund SL STREET LIGHT DISTRICT										
	(1,379,85	7.91) (1	1,074,471.67)	0.00	144,652.69	(1,613,822.57)	0.00	0.00	0.00	0.00

Report Date: 10/14/2015

Account Table:
Alt. Sort Table:

TOWN OF ISLIP Budget Preparation Publication

BUD4050 1.0 Page 242 of 314 Prepared By: JLUDWIG

Account Description	2013 Actual	2014 Actual	Original 2015 Budget	Adjusted 2015 Budget	2015 Actual Per 1-9	2016 DEPT REQ Stage	2016 COMP MTGS Stage	2016 TENT BUD Stage	2016 PREL BUD Stage
Fund SL02	OCONEE STREET LIGHTING	Aotuui	Budget	Daaget	10.10	Otage	Otage	Otage	Otage
Type R	Revenue								
Group									
SL02.0000.01001.06 REAL ESTATE TAXES.REAL ES TAXES	STATE 15,856.00	15,803.00	15,506.00	15,506.00	15,506.00	13,062.00	12,562.00	12,562.00	12,562.00
SL02.0000.01002.09 APPRO FUND BALANCE.GENE	RAL 0.00	0.00	500.00	500.00	0.00	0.00	500.00	500.00	500.00
SL02.0000.02401.09 INTEREST EARNINGS.GENERA	AL 22.50	48.71	25.00	25.00	20.97	20.00	20.00	20.00	20.00
Total Group									
	(15,878.50)	(15,851.71)	(16,031.00)	(16,031.00)	(15,526.97)	(13,082.00)	(13,082.00)	(13,082.00)	(13,082.00)
Total Dept 0000									
	(15,878.50)	(15,851.71)	(16,031.00)	(16,031.00)	(15,526.97)	(13,082.00)	(13,082.00)	(13,082.00)	(13,082.00)
Total Type R Revenue									
	(15,878.50)	(15,851.71)	(16,031.00)	(16,031.00)	(15,526.97)	(13,082.00)	(13,082.00)	(13,082.00)	(13,082.00)

Report Date: 10/14/2015

Account Table:
Alt. Sort Table:

TOWN OF ISLIP Budget Preparation Publication

BUD4050 1.0 Page 243 of 314 Prepared By: JLUDWIG

Account Description	2013 Actual	2014 Actual	Original 2015 Budget	Adjusted 2015 Budget	2015 Actual Per 1-9	2016 DEPT REQ Stage	2016 COMP MTGS Stage	2016 TENT BUD Stage	2016 PREL BUD Stage
Fund SL02 Type E Dept 5184 Group 4	OCONEE STREET LIGHTING Expense OCONEE STREET LIGHTING CONTRACTUAL EXPENSE								
SL02.5184.45045 ADMINISTRATIVE CHARGES Total Group 4 CONTRACTUAL EXPENSE		1,404.00	1,118.00	1,118.00	559.00	963.00	963.00	963.00	963.00
Total Dept 5184 OCONEE STREET LIGHTING	1,479.00	1,404.00	1,118.00	1,118.00	559.00	963.00	963.00	963.00	963.00

Report Date: 10/14/2015

Account Table:

TOWN OF ISLIP
Budget Preparation Publication

BUD4050 1.0 Page 244 of 314 Prepared By: JLUDWIG

Alt. Sort Table:

Account Description	2013 Actual	2014 Actual	Original 2015 Budget	Adjusted 2015 Budget	2015 Actual Per 1-9	2016 DEPT REQ Stage	2016 COMP MTGS Stage	2016 TENT BUD Stage	2016 PREL BUD Stage
Fund SL02 Type E Dept 9730 Group 6	OCONEE STREET LIGHTING Expense DEBT SERVICE PRINCIPAL ON INDEBTEDNES	s							
SL02.9730.60010 SERIAL BONDS - PRINCIPAL	10,468.00	10,921.00	11,375.00	11,375.00	11,375.00	11,874.00	11,874.00	11,874.00	11,874.00
Total Group 6 PRINCIPAL ON INDEBTEDNES									
	10,468.00	10,921.00	11,375.00	11,375.00	11,375.00	11,874.00	11,874.00	11,874.00	11,874.00
Group 7	INTEREST ON INDEBTEDNESS	8							
SL02.9730.70010 SERIAL BONDS INTEREST	4,438.47	3,997.32	3,538.00	3,538.00	724.36	245.00	245.00	245.00	245.00
Total Group 7 INTEREST ON INDEBTEDNES	s								
	4,438.47	3,997.32	3,538.00	3,538.00	724.36	245.00	245.00	245.00	245.00
Total Dept 9730 DEBT SERVICE									
	14,906.47	14,918.32	14,913.00	14,913.00	12,099.36	12,119.00	12,119.00	12,119.00	12,119.00
Total Type E Expense									
•	16,385.47	16,322.32	16,031.00	16,031.00	12,658.36	13,082.00	13,082.00	13,082.00	13,082.00
Total Fund SL02 OCONEE STREET LIGHTING									
	506.97	470.61	0.00	0.00	(2,868.61)	0.00	0.00	0.00	0.00

Report Date: 10/14/2015

Account Table:
Alt. Sort Table:

TOWN OF ISLIP Budget Preparation Publication

BUD4050 1.0 Page 245 of 314 Prepared By: JLUDWIG

Account Description	2013 Actual	2014 Actual	Original 2015 Budget	Adjusted 2015 Budget	2015 Actual Per 1-9	2016 DEPT REQ Stage	2016 COMP MTGS Stage	2016 TENT BUD Stage	2016 PREL BUD Stage
Fund SM	FAIR HARBOR DOCK DISTRICT								
Type R	Revenue								
Group									
SM.0000.01001.06 REAL ESTATE TAXES.REAL E TAXES	STATE 20,000.00	12,300.00	10,000.00	10,000.00	10,000.00	9,942.00	9,942.00	9,942.00	9,942.00
SM.0000.01002.09 APPRO F BAL.GENERAL	0.00	0.00	3,437.00	3,437.00	0.00	3,437.00	3,437.00	3,437.00	3,437.00
SM.0000.02401.09 INTEREST EARNINGS.GENER	AL 355.04	285.14	270.00	270.00	178.97	200.00	200.00	200.00	200.00
Total Group									
	(20,355.04)	(12,585.14)	(13,707.00)	(13,707.00)	(10,178.97)	(13,579.00)	(13,579.00)	(13,579.00)	(13,579.00)
Total Dept 0000									
	(20,355.04)	(12,585.14)	(13,707.00)	(13,707.00)	(10,178.97)	(13,579.00)	(13,579.00)	(13,579.00)	(13,579.00)
Total Type R Revenue									
	(20,355.04)	(12,585.14)	(13,707.00)	(13,707.00)	(10,178.97)	(13,579.00)	(13,579.00)	(13,579.00)	(13,579.00)

Report Date: 10/14/2015

Account Table:
Alt. Sort Table:

TOWN OF ISLIP Budget Preparation Publication

BUD4050 1.0 Page 246 of 314 Prepared By: JLUDWIG

Account Description	2013 Actual	2014 Actual	Original 2015 Budget	Adjusted 2015 Budget	2015 Actual Per 1-9	2016 DEPT REQ Stage	2016 COMP MTGS Stage	2016 TENT BUD Stage	2016 PREL BUD Stage
Fund SM	FAIR HARBOR DOCK DISTRICT								
Туре Е	Expense								
Dept 7230	MARINA AND DOCKS								
Group 4	CONTRACTUAL EXPENSE								
SM.7230.44110 PROPERTY REPAIR	0.00	0.00	9,000.00	9,000.00	0.00	10,000.00	10,000.00	10,000.00	10,000.00
SM.7230.45006 OUTSIDE PROFESSIONAL	2,500.00	2,500.00	2,500.00	2,500.00	2,500.00	2,500.00	2,500.00	2,500.00	2,500.00
SM.7230.45045 ADMINISTRATIVE CHARGES	1,445.00	1,425.00	1,507.00	1,507.00	753.50	229.00	229.00	229.00	229.00
SM.7230.46900 MISCELLANEOUS & TRAVEL	0.00	0.00	700.00	700.00	0.00	850.00	850.00	850.00	850.00
Total Group 4 CONTRACTUAL EXPENSE									
	3,945.00	3,925.00	13,707.00	13,707.00	3,253.50	13,579.00	13,579.00	13,579.00	13,579.00
Total Dept 7230 MARINA AND DOCKS	3,945.00	3,925.00	13,707.00	13,707.00	3,253.50	13,579.00	13,579.00	13,579.00	13,579.00

Report Date: 10/14/2015

Account Table:

Alt. Sort Table:

TOWN OF ISLIP Budget Preparation Publication

BUD4050 1.0 Page 247 of 314 Prepared By: JLUDWIG

Account	2013	2014	Original 2015	Adjusted 2015	2015 Actual	2016 DEPT REQ	2016 COMP MTGS	2016 TENT BUD	2016 PREL BUD
Description	Actual	Actual	Budget	Budget	Per 1-9	Stage	Stage	Stage	Stage
Fund SM	FAIR HARBOR DOCK DISTRICT								
Type E Dept 9730	Expense DEBT SERVICE								
Group 6	PRINCIPAL ON INDEBTEDNESS								
	PRINCIPAL ON INDEBTEDRESS								
SM.9730.60010 SERIAL BONDS - PRINCIPAL	13,115.00	0.00	0.00	0.00	0.00	0.00	0.00	0.00	0.00
Total Group 6 PRINCIPAL ON INDEBTEDNES	SS								
	13,115.00	0.00	0.00	0.00	0.00	0.00	0.00	0.00	0.00
Group 7	INTEREST ON INDEBTEDNESS								
SM.9730.70010 SERIAL BONDS INTEREST	327.88	0.00	0.00	0.00	0.00	0.00	0.00	0.00	0.00
Total Group 7 INTEREST ON INDEBTEDNES	s								
	327.88	0.00	0.00	0.00	0.00	0.00	0.00	0.00	0.00
Total Dept 9730 DEBT SERVICE									
	13,442.88	0.00	0.00	0.00	0.00	0.00	0.00	0.00	0.00
Total Type E Expense									
	17,387.88	3,925.00	13,707.00	13,707.00	3,253.50	13,579.00	13,579.00	13,579.00	13,579.00
Total Fund SM FAIR HARBOR DOCK DISTRIC	ст								
	(2,967.16)	(8,660.14)	0.00	0.00	(6,925.47)	0.00	0.00	0.00	0.00

Report Date: 10/14/2015

Account Table:

TOWN OF ISLIP Budget Preparation Publication

BUD4050 1.0 Page 248 of 314 Prepared By: JLUDWIG

Alt. Sort Table:

Account Description		2013 Actual	2014 Actual	Original 2015 Budget	Adjusted 2015 Budget	2015 Actual Per 1-9	2016 DEPT REQ Stage	2016 COMP MTGS Stage	2016 TENT BUD Stage	2016 PREL BUD Stage
Fund SM01	FAIR HARBOR-DUNEV	OOD MED).							
Type R	Revenue									
Group										
SM01.0000.01001.06 REAL ESTATE TAXES.REAL ESTAXES	STATE 38,2	200.00	38,200.00	30,222.00	30,222.00	30,222.00	30,222.00	30,222.00	30,222.00	30,222.00
SM01.0000.01002.09 APPRO F BAL.GENERAL		0.00	0.00	17,253.00	17,253.00	0.00	21,091.00	21,091.00	21,091.00	21,091.00
SM01.0000.02401.09 INTEREST EARNINGS.GENERA	AL (567.13	455.37	440.00	440.00	271.14	300.00	300.00	300.00	300.00
Total Group										
	(38,7	767.13)	(38,655.37)	(47,915.00)	(47,915.00)	(30,493.14)	(51,613.00)	(51,613.00)	(51,613.00)	(51,613.00)
Total Dept 0000										
•	(38,7	767.13)	(38,655.37)	(47,915.00)	(47,915.00)	(30,493.14)	(51,613.00)	(51,613.00)	(51,613.00)	(51,613.00)
Total Type R Revenue										
110101100	(38,7	767.13)	(38,655.37)	(47,915.00)	(47,915.00)	(30,493.14)	(51,613.00)	(51,613.00)	(51,613.00)	(51,613.00)

Report Date: 10/14/2015

Account Table:
Alt. Sort Table:

TOWN OF ISLIP Budget Preparation Publication

BUD4050 1.0 Page 249 of 314 Prepared By: JLUDWIG

Account Description		2013 Actual	2014 Actual	Original 2015 Budget	Adjusted 2015 Budget	2015 Actual Per 1-9	2016 DEPT REQ Stage	2016 COMP MTGS Stage	2016 TENT BUD Stage	2016 PREL BUD Stage
Fund SM01	FAIR HARBOR-DU	NEWOOD MED	•							
Type E	Expense									
Dept 4560	DUNE RESTORATI	ION								
Group 2	EQUIPMENT & CA	PITAL OUTLAY								
SM01.4560.22100 FURNITURE & FIXTURES		0.00	0.00	500.00	500.00	0.00	500.00	500.00	500.00	500.00
SM01.4560.22250 MEDICAL EQUIPMENT		0.00	0.00	500.00	500.00	0.00	500.00	500.00	500.00	500.00
SM01.4560.22500 OTHER EQUIPMENT		0.00	450.00	1,000.00	1,000.00	0.00	1,000.00	1,000.00	1,000.00	1,000.00
Total Group 2 EQUIPMENT & CAPITAL OUTL	_AY									
		0.00	450.00	2,000.00	2,000.00	0.00	2,000.00	2,000.00	2,000.00	2,000.00
Group 4	CONTRACTUAL E	XPENSE								
SM01.4560.41185 MEDICAL SUPPLIES		3,957.42	2,001.24	4,000.00	4,000.00	3,890.82	4,000.00	4,000.00	4,000.00	4,000.00
SM01.4560.41186 LYME DISEASE-MOSQUITO A	ВАТЕМТ	6,962.00	10,213.00	15,000.00	18,787.00	4,540.00	15,000.00	15,000.00	15,000.00	15,000.00
SM01.4560.42000										
ELECTRIC		2,084.06	2,073.72	1,500.00	1,500.00	734.24	2,000.00	2,000.00	2,000.00	2,000.00
SM01.4560.42100 TELEPHONE		1,681.70	371.22	1,500.00	500.00	156.63	1,000.00	1,000.00	1,000.00	1,000.00
SM01.4560.42400 WATER CHARGE		0.00	420.00	500.00	500.00	112.50	500.00	500.00	500.00	500.00
SM01.4560.43000 INSURANCE		7,606.00	10,181.00	7,000.00	13,070.00	12,986.00	11,000.00	11,000.00	11,000.00	11,000.00
SM01.4560.44110 PROPERTY REPAIR		14,100.00	2,470.00	10,000.00	3,930.00	2,450.00	10,000.00	10,000.00	10,000.00	10,000.00
SM01.4560.45045 ADMINISTRATIVE CHARGES		2,208.00	2,553.00	3,415.00	3,415.00	1,707.50	2,613.00	2,613.00	2,613.00	2,613.00
SM01.4560.46900 MISCELLANEOUS & TRAVEL		3,433.23	3,216.73	3,000.00	4,000.00	3,072.42	3,500.00	3,500.00	3,500.00	3,500.00
Total Group 4 CONTRACTUAL EXPENSE										
		42,032.41	33,499.91	45,915.00	49,702.00	29,650.11	49,613.00	49,613.00	49,613.00	49,613.00
Total Dept 4560 DUNE RESTORATION										

Report Date: 10/14/2015

Account Table:

TOWN OF ISLIP
Budget Preparation Publication

BUD4050 1.0 Page 250 of 314 Prepared By: JLUDWIG

Alt. Sort Table:

Account Description		013 2014 tual Actual	Original 2015 Budget	Adjusted 2015 Budget	2015 Actual Per 1-9	2016 DEPT REQ Stage	2016 COMP MTGS Stage	2016 TENT BUD Stage	2016 PREL BUD Stage
Fund SM01	FAIR HARBOR-DUNEWOO	DD MED.							
Type E	Expense								
Dept 4560	DUNE RESTORATION								
	42,032	.41 33,949.91	47,915.00	51,702.00	29,650.11	51,613.00	51,613.00	51,613.00	51,613.00
Total Type E Expense									
	42,032	.41 33,949.91	47,915.00	51,702.00	29,650.11	51,613.00	51,613.00	51,613.00	51,613.00
Total Fund SM01 FAIR HARBOR-DUNEWOOD	MED.								
	3,265	.28 (4,705.46)	0.00	3,787.00	(843.03)	0.00	0.00	0.00	0.00

Report Date: 10/14/2015

TOWN OF ISLIP
Budget Preparation Publication

Page 251 of 314

Prepared By: JLUDWIG

BUD4050 1.0

Account Table:
Alt. Sort Table:

Account Description	2013 Actual	2014 Actual	Original 2015 Budget	Adjusted 2015 Budget	2015 Actual Per 1-9	2016 DEPT REQ Stage	2016 COMP MTGS Stage	2016 TENT BUD Stage	2016 PREL BUD Stage
	MET STREET IMPROVEMEN	IT							
Type R Rev Group	enue								
SM02.0000.01001.06 REAL ESTATE TAXES.REAL ESTAT TAXES	E 175,200.00	175,200.00	175,200.00	175,200.00	175,200.00	171,405.00	166,405.00	166,405.00	166,405.00
SM02.0000.01002.09 APPRO F BAL.GENERAL	0.00	0.00	39,517.00	39,517.00	0.00	39,517.00	44,517.00	44,517.00	44,517.00
SM02.0000.02401.09 INTEREST EARNINGS.GENERAL	1,227.24	845.28	900.00	900.00	501.74	600.00	600.00	600.00	600.00
Total Group									
	(176,427.24)	(176,045.28)	(215,617.00)	(215,617.00)	(175,701.74)	(211,522.00)	(211,522.00)	(211,522.00)	(211,522.00)
Total Dept 0000									
	(176,427.24)	(176,045.28)	(215,617.00)	(215,617.00)	(175,701.74)	(211,522.00)	(211,522.00)	(211,522.00)	(211,522.00)
Total Type R Revenue									
	(176,427.24)	(176,045.28)	(215,617.00)	(215,617.00)	(175,701.74)	(211,522.00)	(211,522.00)	(211,522.00)	(211,522.00)

Report Date: 10/14/2015

Account Table:

TOWN OF ISLIP
Budget Preparation Publication

BUD4050 1.0 Page 252 of 314 Prepared By: JLUDWIG

Alt. Sort Table:

Account Description	2013 Actual	2014 Actual	Original 2015 Budget	Adjusted 2015 Budget	2015 Actual Per 1-9	2016 DEPT REQ Stage	2016 COMP MTGS Stage	2016 TENT BUD Stage	2016 PREL BUD Stage
Fund SM02	KISMET STREET IMPROVEMENT								
Туре Е	Expense								
Dept 4560	DUNE RESTORATION								
Group 4	CONTRACTUAL EXPENSE								
SM02.4560.44110 PROPERTY REPAIR	0.00	0.00	15,000.00	15,000.00	0.00	15,000.00	15,000.00	15,000.00	15,000.00
SM02.4560.45045 ADMINISTRATIVE CHARGES	13,855.00	12,835.00	14,121.00	14,121.00	7,060.50	15,362.00	15,362.00	15,362.00	15,362.00
SM02.4560.46900 MISCELLANEOUS & TRAVEL	0.00	0.00	1,687.00	1,687.00	0.00	1,687.00	1,687.00	1,687.00	1,687.00
Total Group 4 CONTRACTUAL EXPENSE									
	13,855.00	12,835.00	30,808.00	30,808.00	7,060.50	32,049.00	32,049.00	32,049.00	32,049.00
Total Dept 4560 DUNE RESTORATION	13,855.00	12,835.00	30,808.00	30,808.00	7,060.50	32,049.00	32,049.00	32,049.00	32,049.00

Report Date: 10/14/2015

Account Table:

TOWN OF ISLIP Budget Preparation Publication

BUD4050 1.0 Page 253 of 314 Prepared By: JLUDWIG

Alt. Sort Table:

Account Description	2013 Actual	2014 Actual	Original 2015 Budget	Adjusted 2015 Budget	2015 Actual Per 1-9	2016 DEPT REQ Stage	2016 COMP MTGS Stage	2016 TENT BUD Stage	2016 PREL BUD Stage
Fund SM02 Type E Dept 9730 Group 6	KISMET STREET IMPROVEMENT Expense DEBT SERVICE PRINCIPAL ON INDEBTEDNESS								,
SM02.9730.60010 SERIAL BONDS - PRINCIPAL	129,346.75	153,885.32	160,419.00	160,419.00	160,418.12	167,293.00	167,293.00	167,293.00	167,293.00
Total Group 6 PRINCIPAL ON INDEBTEDNES									
	129,346.75	153,885.32	160,419.00	160,419.00	160,418.12	167,293.00	167,293.00	167,293.00	167,293.00
Group 7	INTEREST ON INDEBTEDNESS								
SM02.9730.70010 SERIAL BONDS INTEREST	35,310.35	30,703.08	24,390.00	24,390.00	11,482.58	12,180.00	12,180.00	12,180.00	12,180.00
Total Group 7 INTEREST ON INDEBTEDNES	s								
	35,310.35	30,703.08	24,390.00	24,390.00	11,482.58	12,180.00	12,180.00	12,180.00	12,180.00
Total Dept 9730 DEBT SERVICE									
	164,657.10	184,588.40	184,809.00	184,809.00	171,900.70	179,473.00	179,473.00	179,473.00	179,473.00
Total Type E Expense									
•	178,512.10	197,423.40	215,617.00	215,617.00	178,961.20	211,522.00	211,522.00	211,522.00	211,522.00
Total Fund SM02 KISMET STREET IMPROVEME	:NT								
	2,084.86	21,378.12	0.00	0.00	3,259.46	0.00	0.00	0.00	0.00

Report Date: 10/14/2015

Account Table:
Alt. Sort Table:

TOWN OF ISLIP Budget Preparation Publication

BUD4050 1.0 Page 254 of 314 Prepared By: JLUDWIG

Account	2013 Actual		Original 2015 Budget	Adjusted 2015 Budget	2015 Actual Per 1-9	2016 DEPT REQ Stage	2016 COMP MTGS Stage	2016 TENT BUD Stage	2016 PREL BUD Stage
Description Fund SM03	BAY TOWNE DRAINAGE	Actual	Buuget	Budget	Fei 1-3	Stage	Stage	Stage	Stage
Type R	Revenue								
Group	Revenue								
SM03.0000.01001.06 REAL ESTATE TAXES.REAL E TAXES	STATE 10,109.00	10,109.00	10,109.00	10,109.00	10,109.00	10,110.00	10,110.00	10,110.00	10,110.00
SM03.0000.01002.09 APPRO F BAL.GENERAL	0.00	0.00	992.00	992.00	0.00	992.00	992.00	992.00	992.00
SM03.0000.02401.09 INTEREST EARNINGS.GENER	AL 66.54	51.22	50.00	50.00	34.22	40.00	40.00	40.00	40.00
Total Group									
	(10,175.54)	(10,160.22)	(11,151.00)	(11,151.00)	(10,143.22)	(11,142.00)	(11,142.00)	(11,142.00)	(11,142.00)
Total Dept 0000									
•	(10,175.54)	(10,160.22)	(11,151.00)	(11,151.00)	(10,143.22)	(11,142.00)	(11,142.00)	(11,142.00)	(11,142.00)
Total Type R Revenue									
	(10,175.54)	(10,160.22)	(11,151.00)	(11,151.00)	(10,143.22)	(11,142.00)	(11,142.00)	(11,142.00)	(11,142.00)

Report Date: 10/14/2015

Account Table:

Alt. Sort Table:

TOWN OF ISLIP Budget Preparation Publication

BUD4050 1.0 Page 255 of 314 Prepared By: JLUDWIG

Account Description	2013 Actual	2014 Actual	Original 2015 Budget	Adjusted 2015 Budget	2015 Actual Per 1-9	2016 DEPT REQ Stage	2016 COMP MTGS Stage	2016 TENT BUD Stage	2016 PREL BUD Stage
Fund SM03 Type E Dept 5140 Group 4	BAY TOWNE DRAINAGE Expense ROAD & DRAIN IMPROV. CONTRACTUAL EXPENSE								
SM03.5140.44300 SERVICE CONTRACTS SM03.5140.45045 ADMINISTRATIVE CHARGES	8,575.00 694.00	8,575.00 609.00	10,500.00 651.00	10,500.00 651.00	0.00 325.50	10,500.00	10,500.00 642.00	10,500.00 642.00	10,500.00 642.00
Total Group 4 CONTRACTUAL EXPENSE	9,269.00	9,184.00	11,151.00	11,151.00	325.50	11,142.00	11,142.00	11,142.00	11,142.00
Total Dept 5140 ROAD & DRAIN IMPROV.	9,269.00	9,184.00	11,151.00	11,151.00	325.50	11,142.00	11,142.00	11,142.00	11,142.00
Total Type E Expense	9,269.00	9,184.00	11,151.00	11,151.00	325.50	11,142.00	11,142.00	11,142.00	11,142.00
Total Fund SM03 BAY TOWNE DRAINAGE	(906.54)	(976.22)	0.00	0.00	(9,817.72)	0.00	0.00	0.00	0.00

Report Date: 10/14/2015

Account Table:
Alt. Sort Table:

TOWN OF ISLIP Budget Preparation Publication

BUD4050 1.0 Page 256 of 314 Prepared By: JLUDWIG

Account Description		2013 Actual	2014 Actual	Original 2015 Budget	Adjusted 2015 Budget	2015 Actual Per 1-9	2016 DEPT REQ Stage	2016 COMP MTGS Stage	2016 TENT BUD Stage	2016 PREL BUD Stage
Fund SM04	BAY TOWNE SNOW									
Type R Group	Revenue									
SM04.0000.02401.09 INTEREST EARNINGS.GENE	RAL	49.83	0.00	0.00	0.00	0.00	0.00	0.00	0.00	0.00
Total Group										
		(49.83)	0.00	0.00	0.00	0.00	0.00	0.00	0.00	0.00
Total Dept 0000										
•		(49.83)	0.00	0.00	0.00	0.00	0.00	0.00	0.00	0.00
Total Type R Revenue										
		(49.83)	0.00	0.00	0.00	0.00	0.00	0.00	0.00	0.00
Total Fund SM04 BAY TOWNE SNOW										
		(49.83)	0.00	0.00	0.00	0.00	0.00	0.00	0.00	0.00

Report Date: 10/14/2015

Account Table:
Alt. Sort Table:

TOWN OF ISLIP Budget Preparation Publication

BUD4050 1.0 Page 257 of 314 Prepared By: JLUDWIG

Account Description	2013 Actual	2014 Actual	Original 2015 Budget	Adjusted 2015 Budget	2015 Actual Per 1-9	2016 DEPT REQ Stage	2016 COMP MTGS Stage	2016 TENT BUD Stage	2016 PREL BUD Stage
Fund SM05	CORNELIUS ESTATES E.C.D.								
Type R	Revenue								
Group									
SM05.0000.01001.06 REAL ESTATE TAXES.REAL E TAXES	STATE 205,500.00	30,000.00	30,000.00	30,000.00	30,000.00	20,000.00	20,000.00	20,000.00	20,000.00
SM05.0000.01002.09 APPRO F BAL.GENERAL	0.00	0.00	24,663.00	24,663.00	0.00	17,905.00	17,905.00	17,905.00	17,905.00
SM05.0000.02401.09 INTEREST EARNINGS.GENER	AL 1,119.09	951.83	855.00	855.00	253.26	280.00	280.00	280.00	280.00
Total Group									
	(206,619.09)	(30,951.83)	(55,518.00)	(55,518.00)	(30,253.26)	(38,185.00)	(38,185.00)	(38,185.00)	(38,185.00)
Total Dept 0000									
	(206,619.09)	(30,951.83)	(55,518.00)	(55,518.00)	(30,253.26)	(38,185.00)	(38,185.00)	(38,185.00)	(38,185.00)
Total Type R Revenue									
	(206,619.09)	(30,951.83)	(55,518.00)	(55,518.00)	(30,253.26)	(38,185.00)	(38,185.00)	(38,185.00)	(38,185.00)

Report Date: 10/14/2015

Account Table:
Alt. Sort Table:

TOWN OF ISLIP Budget Preparation Publication

BUD4050 1.0 Page 258 of 314 Prepared By: JLUDWIG

Account Description	2013 Actual	2014 Actual	Original 2015 Budget	Adjusted 2015 Budget	2015 Actual Per 1-9	2016 DEPT REQ Stage	2016 COMP MTGS Stage	2016 TENT BUD Stage	2016 PREL BUD Stage
Fund SM05 Type E Dept 4560 Group 4	CORNELIUS ESTATES E.C.D. Expense DUNE RESTORATION CONTRACTUAL EXPENSE		· ·	· ·		, and the second	· ·	· ·	· ·
SM05.4560.41540 FERTILIZER/SEED/SOD SM05.4560.41740	0.00	6,525.00	6,000.00	6,000.00	0.00	8,000.00	8,000.00	8,000.00	8,000.00
SPRINKLER/IRRIGATION SM05.4560.41965 FENCING	322.37 4,614.33	0.00 9,963.84	4,000.00 9,000.00	4,000.00 9,000.00	0.00 3,469.83	12,000.00 9,000.00	12,000.00 9,000.00	12,000.00 9,000.00	12,000.00 9,000.00
SM05.4560.44110 PROPERTY REPAIR SM05.4560.45045	28,794.05	8,625.00	16,000.00	16,000.00	2,954.10	6,000.00	6,000.00	6,000.00	6,000.00
ADMINISTRATIVE CHARGES SM05.4560.46900 MISCELLANEOUS & TRAVEL	16,376.00 279.06	17,511.00 403.00	19,518.00	19,518.00	9,759.00	2,185.00 1,000.00	2,185.00 1,000.00	2,185.00 1,000.00	2,185.00 1,000.00
Total Group 4 CONTRACTUAL EXPENSE	50,385.81	43,027.84	55,518.00	55,518.00	16,182.93	38,185.00	38,185.00	38,185.00	38,185.00
Total Dept 4560 DUNE RESTORATION	50,385.81	43,027.84	55,518.00	55,518.00	16,182.93	38,185.00	38,185.00	38,185.00	38,185.00

Report Date: 10/14/2015

Account Table:

Alt. Sort Table:

TOWN OF ISLIP Budget Preparation Publication

BUD4050 1.0 Page 259 of 314 Prepared By: JLUDWIG

Account Description	2013 Actual	2014 Actual	Original 2015 Budget	Adjusted 2015 Budget	2015 Actual Per 1-9	2016 DEPT REQ Stage	2016 COMP MTGS Stage	2016 TENT BUD Stage	2016 PREL BUD Stage
Fund SM05	CORNELIUS ESTATES E.C.D.								
Type E	Expense								
Dept 9730	DEBT SERVICE								
Group 6	PRINCIPAL ON INDEBTEDNESS	3							
SM05.9730.60030 BAN - PRINCIPAL	185,000.00	0.00	0.00	0.00	0.00	0.00	0.00	0.00	0.00
Total Group 6 PRINCIPAL ON INDEBTEDNE	ss								
	185,000.00	0.00	0.00	0.00	0.00	0.00	0.00	0.00	0.00
Group 7	INTEREST ON INDEBTEDNESS								
SM05.9730.70030 BAN INTEREST	1,091.50	0.00	0.00	0.00	0.00	0.00	0.00	0.00	0.00
Total Group 7 INTEREST ON INDEBTEDNES	ss								
	1,091.50	0.00	0.00	0.00	0.00	0.00	0.00	0.00	0.00
Total Dept 9730 DEBT SERVICE									
	186,091.50	0.00	0.00	0.00	0.00	0.00	0.00	0.00	0.00
Total Type E Expense									
•	236,477.31	43,027.84	55,518.00	55,518.00	16,182.93	38,185.00	38,185.00	38,185.00	38,185.00
Total Fund SM05 CORNELIUS ESTATES E.C.D.									
	29,858.22	12,076.01	0.00	0.00	(14,070.33)	0.00	0.00	0.00	0.00

Report Date: 10/14/2015

Account Table:

TOWN OF ISLIP Budget Preparation Publication

BUD4050 1.0 Page 260 of 314 Prepared By: JLUDWIG

Alt. Sort Table:

Account Description		2013 Actual	2014 Actual	Original 2015 Budget	Adjusted 2015 Budget	2015 Actual Per 1-9	2016 DEPT REQ Stage	2016 COMP MTGS Stage	2016 TENT BUD Stage	2016 PREL BUD Stage
Fund SM06	LONELYVILI	E EROSION CONT	RL							_
Type R	Revenue									
Group										
SM06.0000.01001.06 REAL ESTATE TAXES.REAL E TAXES	STATE	228,800.00	73,444.00	33,192.00	33,192.00	33,192.00	9,800.00	9,800.00	9,800.00	9,800.00
SM06.0000.02401.09 INTEREST EARNINGS.GENER	AL	1,071.79	1,377.14	870.00	870.00	311.25	200.00	200.00	200.00	200.00
Total Group										
		(229,871.79)	(74,821.14)	(34,062.00)	(34,062.00)	(33,503.25)	(10,000.00)	(10,000.00)	(10,000.00)	(10,000.00)
Total Dept 0000										
		(229,871.79)	(74,821.14)	(34,062.00)	(34,062.00)	(33,503.25)	(10,000.00)	(10,000.00)	(10,000.00)	(10,000.00)
Total Type R Revenue										
		(229,871.79)	(74,821.14)	(34,062.00)	(34,062.00)	(33,503.25)	(10,000.00)	(10,000.00)	(10,000.00)	(10,000.00)

Report Date: 10/14/2015

Account Table:
Alt. Sort Table:

TOWN OF ISLIP Budget Preparation Publication

BUD4050 1.0 Page 261 of 314 Prepared By: JLUDWIG

Account Description	2013 Actual	2014 Actual	Original 2015 Budget	Adjusted 2015 Budget	2015 Actual Per 1-9	2016 DEPT REQ Stage	2016 COMP MTGS Stage	2016 TENT BUD Stage	2016 PREL BUD Stage
Fund SM06	LONELYVILLE EROSION CONTR	L							
Type E	Expense								
Dept 4560	DUNE RESTORATION								
Group 4	CONTRACTUAL EXPENSE								
SM06.4560.41540 FERTILIZER/SEED/SOD	0.00	0.00	500.00	500.00	0.00	0.00	0.00	0.00	0.00
SM06.4560.41965 FENCING	1,230.57	0.00	3,000.00	3,000.00	2,074.25	0.00	0.00	0.00	0.00
SM06.4560.44110 PROPERTY REPAIR	49,579.73	0.00	5,000.00	5,000.00	0.00	10,000.00	10,000.00	10,000.00	10,000.00
SM06.4560.45045 ADMINISTRATIVE CHARGES	,	19,944.00	25,062.00	25,062.00	12,531.00	0.00	0.00	0.00	0.00
SM06.4560.46900 MISCELLANEOUS & TRAVEL		0.00	500.00	500.00	0.00	0.00	0.00	0.00	0.00
Total Group 4 CONTRACTUAL EXPENSE									
	69,207.30	19,944.00	34,062.00	34,062.00	14,605.25	10,000.00	10,000.00	10,000.00	10,000.00
Total Dept 4560									
DUNE RESTORATION									
	69,207.30	19,944.00	34,062.00	34,062.00	14,605.25	10,000.00	10,000.00	10,000.00	10,000.00

Report Date: 10/14/2015

Account Table:
Alt. Sort Table:

TOWN OF ISLIP Budget Preparation Publication

BUD4050 1.0 Page 262 of 314 Prepared By: JLUDWIG

Account Description	2013 Actual	2014 Actual	Original 2015 Budget	Adjusted 2015 Budget	2015 Actual Per 1-9	2016 DEPT REQ Stage	2016 COMP MTGS Stage	2016 TENT BUD Stage	2016 PREL BUD Stage
Fund SM06	LONELYVILLE EROSION CONTR	RL							
Type E	Expense								
Dept 9730	DEBT SERVICE								
Group 6	PRINCIPAL ON INDEBTEDNESS								
SM06.9730.60030 BAN - PRINCIPAL	240,000.00	0.00	0.00	0.00	0.00	0.00	0.00	0.00	0.00
Total Group 6 PRINCIPAL ON INDEBTEDNES	ss								
	240,000.00	0.00	0.00	0.00	0.00	0.00	0.00	0.00	0.00
Group 7	INTEREST ON INDEBTEDNESS								
SM06.9730.70030 BAN INTEREST	1,416.00	0.00	0.00	0.00	0.00	0.00	0.00	0.00	0.00
Total Group 7 INTEREST ON INDEBTEDNES:	s								
	1,416.00	0.00	0.00	0.00	0.00	0.00	0.00	0.00	0.00
Total Dept 9730 DEBT SERVICE									
	241,416.00	0.00	0.00	0.00	0.00	0.00	0.00	0.00	0.00
Total Type E Expense									
	310,623.30	19,944.00	34,062.00	34,062.00	14,605.25	10,000.00	10,000.00	10,000.00	10,000.00
Total Fund SM06 LONELYVILLE EROSION CON	TRL								
	80,751.51	(54,877.14)	0.00	0.00	(18,898.00)	0.00	0.00	0.00	0.00

Report Date: 10/14/2015

Account Table:

TOWN OF ISLIP Budget Preparation Publication

BUD4050 1.0 Page 263 of 314 Prepared By: JLUDWIG

Alt. Sort Table:

Account	2013	2014	Original 2015	Adjusted 2015	2015 Actual	2016 DEPT REQ	2016 COMP MTGS	2016 TENT BUD	2016 PREL BUD
Description	Actual	Actual	Budget	Budget	Per 1-9	Stage	Stage	Stage	Stage
•	F/H EROSION CONTROL DIST.						9-	3-	
	Revenue								
Type R Group	Revenue								
•									
SM07.0000.01001.06 REAL ESTATE TAXES.REAL ES TAXES	30,000.00	30,000.00	30,000.00	30,000.00	30,000.00	108,478.00	30,000.00	30,000.00	30,000.00
SM07.0000.01002.09 APPRO F BAL.GENERAL	0.00	0.00	26,000.00	26,000.00	0.00	100,000.00	100,000.00	100,000.00	100,000.00
SM07.0000.02401.09 INTEREST EARNINGS.GENERA	AL 1,103.64	1,604.17	950.00	950.00	534.49	600.00	600.00	600.00	600.00
Total Group									
	(31,103.64)	(31,604.17)	(56,950.00)	(56,950.00)	(30,534.49)	(209,078.00)	(130,600.00)	(130,600.00)	(130,600.00)
Total Dept 0000									
•	(31,103.64)	(31,604.17)	(56,950.00)	(56,950.00)	(30,534.49)	(209,078.00)	(130,600.00)	(130,600.00)	(130,600.00)
Total Type R Revenue									
	(31,103.64)	(31,604.17)	(56,950.00)	(56,950.00)	(30,534.49)	(209,078.00)	(130,600.00)	(130,600.00)	(130,600.00)

Report Date: 10/14/2015

Account Table:
Alt. Sort Table:

TOWN OF ISLIP Budget Preparation Publication

BUD4050 1.0 Page 264 of 314 Prepared By: JLUDWIG

Account Description	2013 Actual	2014 Actual	Original 2015 Budget	Adjusted 2015 Budget	2015 Actual Per 1-9	2016 DEPT REQ Stage	2016 COMP MTGS Stage	2016 TENT BUD Stage	2016 PREL BUD Stage
Fund SM07 Type E Dept 4560 Group 4	F/H EROSION CONTROL DIST. Expense DUNE RESTORATION CONTRACTUAL EXPENSE								
SM07.4560.41740 SPRINKLER/IRRIGATION	0.00	0.00	20,000.00	20,000.00	0.00	25,000.00	25,000.00	25,000.00	25,000.00
SM07.4560.41965 FENCING	2,902.00	0.00	17,711.00	17,711.00	0.00	25,000.00	25,000.00	25,000.00	25,000.00
SM07.4560.44110 PROPERTY REPAIR	85,805.00	4,411.57	10,000.00	10,000.00	0.00	155,000.00	76,522.00	76,522.00	76,522.00
SM07.4560.45045 ADMINISTRATIVE CHARGES	31,983.00	318.00	7,639.00	7,639.00	3,819.50	2,478.00	2,478.00	2,478.00	2,478.00
SM07.4560.46900 MISCELLANEOUS & TRAVEL	369.40	(100.00)	1,600.00	1,600.00	0.00	1,600.00	1,600.00	1,600.00	1,600.00
Total Group 4 CONTRACTUAL EXPENSE									
	121,059.40	4,629.57	56,950.00	56,950.00	3,819.50	209,078.00	130,600.00	130,600.00	130,600.00
Total Dept 4560 DUNE RESTORATION									
	121,059.40	4,629.57	56,950.00	56,950.00	3,819.50	209,078.00	130,600.00	130,600.00	130,600.00
Total Type E Expense									
	121,059.40	4,629.57	56,950.00	56,950.00	3,819.50	209,078.00	130,600.00	130,600.00	130,600.00
Total Fund SM07 F/H EROSION CONTROL DIST	т.								
	89,955.76	(26,974.60)	0.00	0.00	(26,714.99)	0.00	0.00	0.00	0.00

Report Date: 10/14/2015

Account Table:

TOWN OF ISLIP Budget Preparation Publication

BUD4050 1.0 Page 265 of 314 Prepared By: JLUDWIG

Alt. Sort Table:

Account Description	2013 Actual	2014 Actual	Original 2015 Budget	Adjusted 2015 Budget	2015 Actual Per 1-9	2016 DEPT REQ Stage	2016 COMP MTGS Stage	2016 TENT BUD Stage	2016 PREL BUD Stage
Fund SM08	FEHR WAY DRAINAGE DISTRI	СТ							
Type R Group	Revenue								
SM08.0000.02401.09 INTEREST EARNINGS.GENERA	AL 839.12	48.32	0.00	0.00	28.06	0.00	0.00	0.00	0.00
Total Group									
	(839.12)	(48.32)	0.00	0.00	(28.06)	0.00	0.00	0.00	0.00
Total Dept 0000									
•	(839.12)	(48.32)	0.00	0.00	(28.06)	0.00	0.00	0.00	0.00
Total Type R Revenue									
	(839.12)	(48.32)	0.00	0.00	(28.06)	0.00	0.00	0.00	0.00
Total Fund SM08 FEHR WAY DRAINAGE DISTRI	ст								
	(839.12)	(48.32)	0.00	0.00	(28.06)	0.00	0.00	0.00	0.00

Report Date: 10/14/2015

Account Table:
Alt. Sort Table:

TOWN OF ISLIP Budget Preparation Publication

BUD4050 1.0 Page 266 of 314 Prepared By: JLUDWIG

Account Description		2013 Actual	2014 Actual	Original 2015 Budget	Adjusted 2015 Budget	2015 Actual Per 1-9	2016 DEPT REQ Stage	2016 COMP MTGS Stage	2016 TENT BUD Stage	2016 PREL BUD Stage
Fund SM09	B.S.BUSINE	SS IMPR.DIST.								
Type R Group	Revenue									
SM09.0000.01001.06 REAL ESTATE TAXES.REAL TAXES	ESTATE	97,200.00	97,200.00	108,062.00	108,062.00	108,062.00	110,595.00	110,595.00	110,595.00	110,595.00
SM09.0000.02401.09 INTEREST EARNINGS.GENE	RAL	445.84	104.84	150.00	150.00	78.97	90.00	90.00	90.00	90.00
Total Group										
		(97,645.84)	(97,304.84)	(108,212.00)	(108,212.00)	(108,140.97)	(110,685.00)	(110,685.00)	(110,685.00)	(110,685.00)
Total Dept 0000										
		(97,645.84)	(97,304.84)	(108,212.00)	(108,212.00)	(108,140.97)	(110,685.00)	(110,685.00)	(110,685.00)	(110,685.00)
Total Type R Revenue										
		(97,645.84)	(97,304.84)	(108,212.00)	(108,212.00)	(108,140.97)	(110,685.00)	(110,685.00)	(110,685.00)	(110,685.00)

Report Date: 10/14/2015

Account Table:
Alt. Sort Table:

TOWN OF ISLIP Budget Preparation Publication

BUD4050 1.0 Page 267 of 314 Prepared By: JLUDWIG

Account Description	2013 Actual	2014 Actual	Original 2015 Budget	Adjusted 2015 Budget	2015 Actual Per 1-9	2016 DEPT REQ Stage	2016 COMP MTGS Stage	2016 TENT BUD Stage	2016 PREL BUD Stage
Fund SM09 Type E Dept 4560	B.S.BUSINESS IMPR.DIST. Expense DUNE RESTORATION		·	·		Ţ	•	·	
Group 4	CONTRACTUAL EXPENSE								
SM09.4560.45000 OUTSIDE PROFESSIONAL	92,913.78	94,010.90	100,769.00	100,769.00	82,638.64	100,769.00	100,769.00	100,769.00	100,769.00
SM09.4560.45045 ADMINISTRATIVE CHARGES	7,865.00	7,080.00	7,443.00	7,443.00	3,721.50	7,416.00	7,416.00	7,416.00	7,416.00
SM09.4560.46900 MISCELLANEOUS & TRAVEL	0.00	0.00	0.00	0.00	0.00	2,500.00	2,500.00	2,500.00	2,500.00
Total Group 4 CONTRACTUAL EXPENSE									
	100,778.78	101,090.90	108,212.00	108,212.00	86,360.14	110,685.00	110,685.00	110,685.00	110,685.00
Total Dept 4560 DUNE RESTORATION									
	100,778.78	101,090.90	108,212.00	108,212.00	86,360.14	110,685.00	110,685.00	110,685.00	110,685.00
Total Type E Expense									
	100,778.78	101,090.90	108,212.00	108,212.00	86,360.14	110,685.00	110,685.00	110,685.00	110,685.00
Total Fund SM09 B.S.BUSINESS IMPR.DIST.									
	3,132.94	3,786.06	0.00	0.00	(21,780.83)	0.00	0.00	0.00	0.00

Report Date: 10/14/2015

Account Table:

TOWN OF ISLIP Budget Preparation Publication

BUD4050 1.0 Page 268 of 314 Prepared By: JLUDWIG

Alt. Sort Table:

Account Description		013 2014 tual Actual	Original 2015 Budget	Adjusted 2015 Budget	2015 Actual Per 1-9	2016 DEPT REQ Stage	2016 COMP MTGS Stage	2016 TENT BUD Stage	2016 PREL BUD Stage
Fund SM10	ATLANTIQUE EROSION C	ONTROL							
Type R	Revenue								
Group									
SM10.0000.01001.06 REAL ESTATE TAXES.REAL ESTAXES	STATE 23,700	.00 23,700.00	23,700.00	23,700.00	23,700.00	21,048.00	21,048.00	21,048.00	21,048.00
SM10.0000.01002.09 APPRO F BAL.GENERAL	0.	.00 0.00	30,796.00	30,796.00	0.00	30,796.00	30,796.00	30,796.00	30,796.00
SM10.0000.02401.09 INTEREST EARNINGS.GENERA	AL 578.	.86 308.56	325.00	325.00	188.63	200.00	200.00	200.00	200.00
Total Group									
	(24,278.	.86) (24,008.56)	(54,821.00)	(54,821.00)	(23,888.63)	(52,044.00)	(52,044.00)	(52,044.00)	(52,044.00)
Total Dept 0000									
	(24,278.	.86) (24,008.56)	(54,821.00)	(54,821.00)	(23,888.63)	(52,044.00)	(52,044.00)	(52,044.00)	(52,044.00)
Total Type R Revenue									
	(24,278.	.86) (24,008.56)	(54,821.00)	(54,821.00)	(23,888.63)	(52,044.00)	(52,044.00)	(52,044.00)	(52,044.00)

Report Date: 10/14/2015

Account Table:

TOWN OF ISLIP Budget Preparation Publication

BUD4050 1.0 Page 269 of 314

Prepared By: JLUDWIG

Alt. Sort Table: Fiscal Year: 2016 Period From: 1 To: 9

Account Description	2013 Actual	2014 Actual	Original 2015 Budget	Adjusted 2015 Budget	2015 Actual Per 1-9	2016 DEPT REQ Stage	2016 COMP MTGS Stage	2016 TENT BUD Stage	2016 PREL BUD Stage
Fund SM10 Type E Dept 4560 Group 4	ATLANTIQUE EROSION CONTRO Expense DUNE RESTORATION CONTRACTUAL EXPENSE	DL							
SM10.4560.41540 FERTILIZER/SEED/SOD	0.00	0.00	4,900.00	4,900.00	0.00	4,900.00	4,900.00	4,900.00	4,900.00
SM10.4560.41740 SPRINKLER/IRRIGATION	0.00	0.00	800.00	800.00	0.00	800.00	800.00	800.00	800.00
SM10.4560.41965 FENCING	5,795.00	122.88	14,000.00	14,000.00	2,524.75	14,000.00	14,000.00	14,000.00	14,000.00
SM10.4560.44110 PROPERTY REPAIR	39,535.00	13,378.57	30,000.00	35,232.60	5,232.60	30,000.00	30,000.00	30,000.00	30,000.00
SM10.4560.45045 ADMINISTRATIVE CHARGES	980.00	2,826.00	3,901.00	3,901.00	1,950.50	1,124.00	1,124.00	1,124.00	1,124.00
SM10.4560.46900 MISCELLANEOUS & TRAVEL	156.50	0.00	1,220.00	1,220.00	0.00	1,220.00	1,220.00	1,220.00	1,220.00
Total Group 4 CONTRACTUAL EXPENSE									
	46,466.50	16,327.45	54,821.00	60,053.60	9,707.85	52,044.00	52,044.00	52,044.00	52,044.00
Total Dept 4560 DUNE RESTORATION									
	46,466.50	16,327.45	54,821.00	60,053.60	9,707.85	52,044.00	52,044.00	52,044.00	52,044.00
Total Type E Expense									
·	46,466.50	16,327.45	54,821.00	60,053.60	9,707.85	52,044.00	52,044.00	52,044.00	52,044.00
Total Fund SM10 ATLANTIQUE EROSION CONT	ROI								
E utiligat Encouoti doliti	22,187.64	(7,681.11)	0.00	5,232.60	(14,180.78)	0.00	0.00	0.00	0.00

Report Date: 10/14/2015

Account Table:
Alt. Sort Table:

TOWN OF ISLIP Budget Preparation Publication

BUD4050 1.0 Page 270 of 314 Prepared By: JLUDWIG

Account Description		2013 Actual	2014 Actual	Original 2015 Budget	Adjusted 2015 Budget	2015 Actual Per 1-9	2016 DEPT REQ Stage	2016 COMP MTGS Stage	2016 TENT BUD Stage	2016 PREL BUD Stage
Fund SM11	DUNEWOOD	EROSION CONTRO		Daaget	Daaget	10110	Otage	Otage	Otage	Otage
Type R	Revenue	LINOSION CONTINC)L							
Group	Revende									
SM11.0000.01001.06 REAL ESTATE TAXES.REAL I TAXES	ESTATE	210,000.00	95,000.00	95,000.00	95,000.00	95,000.00	46,475.00	46,475.00	46,475.00	46,475.00
SM11.0000.02401.09 INTEREST EARNINGS.GENE	RAL	525.37	760.17	700.00	700.00	352.62	300.00	300.00	300.00	300.00
Total Group										
		(210,525.37)	(95,760.17)	(95,700.00)	(95,700.00)	(95,352.62)	(46,775.00)	(46,775.00)	(46,775.00)	(46,775.00)
Total Dept 0000										
		(210,525.37)	(95,760.17)	(95,700.00)	(95,700.00)	(95,352.62)	(46,775.00)	(46,775.00)	(46,775.00)	(46,775.00)
Total Type R Revenue										
		(210,525.37)	(95,760.17)	(95,700.00)	(95,700.00)	(95,352.62)	(46,775.00)	(46,775.00)	(46,775.00)	(46,775.00)

Report Date: 10/14/2015

Account Table:
Alt. Sort Table:

TOWN OF ISLIP Budget Preparation Publication

BUD4050 1.0 Page 271 of 314 Prepared By: JLUDWIG

Account Description	2013 Actual	2014 Actual	Original 2015 Budget	Adjusted 2015 Budget	2015 Actual Per 1-9	2016 DEPT REQ Stage	2016 COMP MTGS Stage	2016 TENT BUD Stage	2016 PREL BUD Stage
Fund SM11	DUNEWOOD EROSION CONTRO	DL							
Type E	Expense								
Dept 4560	DUNE RESTORATION								
Group 4	CONTRACTUAL EXPENSE								
SM11.4560.41540 FERTILIZER/SEED/SOD	0.00	0.00	750.00	750.00	0.00	0.00	0.00	0.00	0.00
SM11.4560.41740 SPRINKLER/IRRIGATION	0.00	0.00	2,500.00	2,500.00	0.00	0.00	0.00	0.00	0.00
SM11.4560.41965 FENCING	1,763.52	2,935.80	3,000.00	3,000.00	449.44	6,000.00	6,000.00	6,000.00	6,000.00
SM11.4560.44110 PROPERTY REPAIR	15,303.52	125.00	65,896.00	65,896.00	0.00	40,000.00	40,000.00	40,000.00	40,000.00
SM11.4560.45045 ADMINISTRATIVE CHARGES	19,218.00	21,096.00	23,054.00	23,054.00	11,527.00	275.00	275.00	275.00	275.00
SM11.4560.46900 MISCELLANEOUS & TRAVEL	274.40	239.95	500.00	500.00	0.00	500.00	500.00	500.00	500.00
Total Group 4 CONTRACTUAL EXPENSE									
	36,559.44	24,396.75	95,700.00	95,700.00	11,976.44	46,775.00	46,775.00	46,775.00	46,775.00
Total Dept 4560									
DUNE RESTORATION	36,559.44	24,396.75	95,700.00	95,700.00	11,976.44	46,775.00	46,775.00	46,775.00	46,775.00

Report Date: 10/14/2015

Account Table:
Alt. Sort Table:

TOWN OF ISLIP Budget Preparation Publication

BUD4050 1.0 Page 272 of 314 Prepared By: JLUDWIG

Account Description	2013 Actual	2014 Actual	Original 2015 Budget	Adjusted 2015 Budget	2015 Actual Per 1-9	2016 DEPT REQ Stage	2016 COMP MTGS Stage	2016 TENT BUD Stage	2016 PREL BUD Stage
Fund SM11 Type E Dept 9730 Group 6	DUNEWOOD EROSION CONTR Expense DEBT SERVICE PRINCIPAL ON INDEBTEDNESS								,
SM11.9730.60030 BAN - PRINCIPAL	250,000.00	0.00	0.00	0.00	0.00	0.00	0.00	0.00	0.00
Total Group 6 PRINCIPAL ON INDEBTEDNES									
	250,000.00	0.00	0.00	0.00	0.00	0.00	0.00	0.00	0.00
Group 7	INTEREST ON INDEBTEDNESS	•							
SM11.9730.70030 BAN INTEREST	1,475.00	0.00	0.00	0.00	0.00	0.00	0.00	0.00	0.00
Total Group 7 INTEREST ON INDEBTEDNES:	S								
	1,475.00	0.00	0.00	0.00	0.00	0.00	0.00	0.00	0.00
Total Dept 9730 DEBT SERVICE									
	251,475.00	0.00	0.00	0.00	0.00	0.00	0.00	0.00	0.00
Total Type E Expense									
	288,034.44	24,396.75	95,700.00	95,700.00	11,976.44	46,775.00	46,775.00	46,775.00	46,775.00
Total Fund SM11 DUNEWOOD EROSION CONTR	ROL								
	77,509.07	(71,363.42)	0.00	0.00	(83,376.18)	0.00	0.00	0.00	0.00

Report Date: 10/14/2015

Account Table:

TOWN OF ISLIP Budget Preparation Publication

BUD4050 1.0 Page 273 of 314 Prepared By: JLUDWIG

Alt. Sort Table:

Account Description	2013 Actual	2014 Actual	Original 2015 Budget	Adjusted 2015 Budget	2015 Actual Per 1-9	2016 DEPT REQ Stage	2016 COMP MTGS Stage	2016 TENT BUD Stage	2016 PREL BUD Stage
Fund SM12	SEAVIEW EROSION CONTROL	•							
Type R	Revenue								
Group									
SM12.0000.01001.06 REAL ESTATE TAXES.REAL E TAXES	STATE 369,900.00	195,000.00	195,000.00	195,000.00	195,000.00	95,000.00	85,000.00	85,000.00	85,000.00
SM12.0000.01002.09 APPRO F BAL.GENERAL	0.00	0.00	0.00	0.00	0.00	0.00	10,000.00	10,000.00	10,000.00
SM12.0000.02401.09 INTEREST EARNINGS.GENER	AL 1,392.58	2,288.10	2,000.00	2,000.00	853.83	900.00	900.00	900.00	900.00
Total Group									
	(371,292.58)	(197,288.10)	(197,000.00)	(197,000.00)	(195,853.83)	(95,900.00)	(95,900.00)	(95,900.00)	(95,900.00)
Total Dept 0000									
•	(371,292.58)	(197,288.10)	(197,000.00)	(197,000.00)	(195,853.83)	(95,900.00)	(95,900.00)	(95,900.00)	(95,900.00)
Total Type R Revenue									
	(371,292.58)	(197,288.10)	(197,000.00)	(197,000.00)	(195,853.83)	(95,900.00)	(95,900.00)	(95,900.00)	(95,900.00)

Report Date: 10/14/2015

Account Table:
Alt. Sort Table:

TOWN OF ISLIP Budget Preparation Publication

Page 274 of 314
Prepared By: JLUDWIG

BUD4050 1.0

Account Description	2013 Actual	2014 Actual	Original 2015 Budget	Adjusted 2015 Budget	2015 Actual Per 1-9	2016 DEPT REQ Stage	2016 COMP MTGS Stage	2016 TENT BUD Stage	2016 PREL BUD Stage
Fund SM12 Type E Dept 4560 Group 4	SEAVIEW EROSION CONTROL Expense DUNE RESTORATION CONTRACTUAL EXPENSE								
SM12.4560.41540 FERTILIZER/SEED/SOD	0.00	0.00	4,000.00	4,000.00	0.00	4,000.00	4,000.00	4,000.00	4,000.00
SM12.4560.41965 FENCING	4,008.60	0.00	4,000.00	4,000.00	0.00	4,000.00	4,000.00	4,000.00	4,000.00
SM12.4560.44110 PROPERTY REPAIR	22,982.30	375.00	50,000.00	50,000.00	2,373.80	87,869.00	87,869.00	87,869.00	87,869.00
SM12.4560.44111 PROPERTY REPAIR - BAYSIDE	0.00	0.00	101,747.00	101,747.00	0.00	0.00	0.00	0.00	0.00
SM12.4560.45045 ADMINISTRATIVE CHARGES	31,277.00	32,022.00	37,253.00	37,253.00	18,626.50	31.00	31.00	31.00	31.00
Total Group 4 CONTRACTUAL EXPENSE									
	58,267.90	32,397.00	197,000.00	197,000.00	21,000.30	95,900.00	95,900.00	95,900.00	95,900.00
Total Dept 4560 DUNE RESTORATION									
	58,267.90	32,397.00	197,000.00	197,000.00	21,000.30	95,900.00	95,900.00	95,900.00	95,900.00

Report Date: 10/14/2015

Account Table:

TOWN OF ISLIP
Budget Preparation Publication

BUD4050 1.0 Page 275 of 314 Prepared By: JLUDWIG

Alt. Sort Table: Fiscal Year: 2016 Period From: 1 To: 9

Account Description	2013 Actual	2014 Actual	Original 2015 Budget	Adjusted 2015 Budget	2015 Actual Per 1-9	2016 DEPT REQ Stage	2016 COMP MTGS Stage	2016 TENT BUD Stage	2016 PREL BUD Stage
Fund SM12	SEAVIEW EROSION CONTROL								
Type E	Expense								
Dept 9730	DEBT SERVICE								
Group 6	PRINCIPAL ON INDEBTEDNESS	3							
SM12.9730.60030 BAN - PRINCIPAL	405,000.00	0.00	0.00	0.00	0.00	0.00	0.00	0.00	0.00
Total Group 6 PRINCIPAL ON INDEBTEDNE	ss								
	405,000.00	0.00	0.00	0.00	0.00	0.00	0.00	0.00	0.00
Group 7	INTEREST ON INDEBTEDNESS								
SM12.9730.70030 BAN INTEREST	2,389.50	0.00	0.00	0.00	0.00	0.00	0.00	0.00	0.00
Total Group 7 INTEREST ON INDEBTEDNES	SS								
	2,389.50	0.00	0.00	0.00	0.00	0.00	0.00	0.00	0.00
Total Dept 9730 DEBT SERVICE									
	407,389.50	0.00	0.00	0.00	0.00	0.00	0.00	0.00	0.00
Total Type E Expense									
•	465,657.40	32,397.00	197,000.00	197,000.00	21,000.30	95,900.00	95,900.00	95,900.00	95,900.00
Total Fund SM12 SEAVIEW EROSION CONTRO	ıL								
	94,364.82	(164,891.10)	0.00	0.00	(174,853.53)	0.00	0.00	0.00	0.00

Report Date: 10/14/2015

Account Table:
Alt. Sort Table:

TOWN OF ISLIP Budget Preparation Publication

BUD4050 1.0 Page 276 of 314 Prepared By: JLUDWIG

Account	2013 Actual	2014 Actual	Original 2015 Budget	Adjusted 2015 Budget	2015 Actual Per 1-9	2016 DEPT REQ Stage	2016 COMP MTGS Stage	2016 TENT BUD Stage	2016 PREL BUD Stage
Description		Actual	Budget	Budget	Per 1-9	Stage	Stage	Stage	Stage
	KISMET EROSION CONTROL Revenue								
Type R Group	Revenue								
SM13.0000.01001.06 REAL ESTATE TAXES.REAL ES TAXES	STATE 35,100.00	35,100.00	35,100.00	35,100.00	35,100.00	35,100.00	35,100.00	35,100.00	35,100.00
SM13.0000.01002.09 APPRO F BAL.GENERAL	0.00	0.00	28,218.00	28,218.00	0.00	46,687.00	46,687.00	46,687.00	46,687.00
SM13.0000.02401.09 INTEREST EARNINGS.GENERA	AL 641.91	615.10	650.00	650.00	407.72	400.00	400.00	400.00	400.00
Total Group									
	(35,741.91)	(35,715.10)	(63,968.00)	(63,968.00)	(35,507.72)	(82,187.00)	(82,187.00)	(82,187.00)	(82,187.00)
Total Dept 0000									
•	(35,741.91)	(35,715.10)	(63,968.00)	(63,968.00)	(35,507.72)	(82,187.00)	(82,187.00)	(82,187.00)	(82,187.00)
Total Type R Revenue									
	(35,741.91)	(35,715.10)	(63,968.00)	(63,968.00)	(35,507.72)	(82,187.00)	(82,187.00)	(82,187.00)	(82,187.00)

Report Date: 10/14/2015

Account Table:
Alt. Sort Table:

TOWN OF ISLIP Budget Preparation Publication

BUD4050 1.0 Page 277 of 314 Prepared By: JLUDWIG

Account	2013	2014	Original 2015	Adjusted 2015	2015 Actual	2016 DEPT REQ	2016 COMP MTGS	2016 TENT BUD	2016 PREL BUD
Description	Actual	Actual	Budget	Budget	Per 1-9	Stage	Stage	Stage	Stage
Fund SM13	KISMET EROSION CONTROL								
Type E	Expense DUNE RESTORATION								
Dept 4560 Group 4	CONTRACTUAL EXPENSE								
	CONTRACTOAL EXPENSE								
SM13.4560.41540 FERTILIZER/SEED/SOD	0.00	0.00	12,000.00	12,000.00	0.00	12,000.00	12,000.00	12,000.00	12,000.00
SM13.4560.41965 FENCING	5,489.00	0.00	12,000.00	12,000.00	0.00	12,000.00	12,000.00	12,000.00	12,000.00
SM13.4560.44110 PROPERTY REPAIR	75.761.69	2.250.00	25.000.00	32,288.00	0.00	50,000.00	50,000.00	50,000.00	50,000.00
SM13.4560.45045 ADMINISTRATIVE CHARGES	,	2,465.00	6,968.00	6,968.00	3,484.00	187.00	187.00	187.00	187.00
SM13.4560.46900 MISCELLANEOUS & TRAVEL	0.00	0.00	8,000.00	8,000.00	0.00	8,000.00	8,000.00	8,000.00	8,000.00
Total Group 4 CONTRACTUAL EXPENSE									·
	83,462.69	4,715.00	63,968.00	71,256.00	3,484.00	82,187.00	82,187.00	82,187.00	82,187.00
Total Dept 4560 DUNE RESTORATION									
	83,462.69	4,715.00	63,968.00	71,256.00	3,484.00	82,187.00	82,187.00	82,187.00	82,187.00
Total Type E Expense									
	83,462.69	4,715.00	63,968.00	71,256.00	3,484.00	82,187.00	82,187.00	82,187.00	82,187.00
Total Fund SM13 KISMET EROSION CONTROL									
	47,720.78	(31,000.10)	0.00	7,288.00	(32,023.72)	0.00	0.00	0.00	0.00

Report Date: 10/14/2015

Account Table:

TOWN OF ISLIP
Budget Preparation Publication

BUD4050 1.0 Page 278 of 314 Prepared By: JLUDWIG

Alt. Sort Table:

Account Description		2013 Actual	2014 Actual	Original 2015 Budget	Adjusted 2015 Budget	2015 Actual Per 1-9	2016 DEPT REQ Stage	2016 COMP MTGS Stage	2016 TENT BUD Stage	2016 PREL BUD Stage
Fund SM14	ROBBINS RES	ST ECD								
Type R	Revenue									
Group										
SM14.0000.01001.06 REAL ESTATE TAXES.REAL TAXES	ESTATE	0.00	0.00	25,000.00	25,000.00	25,000.00	25,000.00	25,000.00	25,000.00	25,000.00
Total Group										
	_	0.00	0.00	(25,000.00)	(25,000.00)	(25,000.00)	(25,000.00)	(25,000.00)	(25,000.00)	(25,000.00)
Total Dept 0000										
	_	0.00	0.00	(25,000.00)	(25,000.00)	(25,000.00)	(25,000.00)	(25,000.00)	(25,000.00)	(25,000.00)
Total Type R Revenue										
	_	0.00	0.00	(25,000.00)	(25,000.00)	(25,000.00)	(25,000.00)	(25,000.00)	(25,000.00)	(25,000.00)

Report Date: 10/14/2015

Account Table:
Alt. Sort Table:

TOWN OF ISLIP Budget Preparation Publication

BUD4050 1.0 Page 279 of 314

Prepared By: JLUDWIG

Fiscal Year: 2016	Period From:	1 To: 9
-------------------	--------------	---------

Account Description	2013 Actual	2014 Actual	Original 2015 Budget	Adjusted 2015 Budget	2015 Actual Per 1-9	2016 DEPT REQ Stage	2016 COMP MTGS Stage	2016 TENT BUD Stage	2016 PREL BUD Stage
Fund SM14 Type E Dept 4560 Group 4	ROBBINS REST ECD Expense DUNE RESTORATION CONTRACTUAL EXPENSE								
SM14.4560.41540 FERTILIZER/SEED/SOD	0.00	0.00	2,500.00	2,500.00	0.00	12,000.00	12,000.00	12,000.00	12,000.00
SM14.4560.41740 SPRINKLER/IRRIGATION	0.00	0.00	1,500.00	1,500.00	0.00	1,500.00	1,500.00	1,500.00	1,500.00
SM14.4560.41965 FENCING SM14.4560.44110	0.00	0.00	7,500.00	7,500.00	1,869.50	2,500.00	2,500.00	2,500.00	2,500.00
PROPERTY REPAIR	0.00	0.00	10,000.00	10,000.00	2,250.00	8,000.00	8,000.00	8,000.00	8,000.00
SM14.4560.46900 MISCELLANEOUS & TRAVEL	0.00	0.00	3,500.00	3,500.00	0.00	1,000.00	1,000.00	1,000.00	1,000.00
Total Group 4 CONTRACTUAL EXPENSE									
	0.00	0.00	25,000.00	25,000.00	4,119.50	25,000.00	25,000.00	25,000.00	25,000.00
Total Dept 4560 DUNE RESTORATION									
	0.00	0.00	25,000.00	25,000.00	4,119.50	25,000.00	25,000.00	25,000.00	25,000.00
Total Type E Expense									
	0.00	0.00	25,000.00	25,000.00	4,119.50	25,000.00	25,000.00	25,000.00	25,000.00
Total Fund SM14 ROBBINS REST ECD									
	0.00	0.00	0.00	0.00	(20,880.50)	0.00	0.00	0.00	0.00

Report Date: 10/14/2015

Account Table:

TOWN OF ISLIP Budget Preparation Publication

BUD4050 1.0 Page 280 of 314 Prepared By: JLUDWIG

Alt. Sort Table:

Account	2013 Actual	2014 Actual	Original 2015 Budget	Adjusted 2015 Budget	2015 Actual Per 1-9	2016 DEPT REQ Stage	2016 COMP MTGS Stage	2016 TENT BUD Stage	2016 PREL BUD Stage
Description		Actual	Buuget	Budget	rei i-a	Stage	Stage	Stage	Stage
	UARD DISTRICT								
Type R Reven	ue								
SP02.0000.01001.06									
REAL ESTATE TAXES.REAL ESTATE TAXES	609,522.00	639,188.00	639,440.00	639,440.00	639,440.00	709,379.00	633,129.00	633,129.00	633,129.00
SP02.0000.01002.09 APPRO F BAL.GENERAL	0.00	0.00	25,000.00	25,000.00	0.00	0.00	25,000.00	25,000.00	25,000.00
SP02.0000.02401.01 INTEREST EARNINGS.RECREATION	1,256.03	1,126.24	1,300.00	1,300.00	953.60	1,000.00	1,000.00	1,000.00	1,000.00
SP02.0000.02701.09	1,230.03	1,120.24	1,300.00	1,300.00	955.00	1,000.00	1,000.00	1,000.00	1,000.00
REFUND PRIOR YEAR APPR.GENERA	L 0.00	0.00	0.00	0.00	397.52	0.00	0.00	0.00	0.00
Total Group									
	(610,778.03)	(640,314.24)	(665,740.00)	(665,740.00)	(640,791.12)	(710,379.00)	(659,129.00)	(659,129.00)	(659,129.00)
Total Dept 0000									
	(610,778.03)	(640,314.24)	(665,740.00)	(665,740.00)	(640,791.12)	(710,379.00)	(659,129.00)	(659,129.00)	(659,129.00)
Total Type R									
Revenue							_		
	(610,778.03)	(640,314.24)	(665,740.00)	(665,740.00)	(640,791.12)	(710,379.00)	(659,129.00)	(659,129.00)	(659,129.00)

Report Date: 10/14/2015

Account Table:
Alt. Sort Table:

TOWN OF ISLIP Budget Preparation Publication

BUD4050 1.0 Page 281 of 314 Prepared By: JLUDWIG

Account Description	2013 Actual	2014 Actual	Original 2015 Budget	Adjusted 2015 Budget	2015 Actual Per 1-9	2016 DEPT REQ Stage	2016 COMP MTGS Stage	2016 TENT BUD Stage	2016 PREL BUD Stage
Fund SP02 Type E Dept 1980 Group 4	LIFEGUARD DISTRICT Expense MTA PAYROLL TAX CONTRACTUAL EXPENSE								
SP02.1980.41234 MTA PAYROLL TAX Total Group 4 CONTRACTUAL EXPENSE	1,353.21	1,183.06	1,600.00	1,600.00	1,241.21	0.00	1,500.00	1,500.00	1,500.00
Total Dept 1980 MTA PAYROLL TAX	1,353.21	1,183.06	1,600.00	1,600.00	1,241.21	0.00	1,500.00	1,500.00	1,500.00
	1,353.21	1,183.06	1,600.00	1,600.00	1,241.21	0.00	1,500.00	1,500.00	1,500.00

Report Date: 10/14/2015

Account Table:
Alt. Sort Table:

TOWN OF ISLIP Budget Preparation Publication

BUD4050 1.0 Page 282 of 314 Prepared By: JLUDWIG

2013 Actual	2014 Actual	Original 2015 Budget	Adjusted 2015 Budget	2015 Actual Per 1-9	2016 DEPT REQ Stage	2016 COMP MTGS Stage	2016 TENT BUD Stage	2016 PREL BUD Stage
LIFEGUARD DISTRICT								
Expense								
BEACHES								
PERSONAL SERVICES								
12,657.57	9,260.18	0.00	0.00	3,498.99	7,500.00	7,500.00	7,500.00	7,500.00
385,343.16	338,700.17	430,000.00	430,000.00	361,557.63	450,000.00	400,000.00	400,000.00	400,000.00
398,000.73	347,960.35	430,000.00	430,000.00	365,056.62	457,500.00	407,500.00	407,500.00	407,500.00
EQUIPMENT & CAPITAL OUTLA	ΑΥ							
0.00	0.00	3,000.00	3,000.00	0.00	3,000.00	3,000.00	3,000.00	3,000.00
Υ								
0.00	0.00	3,000.00	3,000.00	0.00	3,000.00	3,000.00	3,000.00	3,000.00
CONTRACTUAL EXPENSE								
3,528.10	3,887.19	4,000.00	4,000.00	2,813.17	4,000.00	4,000.00	4,000.00	4,000.00
1,659.36	3,500.00	3,500.00	5,360.00	5,360.00	5,000.00	5,000.00	5,000.00	5,000.00
1,704.05	1,645.24	2,000.00	2,283.37	1,014.23	3,000.00	3,000.00	3,000.00	3,000.00
462.22	467.72	750.00	750.00	259.14	1,000.00	750.00	750.00	750.00
3,639.45	3,199.98	4,500.00	2,630.91	2,263.46	5,000.00	5,000.00	5,000.00	5,000.00
5,450.20	1,573.44	4,000.00	5,019.09	2,083.92	7,500.00	6,500.00	6,500.00	6,500.00
MENT 333.50	1,500.00	1,500.00	540.00	532.50	2,000.00	2,000.00	2,000.00	2,000.00
15,057.24	15,203.10	20,000.00	20,000.00	15,925.00	25,000.00	25,000.00	25,000.00	25,000.00
								·
44,317.00	52,534.00	50,275.00	50,275.00	25,137.50	41,539.00	41,539.00	41,539.00	41,539.00
	Actual LIFEGUARD DISTRICT Expense BEACHES PERSONAL SERVICES 12,657.57 385,343.16 398,000.73 EQUIPMENT & CAPITAL OUTLA 0.00 AY 0.00 CONTRACTUAL EXPENSE 3,528.10 1,659.36 1,704.05 462.22 3,639.45 5,450.20 MENT 333.50	Actual Actual LIFEGUARD DISTRICT Expense BEACHES PERSONAL SERVICES 12,657.57 9,260.18 385,343.16 338,700.17 398,000.73 347,960.35 EQUIPMENT & CAPITAL OUTLAY 0.00 0.00 CONTRACTUAL EXPENSE 3,528.10 3,887.19 1,659.36 3,500.00 1,704.05 1,645.24 462.22 467.72 3,639.45 3,199.98 5,450.20 1,573.44 MENT 333.50 1,500.00	2013 2014 2015 Budget	2013 2014 2015 2015 Budget	2013 Actual Actual Budget Budget Per 1-9	2013 Actual Budget Budget Budget Per 1-9 Stage	COMP MTGS Stage COMP MTGS Stage COMP MTGS Stage Stage COMP MTGS COMP	Memory M

Report Date: 10/14/2015

Account Table:

Alt. Sort Table:

TOWN OF ISLIP Budget Preparation Publication

BUD4050 1.0 Page 283 of 314 Prepared By: JLUDWIG

Account Description		2013 Actual	2014 Actual	Original 2015 Budget	Adjusted 2015 Budget	2015 Actual Per 1-9	2016 DEPT REQ Stage	2016 COMP MTGS Stage	2016 TENT BUD Stage	2016 PREL BUD Stage
Fund SP02	LIFEGUARD [DISTRICT								
Type E	Expense									
Dept 7180	BEACHES									
Group 4	CONTRACTU	AL EXPENSE								
Total Group 4 CONTRACTUAL EXPENSE										
	_	76,473.17	83,783.63	91,025.00	91,108.37	55,634.31	94,539.00	93,289.00	93,289.00	93,289.00
Total Dept 7180 BEACHES										
	-	474,473.90	431,743.98	524,025.00	524,108.37	420,690.93	555,039.00	503,789.00	503,789.00	503,789.00

Report Date: 10/14/2015

Account Table:
Alt. Sort Table:

TOWN OF ISLIP Budget Preparation Publication

BUD4050 1.0 Page 284 of 314 Prepared By: JLUDWIG

Account Description	2013 Actual	2014 Actual	Original 2015 Budget	Adjusted 2015 Budget	2015 Actual Per 1-9	2016 DEPT REQ Stage	2016 COMP MTGS Stage	2016 TENT BUD Stage	2016 PREL BUD Stage
Fund SP02	LIFEGUARD DISTRICT								
Type E	Expense								
Dept 9010	EMPLOYEE BENEFITS								
Group 8	EMPLOYEE BENEFITS								
SP02.9010.80010 STATE RETIREMENT	68,449.12	50,675.70	55,000.00	55,000.00	13,561.91	75,000.00	78,600.00	78,600.00	78,600.00
SP02.9010.80020 SOCIAL SEC TAX	30,475.21	26,513.99	35,000.00	35,000.00	27,895.81	37,500.00	34,000.00	34,000.00	34,000.00
SP02.9010.80055 MTA TAX	0.00	0.00	0.00	0.00	0.00	1,600.00	0.00	0.00	0.00
SP02.9010.80060 UNEMPLOYMENT INSURANCE	4,049.92	0.00	15,000.00	15,000.00	0.00	15,000.00	15,000.00	15,000.00	15,000.00
Total Group 8 EMPLOYEE BENEFITS									
	102,974.25	77,189.69	105,000.00	105,000.00	41,457.72	129,100.00	127,600.00	127,600.00	127,600.00
Total Dept 9010 EMPLOYEE BENEFITS									
	102,974.25	77,189.69	105,000.00	105,000.00	41,457.72	129,100.00	127,600.00	127,600.00	127,600.00

Report Date: 10/14/2015

Account Table:

TOWN OF ISLIP
Budget Preparation Publication

BUD4050 1.0 Page 285 of 314 Prepared By: JLUDWIG

Alt. Sort Table:

Account Description	2013 Actual	2014 Actual	Original 2015 Budget	Adjusted 2015 Budget	2015 Actual Per 1-9	2016 DEPT REQ Stage	2016 COMP MTGS Stage	2016 TENT BUD Stage	2016 PREL BUD Stage
Fund SP02 Type E Dept 9510 Group 9	LIFEGUARD DISTRICT Expense INTERFUND TRANSFERS TRANSFERS								
SP02.9510.90100 TRANS TO WORK/COMP - CS	02 24,111.75	18,737.40	35,115.00	35,115.00	17,557.50	26,240.00	26,240.00	26,240.00	26,240.00
Total Group 9 TRANSFERS									
	24,111.75	18,737.40	35,115.00	35,115.00	17,557.50	26,240.00	26,240.00	26,240.00	26,240.00
Total Dept 9510 INTERFUND TRANSFERS									
	24,111.75	18,737.40	35,115.00	35,115.00	17,557.50	26,240.00	26,240.00	26,240.00	26,240.00
Total Type E Expense									
	602,913.11	528,854.13	665,740.00	665,823.37	480,947.36	710,379.00	659,129.00	659,129.00	659,129.00
Total Fund SP02 LIFEGUARD DISTRICT									
	(7,864.92)	(111,460.11)	0.00	83.37	(159,843.76)	0.00	0.00	0.00	0.00

Report Date: 10/14/2015

Account Table: Alt. Sort Table:

TOWN OF ISLIP Budget Preparation Publication

BUD4050 1.0 Page 286 of 314 Prepared By: JLUDWIG

Account Description	2013 Actual	2014 Actual	Original 2015 Budget	Adjusted 2015 Budget	2015 Actual Per 1-9	2016 DEPT REQ Stage	2016 COMP MTGS Stage	2016 TENT BUD Stage	2016 PREL BUD Stage
Fund SR SOLID WAS	STE								
Type R Revenue									
Group									
SR.0000.01001.06 SOLID WASTE SERVICE FEE.REAL ESTATE TAXES	39,047,348.00	39,347,340.00	38,035,009.00	38,035,009.00	38,044,945.00	0.00	38,044,608.00	38,044,608.00	38,044,608.00
SR.0000.01003.06 FED EPA CLEAN AIR ACT FEE.REAL ESTATE TAXES	3,670,850.00	3,590,950.00	3,231,700.00	3,231,700.00	3,231,700.00	0.00	3,292,230.00	3,292,230.00	3,292,230.00
SR.0000.01004.09 APPROPRIATED RESERVES.GENERAL	0.00	0.00	0.00	0.00	0.00	0.00	650,000.00	650,000.00	650,000.00
SR.0000.01724.09 MISC. REVENUES.GENERAL	8,510.06	5,272.70	0.00	0.00	2,665.75	0.00	0.00	0.00	0.00
SR.0000.02401.03 INTEREST EARNINGS.D.E.C.	91,493.70	61,362.90	47,000.00	47,000.00	41,474.80	49,000.00	49,000.00	49,000.00	49,000.00
SR.0000.02682.09 HEALTH INSURANCE EMPLOYEE CONTRIBUTION.GENERAL	2,749.41	2,982.00	3,000.00	3,000.00	3,453.86	4,000.00	4,000.00	4,000.00	4,000.00
SR.0000.02701.09 REFUND-PRIOR YEAR.GENERAL	0.00	0.00	0.00	0.00	4,068.00	0.00	0.00	0.00	0.00
SR.0000.02705.03 GIFTS & DONATIONS.D.E.C.	2,300.00	3,113.80	0.00	0.00	1,450.00	0.00	0.00	0.00	0.00
SR.0000.02770.09 MISCELLANEOUS INCOME.GENERAL	500,000.00	500,000.00	500,000.00	500,000.00	500,000.00	0.00	0.00	0.00	0.00
SR.0000.03001.09 STOP PROGRAM-NYS.GENERAL	112,544.36	49,838.14	0.00	0.00	0.00	0.00	0.00	0.00	0.00
SR.0000.03002.09 WASTE REDUCTION/RECYCLE PROG.GENERAL	0.00	0.00	0.00	0.00	548,323.03	0.00	0.00	0.00	0.00
Total Group									
	(43,435,795.53)	(43,560,859.54)	(41,816,709.00)	(41,816,709.00)	(42,378,080.44)	(53,000.00)	(42,039,838.00)	(42,039,838.00)	(42,039,838.00
Total Dept 0000									
	(43,435,795.53)	(43,560,859.54)	(41,816,709.00)	(41,816,709.00)	(42,378,080.44)	(53,000.00)	(42,039,838.00)	(42,039,838.00)	(42,039,838.00
Total Type R Revenue									
	(43,435,795.53)	(43,560,859.54)	(41,816,709.00)	(41,816,709.00)	(42,378,080.44)	(53,000.00)	(42,039,838.00)	(42,039,838.00)	(42,039,838.00

Report Date: 10/14/2015

Account Table:
Alt. Sort Table:

TOWN OF ISLIP
Budget Preparation Publication

BUD4050 1.0 Page 287 of 314 Prepared By: JLUDWIG

Account Description	2013 Actual		Original 2015 Budget	Adjusted 2015 Budget	2015 Actual Per 1-9	2016 DEPT REQ Stage	2016 COMP MTGS Stage	2016 TENT BUD Stage	2016 PREL BUD Stage
Fund SR Type E Dept 1980 Group 4	SOLID WASTE Expense MTA PAYROLL TAX CONTRACTUAL EXPENSE								
SR.1980.41234 MTA PAYROLL TAX	2,586.82	2,760.99	2,800.00	2,800.00	1,989.15	2,900.00	2,900.00	2,900.00	2,900.00
Total Group 4 CONTRACTUAL EXPENSE	2,586.82	2,760.99	2,800.00	2,800.00	1,989.15	2,900.00	2,900.00	2,900.00	2,900.00
Total Dept 1980 MTA PAYROLL TAX	2,586.82	2,760.99	2,800.00	2,800.00	1,989.15	2,900.00	2,900.00	2,900.00	2,900.00

Report Date: 10/14/2015

Account Table:
Alt. Sort Table:

TOWN OF ISLIP Budget Preparation Publication

BUD4050 1.0 Page 288 of 314 Prepared By: JLUDWIG

Account Description		013 2014 tual Actua		Adjusted 2015 Budget	2015 Actual Per 1-9	2016 DEPT REQ Stage	2016 COMP MTGS Stage	2016 TENT BUD Stage	2016 PREL BUD Stage
Fund SR	SOLID WASTE								
Type E	Expense								
Dept 8160	D E C ADMINISTRATION								
Group 1	PERSONAL SERVICES								
SR.8160.10807 EXECUTIVE ASSISTANT	67,759	.51 67,759.58	67,500.00	67,500.00	53,395.02	67,500.00	67,500.00	67,500.00	67,500.00
SR.8160.10810 SECRETARY TO COMM	40,153	.84 40,153.82	40,000.00	40,000.00	28,768.08	40,000.00	40,000.00	40,000.00	40,000.00
SR.8160.11000 ACCOUNT CLERK	44,022	.07 45,072.34	44,300.00	44,300.00	33,099.00	46,100.00	46,100.00	46,100.00	46,100.00
SR.8160.11300 CLERK	35,610	.87 36,461.88	35,800.00	35,800.00	26,774.65	37,300.00	37,300.00	37,300.00	37,300.00
SR.8160.11360 CLERK TYPIST	46,715	.48 0.00	0.00	0.00	0.00	0.00	0.00	0.00	0.00
SR.8160.11940 NEIGHBORHOOD AIDE	4,844	.08 49,914.05	50,400.00	50,400.00	37,704.80	52,500.00	52,500.00	52,500.00	52,500.00
SR.8160.12419 SANITATION INSPECTOR SUPI	ERVISOR 16,330	.62 75,900.33	74,500.00	74,500.00	55,739.09	77,500.00	77,500.00	77,500.00	77,500.00
SR.8160.12420 SANITATION INSPECTOR	398,455	.35 407,493.49	409,700.00	409,700.00	306,405.11	431,200.00	431,200.00	431,200.00	431,200.00
SR.8160.12841 SR. SANITATION INSPECTOR	55,054	.35 0.00	0.00	0.00	0.00	0.00	0.00	0.00	0.00
SR.8160.19650 OVERTIME	34,222	.15 36,345.40	35,000.00	35,000.00	16,283.37	38,000.00	38,000.00	38,000.00	38,000.00
SR.8160.19990 PART TIME REGULAR	17,625	.00 16,605.00	30,000.00	30,000.00	8,730.00	30,000.00	30,000.00	30,000.00	30,000.00
SR.8160.19991 PART TIME SUMMER	7,065	.00 8,295.00	17,000.00	17,000.00	7,665.00	17,000.00	17,000.00	17,000.00	17,000.00
Total Group 1 PERSONAL SERVICES			_						
	767,858	.32 784,000.89	804,200.00	804,200.00	574,564.12	837,100.00	837,100.00	837,100.00	837,100.00
Group 2	EQUIPMENT & CAPITAL O	DUTLAY							
SR.8160.22100 FURNITURE & FIXTURES	0	.00 0.00	1,500.00	148.00	0.00	0.00	0.00	0.00	0.00
SR.8160.22200 OFFICE EQUIPMENT	0	.00 0.00	10,000.00	10,000.00	0.00	0.00	0.00	0.00	0.00
SR.8160.22321 VEHICLES SR.8160.22500	24,080	.16 68,739.55	70,000.00	70,000.00	61,824.74	0.00	70,000.00	70,000.00	70,000.00

Report Date: 10/14/2015

Account Table:
Alt. Sort Table:

TOWN OF ISLIP Budget Preparation Publication

BUD4050 1.0 Page 289 of 314 Prepared By: JLUDWIG

Account Description	2013 Actual	2014 Actual	Original 2015 Budget	Adjusted 2015 Budget	2015 Actual Per 1-9	2016 DEPT REQ Stage	2016 COMP MTGS Stage	2016 TENT BUD Stage	2016 PREL BUD Stage
Fund SR	SOLID WASTE								
Type E	Expense								
	D E C ADMINISTRATION								
Group 2	EQUIPMENT & CAPITAL OUT	_AY							
SR.8160.22500 OTHER EQUIPMENT	4,010.00	3,811.72	0.00	0.00	0.00	0.00	0.00	0.00	0.00
SR.8160.22510 RADIOS	0.00	0.00	6,000.00	6,000.00	0.00	0.00	10,000.00	10,000.00	10,000.00
Total Group 2 EQUIPMENT & CAPITAL OUTLA	AY								
	28,090.16	72,551.27	87,500.00	86,148.00	61,824.74	0.00	80,000.00	80,000.00	80,000.00
Group 4	CONTRACTUAL EXPENSE								
SR.8160.40010 PAYMENTS TO CARTERS	12,646,731.31	12,883,530.76	11,255,000.00	11,254,224.42	7,495,342.70	0.00	11,260,315.00	11,260,315.00	11,260,315.00
SR.8160.41000 OFFICE SUPPLIES	2,246.02	1,635.52	2,500.00	3,852.00	1,219.83	0.00	2,500.00	2,500.00	2,500.00
SR.8160.43100 WRAP CANS	66,900.00	34,075.00	70,000.00	70,000.00	68,900.00	0.00	75,000.00	75,000.00	75,000.00
SR.8160.43101 CONTAINER REPLACEMENT	0.00	0.00	0.00	775.58	366.99	0.00	800.00	800.00	800.00
SR.8160.44040 PRINTING & ADVERTISING	38,161.38	38,350.36	90,000.00	80,850.00	21,461.96	0.00	86,000.00	86,000.00	86,000.00
SR.8160.44222 STOP PROGRAM	63,968.50	142,565.00	160,000.00	160,000.00	59,230.00	0.00	175,000.00	175,000.00	175,000.00
SR.8160.44240 TIPPING FEES	20,691,413.88	20,510,688.02	20,424,500.00	20,424,500.00	13,616,090.32	0.00	20,636,700.00	20,636,700.00	20,636,700.00
SR.8160.44241 WRAP TIP FEE	2,091,118.68	1,970,237.54	2,012,000.00	2,012,000.00	1,341,180.56	0.00	1,886,550.00	1,886,550.00	1,886,550.00
SR.8160.44242 PYMNTS TO IRRA - YW TIP FEE	ES 1,037,045.28	1,313,693.06	1,223,000.00	1,223,000.00	815,086.88	0.00	1,221,600.00	1,221,600.00	1,221,600.00
SR.8160.44243 FED'L EPA CLEAN AIR ACT	3,446,842.50	3,400,952.32	3,231,700.00	3,231,700.00	2,236,969.44	0.00	3,292,230.00	3,292,230.00	3,292,230.00
SR.8160.45000 OUTSIDE PROFESSIONAL	53,078.01	60,655.55	55,000.00	55,000.00	0.00	0.00	55,000.00	55,000.00	55,000.00
SR.8160.45011 PROCESSING SERVICE	0.00	0.00	0.00	8,000.00	4,530.00	0.00	5,000.00	5,000.00	5,000.00
SR.8160.45045 ADMINISTRATIVE CHARGES	1,608,250.00	1,595,592.00	1,757,296.00	1,757,296.00	878,648.00	1,753,746.00	1,753,746.00	1,753,746.00	1,753,746.00
SR.8160.46900									

Report Date: 10/14/2015

Account Table:

TOWN OF ISLIP Budget Preparation Publication

BUD4050 1.0 Page 290 of 314 Prepared By: JLUDWIG

Alt. Sort Table:

Account Description	2013 Actual	2014 Actual	Original 2015 Budget	Adjusted 2015 Budget	2015 Actual Per 1-9	2016 DEPT REQ Stage	2016 COMP MTGS Stage	2016 TENT BUD Stage	2016 PREL BUD Stage
Fund SR Type E Dept 8160 Group 4	SOLID WASTE Expense D E C ADMINISTRATION CONTRACTUAL EXPENSE								
SR.8160.46900 MISCELLANEOUS & TRAVEL	8,740.40	7,500.65	3,569.00	4,719.00	4,698.07	0.00	7,500.00	7,500.00	7,500.00
Total Group 4 CONTRACTUAL EXPENSE	41,754,495.96	41,959,475.78	40,284,565.00	40,285,917.00	26,543,724.75	1,753,746.00	40,457,941.00	40,457,941.00	40,457,941.00
Total Dept 8160 D E C ADMINISTRATION									
	42,550,444.44	42,816,027.94	41,176,265.00	41,176,265.00	27,180,113.61	2,590,846.00	41,375,041.00	41,375,041.00	41,375,041.00

Report Date: 10/14/2015

Account Table:
Alt. Sort Table:

TOWN OF ISLIP Budget Preparation Publication

BUD4050 1.0 Page 291 of 314 Prepared By: JLUDWIG

Account Description	2013 Actual	2014 Actual	Original 2015 Budget	Adjusted 2015 Budget	2015 Actual Per 1-9	2016 DEPT REQ Stage	2016 COMP MTGS Stage	2016 TENT BUD Stage	2016 PREL BUD Stage
Fund SR Type E Dept 9010 Group 8	SOLID WASTE Expense EMPLOYEE BENEFITS EMPLOYEE BENEFITS								
SR.9010.80010 STATE RETIREMENT	96,598.49	112,280.86	125,000.00	125,000.00	30,126.68	175,000.00	175,000.00	175,000.00	175,000.00
SR.9010.80020 SOCIAL SEC TAX	58,582.94	61,184.46	65,000.00	65,000.00	43,916.40	68,300.00	68,300.00	68,300.00	68,300.00
SR.9010.80040 HOSP & MEDICAL INSURANCE	237,869.37	251,852.81	280,000.00	280,000.00	190,937.72	275,000.00	289,000.00	289,000.00	289,000.00
SR.9010.80050 WELFARE PAYMENTS	2,370.55	8,932.78	9,150.00	9,150.00	6,318.05	9,500.00	9,500.00	9,500.00	9,500.00
SR.9010.80060 UNEMPLOYMENT INSURANCE	0.00	0.00	25,000.00	25,000.00	0.00	25,000.00	25,000.00	25,000.00	25,000.00
Total Group 8 EMPLOYEE BENEFITS									
	395,421.35	434,250.91	504,150.00	504,150.00	271,298.85	552,800.00	566,800.00	566,800.00	566,800.00
Total Dept 9010 EMPLOYEE BENEFITS									
	395,421.35	434,250.91	504,150.00	504,150.00	271,298.85	552,800.00	566,800.00	566,800.00	566,800.00

Report Date: 10/14/2015

Account Table:

TOWN OF ISLIP Budget Preparation Publication

BUD4050 1.0 Page 292 of 314 Prepared By: JLUDWIG

Alt. Sort Table:

Account Description	2013 Actual	2014 Actual	Original 2015 Budget	Adjusted 2015 Budget	Actual	2016 DEPT REQ Stage	2016 COMP MTGS Stage	2016 TENT BUD Stage	2016 PREL BUD Stage
Fund SR Type E Dept 9510 Group 9	SOLID WASTE Expense INTERFUND TRANSFERS TRANSFERS								
SR.9510.90100 TRANS TO WORK/COMP - CS0 SR.9510.90150 TRANS TO SELF INS CS01)2 41,855.25 19,924.00	33,024.60 30,033.00	64,727.00 68,767.00	64,727.00 68,767.00	32,363.50 34,383.50	56,382.00 63,111.00	54,595.00 40,502.00	54,595.00 40,502.00	54,595.00 40,502.00
Total Group 9 TRANSFERS	61,779.25	63,057.60	133,494.00	133,494.00	66,747.00	119,493.00	95,097.00	95,097.00	95,097.00
Total Dept 9510 INTERFUND TRANSFERS	61,779.25	63,057.60	133,494.00	133,494.00	66,747.00	119,493.00	95,097.00	95,097.00	95,097.00
Total Type E Expense	43,010,231.86	43,316,097.44	41,816,709.00	41,816,709.00	27,520,148.61	3,266,039.00	42,039,838.00	42,039,838.00	42,039,838.00
Total Fund SR SOLID WASTE									, ,
	(425,563.67)	(244,762.10)	0.00	0.00	(14,857,931.83)	3,213,039.00	0.00	0.00	0.0

Report Date: 10/14/2015

Account Table:

TOWN OF ISLIP Budget Preparation Publication

BUD4050 1.0 Page 293 of 314 Prepared By: JLUDWIG

Alt. Sort Table:

Account Description		2013 Actual	2014 Actual	Original 2015 Budget	Adjusted 2015 Budget	2015 Actual Per 1-9	2016 DEPT REQ Stage	2016 COMP MTGS Stage	2016 TENT BUD Stage	2016 PREL BUD Stage
Fund SS01	LEXINGTON	VILLAGE SEWER	DISTRICT							
Type R	Revenue									
Group										
SS01.0000.01001.06 REAL ESTATE TAXES.REAL E TAXES	STATE	0.00	0.00	0.00	0.00	0.00	257,000.00	257,000.00	257,000.00	257,000.00
Total Group										
		0.00	0.00	0.00	0.00	0.00	(257,000.00)	(257,000.00)	(257,000.00)	(257,000.00)
Total Dept 0000										
		0.00	0.00	0.00	0.00	0.00	(257,000.00)	(257,000.00)	(257,000.00)	(257,000.00)
Total Type R Revenue			0.00	0.00	0.00	0.00	(257,000,00)	(257 000 00)	(257,000,00)	(257,000.00)
110101100		0.00	0.00	0.00	0.00	0.00	(257,000.00)	(257,000.00)	(257,000.00)	(257

Report Date: 10/14/2015

Account Table:

Alt. Sort Table:

TOWN OF ISLIP

Budget Preparation Publication

Fiscal Year: 2016 Period From: 1 To: 9

BUD4050 1.0 Page 294 of 314 Prepared By: JLUDWIG

Account Description	2013 Actual	2014 Actual	Original 2015 Budget	Adjusted 2015 Budget	2015 Actual Per 1-9	2016 DEPT REQ Stage	2016 COMP MTGS Stage	2016 TENT BUD Stage	2016 PREL BUD Stage
Fund SS01 Type E Dept 8110 Group 4	LEXINGTON VILLAGE SEWER Expense SEWER ADMINISTRATION CONTRACTUAL EXPENSE	DISTRICT							
SS01.8110.44117 BUILDING MAINTENANCE Total Group 4 CONTRACTUAL EXPENSE	0.00	0.00	0.00	0.00	0.00	77,000.00	77,000.00	77,000.00	77,000.00
Total Dept 8110 SEWER ADMINISTRATION	0.00	0.00	0.00	0.00	0.00	77,000.00	77,000.00	77,000.00	77,000.00

Report Date: 10/14/2015

Account Table:

TOWN OF ISLIP
Budget Preparation Publication

BUD4050 1.0 Page 295 of 314 Prepared By: JLUDWIG

Alt. Sort Table: Fiscal Year: 2016 Period From: 1 To: 9

Account Description	2013 Actua		Original 2015 Budget	Adjusted 2015 Budget	2015 Actual Per 1-9	2016 DEPT REQ Stage	2016 COMP MTGS Stage	2016 TENT BUD Stage	2016 PREL BUD Stage
Type E I Dept 9730	LEXINGTON VILLAGE SEWE Expense DEBT SERVICE	R DISTRICT							
Group									
SS01.9730.60010 SERIAL BONDS - PRINCIPAL	0.00	0.00	0.00	0.00	0.00	50,000.00	50,000.00	50,000.00	50,000.00
SS01.9730.70010 SERIAL BONDS INTEREST	0.00	0.00	0.00	0.00	0.00	130,000.00	130,000.00	130,000.00	130,000.00
Total Group									
	0.00	0.00	0.00	0.00	0.00	180,000.00	180,000.00	180,000.00	180,000.00
Total Dept 9730 DEBT SERVICE									
	0.00	0.00	0.00	0.00	0.00	180,000.00	180,000.00	180,000.00	180,000.00
Total Type E Expense									
·	0.00	0.00	0.00	0.00	0.00	257,000.00	257,000.00	257,000.00	257,000.00
Total Fund SS01 LEXINGTON VILLAGE SEWER I	DISTRICT								
	0.00	0.00	0.00	0.00	0.00	0.00	0.00	0.00	0.00

Report Date: 10/14/2015

Account Table:

TOWN OF ISLIP
Budget Preparation Publication

Page 296 of 314

Prepared By: JLUDWIG

BUD4050 1.0

Alt. Sort Table:

Account Description	2013 Actual	2014 Actual	Original 2015 Budget	Adjusted 2015 Budget	2015 Actual Per 1-9	2016 DEPT REQ Stage	2016 COMP MTGS Stage	2016 TENT BUD Stage	2016 PREL BUD Stage
Fund SW SPECIAL DIS	TRICT FUND								
Type R Revenue Group									
SW.0000.01001.06 REAL ESTATE TAXES.REAL ESTATE TAXES	1,450,000.00	1,396,814.00	1,397,691.00	1,397,691.00	1,397,691.00	1,394,751.00	1,389,751.00	1,389,751.00	1,389,751.00
SW.0000.01002.09 APPRO F BAL.GENERAL	0.00	0.00	75,000.00	75,000.00	0.00	75,000.00	80,000.00	80,000.00	80,000.00
SW.0000.02401.09 INTEREST EARNINGS.GENERAL	5,765.27	2,023.24	1,965.00	1,965.00	1,437.89	1,900.00	1,900.00	1,900.00	1,900.00
SW.0000.02414.09 IDA REC.(IN LIEU OF TXS-TWN).GENERAL	15,023.91	13,622.91	12,000.00	12,000.00	14,598.97	12,000.00	12,000.00	12,000.00	12,000.00
SW.0000.02415.09 IDA REC.(IN LIEU OF TXS- CNTY).GENERAL	215.84	224.32	200.00	200.00	0.00	200.00	200.00	200.00	200.00
Total Group									
	(1,471,005.02)	(1,412,684.47)	(1,486,856.00)	(1,486,856.00)	(1,413,727.86)	(1,483,851.00)	(1,483,851.00)	(1,483,851.00)	(1,483,851.00)
Total Dept 0000									
•	(1,471,005.02)	(1,412,684.47)	(1,486,856.00)	(1,486,856.00)	(1,413,727.86)	(1,483,851.00)	(1,483,851.00)	(1,483,851.00)	(1,483,851.00)
Total Type R									
Revenue	(1,471,005.02)	(1,412,684.47)	(1,486,856.00)	(1,486,856.00)	(1,413,727.86)	(1,483,851.00)	(1,483,851.00)	(1,483,851.00)	(1,483,851.00)

Report Date: 10/14/2015

Account Table:

TOWN OF ISLIP Budget Preparation Publication

Fiscal Year: 2016 Period From: 1 To: 9

BUD4050 1.0 Page 297 of 314 Prepared By: JLUDWIG

Alt. Sort Table:

Account Description	2013 Actual	2014 Actual	Original 2015 Budget	Adjusted 2015 Budget	2015 Actual Per 1-9	2016 DEPT REQ Stage	2016 COMP MTGS Stage	2016 TENT BUD Stage	2016 PREL BUD Stage
Fund SW	SPECIAL DISTRICT FUND								
Type E	Expense								
Dept 8310	TOWN WATER DISTRICT								
Group 4	CONTRACTUAL EXPENSE								
SW.8310.42300 HYDRANT RENTAL	1,340,430.12	1,339,942.08	1,390,000.00	1,390,000.00	670,315.98	1,390,000.00	1,390,000.00	1,390,000.00	1,390,000.00
SW.8310.45045 ADMINISTRATIVE CHARGES	90,216.00	91,014.00	96,856.00	96,856.00	48,428.00	93,851.00	93,851.00	93,851.00	93,851.00
Total Group 4 CONTRACTUAL EXPENSE									
	1,430,646.12	1,430,956.08	1,486,856.00	1,486,856.00	718,743.98	1,483,851.00	1,483,851.00	1,483,851.00	1,483,851.00
Total Dept 8310 TOWN WATER DISTRICT									
	1,430,646.12	1,430,956.08	1,486,856.00	1,486,856.00	718,743.98	1,483,851.00	1,483,851.00	1,483,851.00	1,483,851.00
Total Type E Expense									
	1,430,646.12	1,430,956.08	1,486,856.00	1,486,856.00	718,743.98	1,483,851.00	1,483,851.00	1,483,851.00	1,483,851.00
Total Fund SW SPECIAL DISTRICT FUND									
	(40,358.90)	18,271.61	0.00	0.00	(694,983.88)	0.00	0.00	0.00	0.00

Report Date: 10/14/2015

Account Table:

TOWN OF ISLIP Budget Preparation Publication

Page 298 of 314

Prepared By: JLUDWIG

BUD4050 1.0

Period From: 1 To: 9

Account Description	2013 Actual	2014 Actual	Original 2015 Budget	Adjusted 2015 Budget	2015 Actual Per 1-9	2016 DEPT REQ Stage	2016 COMP MTGS Stage	2016 TENT BUD Stage	2016 PREL BUD Stage
Fund SW01 BRENTWO	OD WATER DISTRI	СТ							
Type R Revenue									
Group									
SW01.0000.01001.06 REAL ESTATE TAXES.REAL ESTATE TAXES	0.00	0.00	0.00	0.00	0.00	413,920.00	0.00	0.00	0.00
SW01.0000.01002.09 APPRO F BAL.GENERAL	0.00	0.00	210,920.00	413,920.00	0.00	0.00	413,920.00	413,920.00	413,920.00
SW01.0000.02140.09 WATER RENTS / MISC SALES.GENERAL	2,202,043.41	2,310,723.18	2,250,000.00	2,250,000.00	866,775.50	2,351,097.00	2,351,097.00	2,351,097.00	2,351,097.00
SW01.0000.02401.09 INTEREST EARNINGS.GENERAL	13,580.81	9,981.38	9,455.00	9,455.00	5,883.31	6,900.00	6,900.00	6,900.00	6,900.00
Total Group									
	(2,215,624.22)	(2,320,704.56)	(2,470,375.00)	(2,673,375.00)	(872,658.81)	(2,771,917.00)	(2,771,917.00)	(2,771,917.00)	(2,771,917.00)
Total Dept 0000									
•	(2,215,624.22)	(2,320,704.56)	(2,470,375.00)	(2,673,375.00)	(872,658.81)	(2,771,917.00)	(2,771,917.00)	(2,771,917.00)	(2,771,917.00)
Total Type R Revenue									
Nevellue	(2,215,624.22)	(2,320,704.56)	(2,470,375.00)	(2,673,375.00)	(872,658.81)	(2,771,917.00)	(2,771,917.00)	(2,771,917.00)	(2,771,917.00)

Report Date: 10/14/2015

Account Table:

TOWN OF ISLIP
Budget Preparation Publication

BUD4050 1.0 Page 299 of 314 Prepared By: JLUDWIG

Alt. Sort Table:

Account Description		2013 Actual	2014 Actual	Original 2015 Budget	Adjusted 2015 Budget	2015 Actual Per 1-9	2016 DEPT REQ Stage	2016 COMP MTGS Stage	2016 TENT BUD Stage	2016 PREL BUD Stage
Fund SW01	BRENTWOOL	WATER DISTRIC	т							
Type E	Expense									
Dept 8310	TOWN WATE	R DISTRICT								
Group 4	CONTRACTU	AL EXPENSE								
SW01.8310.45045 ADMINISTRATIVE CHARGES		127,035.00	136,577.00	160,375.00	160,375.00	80,187.50	161,917.00	161,917.00	161,917.00	161,917.00
SW01.8310.45055 OPERATING AGREEMENT - S	CWA	2,210,686.45	2,302,936.40	2,300,000.00	2,503,000.00	997,121.44	2,600,000.00	2,600,000.00	2,600,000.00	2,600,000.00
Total Group 4 CONTRACTUAL EXPENSE										
	•	2,337,721.45	2,439,513.40	2,460,375.00	2,663,375.00	1,077,308.94	2,761,917.00	2,761,917.00	2,761,917.00	2,761,917.00
Total Dept 8310 TOWN WATER DISTRICT										
		2,337,721.45	2,439,513.40	2,460,375.00	2,663,375.00	1,077,308.94	2,761,917.00	2,761,917.00	2,761,917.00	2,761,917.00

Report Date: 10/14/2015

Account Table:

TOWN OF ISLIP
Budget Preparation Publication

BUD4050 1.0 Page 300 of 314 Prepared By: JLUDWIG

Alt. Sort Table:

Account Description	2013 Actual	2014 Actual	Original 2015 Budget	Adjusted 2015 Budget	2015 Actual Per 1-9	2016 DEPT REQ Stage	2016 COMP MTGS Stage	2016 TENT BUD Stage	2016 PREL BUD Stage
Fund SW01 Type E Dept 9010 Group 8	BRENTWOOD WATER DISTRICE Expense EMPLOYEE BENEFITS EMPLOYEE BENEFITS	СТ							
SW01.9010.80040 HOSP & MEDICAL INSURANCE	E 8,811.60	8,811.60	10,000.00	10,000.00	6,398.90	10,000.00	10,000.00	10,000.00	10,000.00
Total Group 8 EMPLOYEE BENEFITS	8,811.60	8,811.60	10,000.00	10,000.00	6,398.90	10,000.00	10,000.00	10,000.00	10,000.00
Total Dept 9010 EMPLOYEE BENEFITS									
	8,811.60	8,811.60	10,000.00	10,000.00	6,398.90	10,000.00	10,000.00	10,000.00	10,000.00
Total Type E Expense									
	2,346,533.05	2,448,325.00	2,470,375.00	2,673,375.00	1,083,707.84	2,771,917.00	2,771,917.00	2,771,917.00	2,771,917.00
Total Fund SW01 BRENTWOOD WATER DISTRIC	ст								
	130,908.83	127,620.44	0.00	0.00	211,049.03	0.00	0.00	0.00	0.00

Report Date: 10/14/2015

Account Table: Alt. Sort Table:

TOWN OF ISLIP Budget Preparation Publication

BUD4050 1.0 Page 301 of 314 Prepared By: JLUDWIG

Account Description		2013 Actual	2014 Actual	Original 2015 Budget	Adjusted 2015 Budget	2015 Actual Per 1-9	2016 DEPT REQ Stage	2016 COMP MTGS Stage	2016 TENT BUD Stage	2016 PREL BUD Stage
Fund SW02	FAIR HARBOI	R WATER DISTRIC	T							
Type R	Revenue									
Group										
SW02.0000.01001.06 REAL ESTATE TAXES.REAL E TAXES	STATE	305,638.00	291,744.00	294,624.00	294,624.00	294,624.00	364,561.00	364,561.00	364,561.00	364,561.00
SW02.0000.01002.09 APPRO F BAL.GENERAL		0.00	0.00	30,000.00	30,000.00	0.00	10,000.00	10,000.00	10,000.00	10,000.00
SW02.0000.02140.09 WATER RENTS.GENERAL		61,267.28	50,559.87	60,000.00	60,000.00	50,818.24	50,000.00	50,000.00	50,000.00	50,000.00
SW02.0000.02401.09 INTEREST EARNINGS.GENER	AL	641.94	643.62	345.00	345.00	282.18	250.00	250.00	250.00	250.00
Total Group										
	-	(367,547.22)	(342,947.49)	(384,969.00)	(384,969.00)	(345,724.42)	(424,811.00)	(424,811.00)	(424,811.00)	(424,811.00)
Total Dept 0000										
•	-	(367,547.22)	(342,947.49)	(384,969.00)	(384,969.00)	(345,724.42)	(424,811.00)	(424,811.00)	(424,811.00)	(424,811.00)
Total Type R										
Revenue	-	(367,547.22)	(342,947.49)	(384,969.00)	(384,969.00)	(345,724.42)	(424,811.00)	(424,811.00)	(424,811.00)	(424,811.00)

Report Date: 10/14/2015

Account Table:
Alt. Sort Table:

TOWN OF ISLIP Budget Preparation Publication

BUD4050 1.0 Page 302 of 314 Prepared By: JLUDWIG

Account Description	2013 Actual	2014 Actual	Original 2015 Budget	Adjusted 2015 Budget	2015 Actual Per 1-9	2016 DEPT REQ Stage	2016 COMP MTGS Stage	2016 TENT BUD Stage	2016 PREL BUD Stage
Fund SW02	FAIR HARBOR WATER DISTRICT								
Type E	Expense								
Dept 8310	TOWN WATER DISTRICT								
Group 4	CONTRACTUAL EXPENSE								
SW02.8310.42000 ELECTRIC	15,073.09	12,302.34	18,000.00	18,000.00	9,236.49	18,000.00	18,000.00	18,000.00	18,000.00
SW02.8310.43000 INSURANCE	1,720.00	2,492.00	3,000.00	3,351.00	3,351.00	4,000.00	4,000.00	4,000.00	4,000.00
SW02.8310.44051 MAINTENANCE CONTRACTS	48,000.00	48,000.00	61,000.00	61,000.00	36,000.00	48,000.00	48,000.00	48,000.00	48,000.00
SW02.8310.44110 PROPERTY REPAIR	0.00	0.00	20,000.00	19,649.00	0.00	0.00	0.00	0.00	0.00
SW02.8310.45045 ADMINISTRATIVE CHARGES	21,489.00	22,136.00	22,761.00	22,761.00	11,380.50	21,923.00	21,923.00	21,923.00	21,923.00
SW02.8310.46900 MISCELLANEOUS & TRAVEL	0.00	0.00	10,000.00	10,000.00	0.00	0.00	0.00	0.00	0.00
Total Group 4 CONTRACTUAL EXPENSE									
	86,282.09	84,930.34	134,761.00	134,761.00	59,967.99	91,923.00	91,923.00	91,923.00	91,923.00
Total Dept 8310 TOWN WATER DISTRICT									
	86,282.09	84,930.34	134,761.00	134,761.00	59,967.99	91,923.00	91,923.00	91,923.00	91,923.00

Report Date: 10/14/2015

Account Table:
Alt. Sort Table:

TOWN OF ISLIP Budget Preparation Publication

BUD4050 1.0 Page 303 of 314 Prepared By: JLUDWIG

Account Description		2013 Actual	2014 Actual	Original 2015 Budget	Adjusted 2015 Budget	2015 Actual Per 1-9	2016 DEPT REQ Stage	2016 COMP MTGS Stage	2016 TENT BUD Stage	2016 PREL BUD Stage
Fund SW02 Type E Dept 9730 Group 6	FAIR HARBOR WATER Expense DEBT SERVICE PRINCIPAL ON INDEB									
SW02.9730.60010 SERIAL BONDS - PRINCIPAL		0.00	0.00	0.00	0.00	0.00	59,472.00	59,472.00	59,472.00	59,472.00
Total Group 6 PRINCIPAL ON INDEBTEDNE	ss	0.00	0.00	0.00	0.00	0.00	59,472.00	59,472.00	59,472.00	59,472.00
Group 7	INTEREST ON INDEBT	EDNESS								
SW02.9730.70010 SERIAL BONDS INTEREST		0.00	0.00	0.00	0.00	11,583.10	23,208.00	23,208.00	23,208.00	23,208.00
Total Group 7 INTEREST ON INDEBTEDNES	ss				-					
		0.00	0.00	0.00	0.00	11,583.10	23,208.00	23,208.00	23,208.00	23,208.00
Total Dept 9730 DEBT SERVICE										
		0.00	0.00	0.00	0.00	11,583.10	82,680.00	82,680.00	82,680.00	82,680.00

Report Date: 10/14/2015

Alt. Sort Table:

Account Table:

TOWN OF ISLIP Budget Preparation Publication

BUD4050 1.0 Page 304 of 314 Prepared By: JLUDWIG

Account Description	2013 Actual	2014 Actual	Original 2015 Budget	Adjusted 2015 Budget	2015 Actual Per 1-9	2016 DEPT REQ Stage	2016 COMP MTGS Stage	2016 TENT BUD Stage	2016 PREL BUD Stage
Fund SW02 Type E Dept 9780 Group 7	FAIR HARBOR WATER DISTRICT Expense OTHER DEBT SERVICE INTEREST ON INDEBTEDNESS								
SW02.9780.70010 SERIAL BONDS INTEREST	79,542.16	72,887.00	65,971.00	65,971.00	65,970.16	58,786.00	58,786.00	58,786.00	58,786.00
Total Group 7 INTEREST ON INDEBTEDNES	s								
	79,542.16	72,887.00	65,971.00	65,971.00	65,970.16	58,786.00	58,786.00	58,786.00	58,786.00
Group									
SW02.9780.60010 SERIAL BONDS - PRINCIPAL	170,665.00	177,320.16	184,237.00	184,237.00	184,237.00	191,422.00	191,422.00	191,422.00	191,422.00
Total Group									
	170,665.00	177,320.16	184,237.00	184,237.00	184,237.00	191,422.00	191,422.00	191,422.00	191,422.00
Total Dept 9780 OTHER DEBT SERVICE									
· · · · · · · · · · · · · · · · · · ·	250,207.16	250,207.16	250,208.00	250,208.00	250,207.16	250,208.00	250,208.00	250,208.00	250,208.00
Total Type E Expense									
•	336,489.25	335,137.50	384,969.00	384,969.00	321,758.25	424,811.00	424,811.00	424,811.00	424,811.00
Total Fund SW02 FAIR HARBOR WATER DISTRI	ст								
	(31,057.97)	(7,809.99)	0.00	0.00	(23,966.17)	0.00	0.00	0.00	0.00

Report Date: 10/14/2015

Account Table:

TOWN OF ISLIP
Budget Preparation Publication

BUD4050 1.0 Page 305 of 314 Prepared By: JLUDWIG

Alt. Sort Table:

Account Description		2013 Actual	2014 Actual	Original 2015 Budget	Adjusted 2015 Budget	2015 Actual Per 1-9	2016 DEPT REQ Stage	2016 COMP MTGS Stage	2016 TENT BUD Stage	2016 PREL BUD Stage
Fund SW10	RONKONKOMA W	ATER DISTRIC	т					3		
Type R Group	Revenue									
SW10.0000.01001.06 REAL ESTATE TAXES.REAL E- TAXES	STATE	1,000.00	633.00	599.00	599.00	599.00	605.00	605.00	605.00	605.00
SW10.0000.01002.09 APPRO F BAL.GENERAL		0.00	0.00	1,000.00	1,000.00	0.00	1,000.00	1,000.00	1,000.00	1,000.00
SW10.0000.01003.09 REIMB FRM ISLANDIA.GENER	AL	4,912.69	5,011.39	5,500.00	5,500.00	5,304.20	5,500.00	5,500.00	5,500.00	5,500.00
SW10.0000.02401.09 INTEREST EARNINGS.GENER	AL	29.79	11.79	15.00	15.00	7.52	10.00	10.00	10.00	10.00
Total Group										
		(5,942.48)	(5,656.18)	(7,114.00)	(7,114.00)	(5,910.72)	(7,115.00)	(7,115.00)	(7,115.00)	(7,115.00)
Total Dept 0000										
•		(5,942.48)	(5,656.18)	(7,114.00)	(7,114.00)	(5,910.72)	(7,115.00)	(7,115.00)	(7,115.00)	(7,115.00)
Total Type R										
Revenue		(5,942.48)	(5,656.18)	(7,114.00)	(7,114.00)	(5,910.72)	(7,115.00)	(7,115.00)	(7,115.00)	(7,115.00)

Report Date: 10/14/2015

Account Table:
Alt. Sort Table:

TOWN OF ISLIP Budget Preparation Publication

BUD4050 1.0 Page 306 of 314 Prepared By: JLUDWIG

Account Description	2013 Actual	2014 Actual	Original 2015 Budget	Adjusted 2015 Budget	2015 Actual Per 1-9	2016 DEPT REQ Stage	2016 COMP MTGS Stage	2016 TENT BUD Stage	2016 PREL BUD Stage
Fund SW10 Type E Dept 8310 Group 4	RONKONKOMA WATER DISTR Expense TOWN WATER DISTRICT CONTRACTUAL EXPENSE	ICT							
SW10.8310.42400 WATER CHARGES SW10.8310.45045 ADMINISTRATIVE CHARGES	5,372.00 347.00	5,479.92 473.00	6,700.00 414.00	6,700.00 414.00	5,800.12 207.00	6,700.00 415.00	6,700.00 415.00	6,700.00 415.00	6,700.00 415.00
Total Group 4 CONTRACTUAL EXPENSE	5,719.00	5,952.92	7,114.00	7,114.00	6,007.12	7,115.00	7,115.00	7,115.00	7,115.00
Total Dept 8310 TOWN WATER DISTRICT	5,719.00	5,952.92	7,114.00	7,114.00	6,007.12	7,115.00	7,115.00	7,115.00	7,115.00
Total Type E Expense	5,719.00	5,952.92	7,114.00	7,114.00	6,007.12	7,115.00	7,115.00	7,115.00	7,115.00
Total Fund SW10 RONKONKOMA WATER DISTI	(223.48)	296.74	0.00	0.00	96.40	0.00	0.00	0.00	0.00

Report Date: 10/14/2015

Account Table:
Alt. Sort Table:

TOWN OF ISLIP Budget Preparation Publication

BUD4050 1.0 Page 307 of 314 Prepared By: JLUDWIG

Account Description		2013 Actual	2014 Actual	Original 2015 Budget	Adjusted 2015 Budget	2015 Actual Per 1-9	2016 DEPT REQ Stage	2016 COMP MTGS Stage	2016 TENT BUD Stage	2016 PREL BUD Stage
Fund SW11	POND ROAD	Actual	Actual	Duaget	Budget	1 61 1-3	Otage	Otage	Otage	Otage
Type R	Revenue									
Group										
SW11.0000.01001.06 REAL ESTATE TAXES.REAL TAXES	_ ESTATE	12,000.00	9,724.00	9,907.00	9,907.00	9,907.00	9,870.00	9,870.00	9,870.00	9,870.00
SW11.0000.01002.09 APPRO F BAL.GENERAL		0.00	0.00	5,000.00	5,000.00	0.00	5,000.00	5,000.00	5,000.00	5,000.00
SW11.0000.02401.09 INTEREST EARNINGS.GEN	ERAL	130.81	44.38	45.00	45.00	29.52	40.00	40.00	40.00	40.00
Total Group										
	_	(12,130.81)	(9,768.38)	(14,952.00)	(14,952.00)	(9,936.52)	(14,910.00)	(14,910.00)	(14,910.00)	(14,910.00)
Total Dept 0000										
	_	(12,130.81)	(9,768.38)	(14,952.00)	(14,952.00)	(9,936.52)	(14,910.00)	(14,910.00)	(14,910.00)	(14,910.00)
Total Type R Revenue										
		(12,130.81)	(9,768.38)	(14,952.00)	(14,952.00)	(9,936.52)	(14,910.00)	(14,910.00)	(14,910.00)	(14,910.00)

Report Date: 10/14/2015

Account Table:
Alt. Sort Table:

4/2015

TOWN OF ISLIP Budget Preparation Publication

Page 308 of 314
Prepared By: JLUDWIG

BUD4050 1.0

Account Description		2013 Actual	2014 Actual	Original 2015 Budget	Adjusted 2015 Budget	2015 Actual Per 1-9	2016 DEPT REQ Stage	2016 COMP MTGS Stage	2016 TENT BUD Stage	2016 PREL BUD Stage
Fund SW11	POND ROAD									
Type E	Expense									
Dept 8350	WATER DISTRICT A		TION							
Group 4	CONTRACTUAL EXP	PENSE								
SW11.8350.42400 WATER CHARGES	1	3,175.90	12,997.10	14,000.00	14,000.00	12,329.84	14,000.00	14,000.00	14,000.00	14,000.00
SW11.8350.45045 ADMINISTRATIVE CHARGES		859.00	874.00	952.00	952.00	476.00	910.00	910.00	910.00	910.00
Total Group 4 CONTRACTUAL EXPENSE										
	1	4,034.90	13,871.10	14,952.00	14,952.00	12,805.84	14,910.00	14,910.00	14,910.00	14,910.00
Total Dept 8350 WATER DISTRICT ADMINISTR	RATION									
	1	4,034.90	13,871.10	14,952.00	14,952.00	12,805.84	14,910.00	14,910.00	14,910.00	14,910.00
Total Type E Expense										
	1	4,034.90	13,871.10	14,952.00	14,952.00	12,805.84	14,910.00	14,910.00	14,910.00	14,910.00
Total Fund SW11 POND ROAD										
		1,904.09	4,102.72	0.00	0.00	2,869.32	0.00	0.00	0.00	0.00

Report Date: 10/14/2015

Account Table:

TOWN OF ISLIP
Budget Preparation Publication

BUD4050 1.0 Page 309 of 314 Prepared By: JLUDWIG

Alt. Sort Table:

Account Description		2013 Actual	2014 Actual	Original 2015 Budget	Adjusted 2015 Budget	2015 Actual Per 1-9	2016 DEPT REQ Stage	2016 COMP MTGS Stage	2016 TENT BUD Stage	2016 PREL BUD Stage
Fund SW12	NORTH BAY S	HORE								
Type R	Revenue									
Group										
SW12.0000.01001.06 REAL ESTATE TAXES.REAL E TAXES	STATE	35,000.00	30,860.00	30,206.00	30,206.00	30,206.00	29,966.00	29,966.00	29,966.00	29,966.00
SW12.0000.01002.09 APPRO F BAL.GENERAL		0.00	0.00	5,000.00	5,000.00	0.00	5,000.00	5,000.00	5,000.00	5,000.00
SW12.0000.02401.09 INTEREST EARNINGS.GENER	AL	224.05	78.86	80.00	80.00	56.82	80.00	80.00	80.00	80.00
Total Group										
	_	(35,224.05)	(30,938.86)	(35,286.00)	(35,286.00)	(30,262.82)	(35,046.00)	(35,046.00)	(35,046.00)	(35,046.00)
Total Dept 0000										
•	_	(35,224.05)	(30,938.86)	(35,286.00)	(35,286.00)	(30,262.82)	(35,046.00)	(35,046.00)	(35,046.00)	(35,046.00)
Total Type R Revenue										
	_	(35,224.05)	(30,938.86)	(35,286.00)	(35,286.00)	(30,262.82)	(35,046.00)	(35,046.00)	(35,046.00)	(35,046.00)

Report Date: 10/14/2015

Account Table:
Alt. Sort Table:

TOWN OF ISLIP Budget Preparation Publication

BUD4050 1.0 Page 310 of 314 Prepared By: JLUDWIG

Account Description	201 Actus		Original 2015 Budget	Adjusted 2015 Budget	2015 Actual Per 1-9	2016 DEPT REQ Stage	2016 COMP MTGS Stage	2016 TENT BUD Stage	2016 PREL BUD Stage
Fund SW12	NORTH BAY SHORE								
Type E	Expense								
Dept 8350	WATER DISTRICT ADMINIST	TRATION							
Group 4	CONTRACTUAL EXPENSE								
SW12.8350.42400 WATER CHARGES	31,636.26	6 29,218.30	33,000.00	33,000.00	30,447.24	33,000.00	33,000.00	33,000.00	33,000.00
SW12.8350.45045 ADMINISTRATIVE CHARGES	2,136.00	2,135.00	2,286.00	2,286.00	1,143.00	2,046.00	2,046.00	2,046.00	2,046.00
Total Group 4 CONTRACTUAL EXPENSE									
	33,772.20	31,353.30	35,286.00	35,286.00	31,590.24	35,046.00	35,046.00	35,046.00	35,046.00
Total Dept 8350 WATER DISTRICT ADMINISTR	RATION								
	33,772.20	31,353.30	35,286.00	35,286.00	31,590.24	35,046.00	35,046.00	35,046.00	35,046.00
Total Type E Expense									
	33,772.20	31,353.30	35,286.00	35,286.00	31,590.24	35,046.00	35,046.00	35,046.00	35,046.00
Total Fund SW12 NORTH BAY SHORE									
	(1,451.79	9) 414.44	0.00	0.00	1,327.42	0.00	0.00	0.00	0.00

Report Date: 10/14/2015

Account Table:

TOWN OF ISLIP
Budget Preparation Publication

BUD4050 1.0 Page 311 of 314 Prepared By: JLUDWIG

Alt. Sort Table:

Account Description		2013 Actual	2014 Actual	Original 2015 Budget	Adjusted 2015 Budget	2015 Actual Per 1-9	2016 DEPT REQ Stage	2016 COMP MTGS Stage	2016 TENT BUD Stage	2016 PREL BUD Stage
Fund SW14	PINE AIRE DRIVE									
Type R Group	Revenue									
SW14.0000.01001.06 REAL ESTATE TAXES.REAL ESTAXES	STATE	500.00	0.00	0.00	0.00	0.00	0.00	0.00	0.00	0.00
SW14.0000.02401.09 INTEREST EARNINGS.GENERA	AL	31.20	0.00	0.00	0.00	0.00	0.00	0.00	0.00	0.00
Total Group										
		(531.20)	0.00	0.00	0.00	0.00	0.00	0.00	0.00	0.00
Total Dept 0000										
•		(531.20)	0.00	0.00	0.00	0.00	0.00	0.00	0.00	0.00
Total Type R Revenue										
		(531.20)	0.00	0.00	0.00	0.00	0.00	0.00	0.00	0.00
Total Fund SW14 PINE AIRE DRIVE										
		(531.20)	0.00	0.00	0.00	0.00	0.00	0.00	0.00	0.00

Report Date: 10/14/2015

Account Table:

TOWN OF ISLIP Budget Preparation Publication

BUD4050 1.0 Page 312 of 314 Prepared By: JLUDWIG

Alt. Sort Table:

Account Description		2013 Actual	2014 Actual	Original 2015 Budget	Adjusted 2015 Budget	2015 Actual Per 1-9	2016 DEPT REQ Stage	2016 COMP MTGS Stage	2016 TENT BUD Stage	2016 PREL BUD Stage
Fund SW15	T.O.I. WATER	SUPPLY								
Type R	Revenue									
Group										
SW15.0000.01001.06 REAL ESTATE TAXES.REAL E TAXES	STATE	170,000.00	139,145.00	140,349.00	140,349.00	140,349.00	139,655.00	134,655.00	134,655.00	134,655.00
SW15.0000.01002.09 APPRO F BAL.GENERAL		0.00	0.00	20,000.00	20,000.00	0.00	20,000.00	25,000.00	25,000.00	25,000.00
SW15.0000.02401.09 INTEREST EARNINGS.GENER	AL	845.36	279.70	300.00	300.00	202.62	300.00	300.00	300.00	300.00
Total Group										
	_	(170,845.36)	(139,424.70)	(160,649.00)	(160,649.00)	(140,551.62)	(159,955.00)	(159,955.00)	(159,955.00)	(159,955.00)
Total Dept 0000										
	-	(170,845.36)	(139,424.70)	(160,649.00)	(160,649.00)	(140,551.62)	(159,955.00)	(159,955.00)	(159,955.00)	(159,955.00)
Total Type R Revenue										
	_	(170,845.36)	(139,424.70)	(160,649.00)	(160,649.00)	(140,551.62)	(159,955.00)	(159,955.00)	(159,955.00)	(159,955.00)

Report Date: 10/14/2015

Account Table:

TOWN OF ISLIP Budget Preparation Publication

BUD4050 1.0 Page 313 of 314 Prepared By: JLUDWIG

Alt. Sort Table:

Account Description	2013 Actual	2014 Actual	Original 2015 Budget	Adjusted 2015 Budget	2015 Actual Per 1-9	2016 DEPT REQ Stage	2016 COMP MTGS Stage	2016 TENT BUD Stage	2016 PREL BUD Stage
Fund SW15 Type E Dept 5142 Group 4	T.O.I. WATER SUPPLY Expense SNOW REMOVAL CONTRACTUAL EXPENSE								
SW15.5142.44300 SERVICE CONTRACTS SW15.5142.45045 ADMINISTRATIVE CHARGES	147,373.40 10,306.00	142,129.31 10,245.00	150,000.00 10,649.00	150,000.00 10,649.00	137,730.39 5,324.50	150,000.00 9,955.00	150,000.00 9,955.00	150,000.00 9,955.00	150,000.00 9,955.00
Total Group 4 CONTRACTUAL EXPENSE	157,679.40	152,374.31	160,649.00	160,649.00	143,054.89	159,955.00	159,955.00	159,955.00	159,955.00
Total Dept 5142 SNOW REMOVAL	157,679.40	152,374.31	160,649.00	160,649.00	143,054.89	159,955.00	159,955.00	159,955.00	159,955.00
Total Type E Expense	157,679.40	152,374.31	160,649.00	160,649.00	143,054.89	159,955.00	159,955.00	159,955.00	159,955.00
Total Fund SW15 T.O.I. WATER SUPPLY	(13,165.96)	12,949.61	0.00	0.00	2,503.27	0.00	0.00	0.00	0.00

Report Date: 10/14/2015

Account Table:

TOWN OF ISLIP Budget Preparation Publication

BUD4050 1.0 Page 314 of 314 Prepared By: JLUDWIG

Alt. Sort Table:

Account Description	2013 Actual	2014 Actual	Original 2015 Budget		Actual	2016 DEPT REQ Stage	2016 COMP MTGS Stage	2016 TENT BUD Stage	2016 PREL BUD Stage
Fund SW16 C.I./TECH WATER DISTRICT									
Type R Re Group	venue								
SW16.0000.01001.06 REAL ESTATE TAXES.REAL ESTA TAXES	TE 1,000.00	0.00	0.00	0.00	0.00	0.00	0.00	0.00	0.00
SW16.0000.02401.09 INTEREST EARNINGS.GENERAL	101.69	0.00	0.00	0.00	0.00	0.00	0.00	0.00	0.00
Total Group									
	(1,101.69)	0.00	0.00	0.00	0.00	0.00	0.00	0.00	0.00
Total Dept 0000									
•	(1,101.69)	0.00	0.00	0.00	0.00	0.00	0.00	0.00	0.00
Total Type R Revenue									
	(1,101.69)	0.00	0.00	0.00	0.00	0.00	0.00	0.00	0.00
Total Fund SW16 C.I./TECH WATER DISTRICT									
	(1,101.69)	0.00	0.00	0.00	0.00	0.00	0.00	0.00	0.00
Grand Total	(3,806,299.27)	2,593,800.25	0.00	1,029,005.63	(35,455,425.47)	3,213,039.00	0.00	0.00	0.00